

# CCCApply Standard & Noncredit Application Data Dictionary

V.2019.3

September 2019

## **Contents**

Contents	2
Overview	10
Noncredit Application	10
Which students should use the Noncredit Application?	
Differences Between the CCCApply Standard Application and the Noncredit Application	10
Data Formats	
Format of Data Element Tables	
Data Downloading	
Downloading and Reporting Data	
Changes to Data Elements	
Accessibility	13
Overview of Remediated Issues	13
Automatic Field Population	14
OpenCCC Account Data Population	
Previous Application Field Auto-population	15
System Values	17
Supplemental Questions Table	17
Survey Table	17
Application ID	17
California Community College ID	17
Download Status	18
College ID	19
College Name	20
College Address: Street	20
College Address: City	21
College Address: Zip Code	21
College Website URL	22
College Phone Number	22
College Email	23
College District	23
College Redirect URL	24
College District ID	24
Cryptokeyid	25
District Name	26
District Address: Street	26

Preferred Last Name	Contents   4
Social Security Number	
Social Security Number/Taxpayer Identification Number	
Social Security Number/Taxpayer Identification Number	
Social Security Number: None	
,	
Social Security Number: Other Exception	
Date of Birth  Mailing Address: Street	
Mailing Address: City	
Mailing Address: City	
Mailing Address: State	
Mailing Address: Postal Code	
Mailing Address: Postal Code	
Mailing Address: Country  Mailing Address: Same as Permanent	
Mailing Address outside U.S.	
No Mailing Address - Homeless	
No Permanent Address Homeless	
Permanent Address: Street1 and Street2	
Permanent Address: City	
Permanent Address: State	
Permanent Address: Non-U.S. State/Province	
Permanent Address: ZIP Code or Postal Code	
Permanent Address: Country	
Main Phone Number	
Main Phone: Extension	
Main Phone: Text Permission	
Second Phone Number	
Second Phone: Extension	
Second Phone: Text Permission	
Main Phone: International	
Second Phone: International	
Email Address	
Demographic Information	
Gender	
Transgender	
Sexual Orientation	
Dependent of Parent/Guardian	
Parent/Guardian Name: First	104

	Contents   6
Number of Colleges Attended	
College Expelled Summary	
College/University {1-4}: Country	
College/University {1-4}: State	
College/University {1-4}: Name	
College/University {1-4}: City	
College/University {1-4}: CDS Code	
College/University {1-4}: CEEB Code	
College/University {1-4}: Date From	
College/University {1-4}: Date To	
College/University {1-4}: College Expelled Status	
College/University {1-4}: Degree Type	
College/University {1-4}: Degree Date	
College/University {1-4}: College Not Listed	172
Citizenship/Military	174
Citizenship Status	174
Alien Registration Number	175
Visa Type	176
No Documents	177
Visa/Alien Registration Issue Date	178
Visa/Alien Registration Expiration Date	179
Visa/Alien Registration: No Expiration Date	180
Military Status	181
Military Discharge Date	183
Military Discharge Type	185
State of Legal Residence (Military)	186
Military Home State	187
Military Home Country	188
Military: Stationed in California	190
Military: Stationed in California for Educational Purposes	191
Military: Stationed in California Education Start Date	192
Military: Stationed in California Education End Date	193
Residency	195
California Resident for Two Years	
Date Current Stay in California Began	
Not Yet Arrived in California	
State College Employee	
Public School Employee	
r wone ochoor employee	133

	Contents   7
Seasonal Agricultural Worker	
Homeless Youth	
Foster Youth in California	
Foster Youth Status	
Foster Youth Priority	
Foster Youth MIS	
Declared Residency Outside California for Taxes	
Declared Residency Outside California for Taxes Year	
Registered to Vote Outside California	
Registered to Vote Outside California: Year	
Residence for College Outside California	
Residence for College Outside California: Year	
Lawsuit Outside California	
Lawsuit Outside California: Year	
Residency Status	
Residency Status Change	
Previous Residency Date	
Residency Integrity Flags	
Ineligible for Admission Flag	
Eligible for AB540 Waiver	
Financial Aid Referral Flag	224
Needs & Interests	226
Summary Table of Needs & Interests Values	226
Comfortable With English	227
Financial Aid Information	228
Receiving TANF, SSI, General Assistance	228
Athletic Interest: Intercollegiate	229
Athletic Interest: Intramural	230
Athletic Interest: No	231
Academic Counseling/Advising	232
Basic Skills	233
CalWorks	233
Career Planning	234
Child Care	235
Counseling - Personal	236
Disabled Student Programs and Services (DSPS)	236
Extended Opportunity Programs and Services (EOPS)	237
English as a Second Language (FSL)	228

	Contents   <b>8</b>
Health Services	
Housing Information	239
Employment Assistance	240
Online Classes	241
Re-Entry Program (After 5 Years Out)	241
Scholarship Information	242
Student Government	243
Testing, Assessment, Orientation	243
Transfer Information	244
Tutoring Services	245
Veterans Services	246
Consent	247
Submission	250
IP Address	250
Language Flag	251
Supplemental Questions Page Code (Note Used)	251
E-Signature Confirmation	252
Financial Aid Acknowledgement	253
Application Confirmation Number	254
Submission Timestamp	255
Fraud Score	256
Fraud Status	256
Noncredit Status	257
Appendix A: Submission Calculation Logic & Residency Algorithm	258
Overview of Submission Calculations	258
Residency Algorithm (Preliminary Residency Calculation)	258
Areas of Residency Qualification	
Outlines of Residency Area Criteria	
Table A: Outline of Area A (Citizenship)	
Table B. Outline of Area B (Stay and Intent)	
Table C. Outline of Area C (Military Exemption)	
Table D. Outline of Area D (Other Exemptions)	
Table E. Residency Integrity Flags  Residency Algorithm Flow Charts	
Residency Status Calculation	271
Preliminary Residency Status Determination	271
Residency Status Change Information	271
Table F: Visa Types	273
Appendix B: Financial Aid Algorithm	280

	Contents   <b>9</b>
AB540 Notification to Students	280
Financial Aid Referral Flag: Identifying Students for Financial Assistance	280
Appendix C: AB540 Waiver Algorithm	281
Non-Immigrant Visa Types (Table No Longer Used)	281
Appendix D: Ineligibility Flag and Highest Education Level	283
Ineligibility Flag	283
Highest Education Level	283
Appendix E: Table of Downloadable Fields	284
2019 Change Log	307

#### Overview

This data dictionary describes the data elements for the CCCApply Standard application and the Noncredit application workflow within the Standard Application. Data elements are defined in the order in which they appear to the applicant, with hidden data elements presented where logically appropriate. Data element specifications include:

- Data names and descriptions
- Last revision date for data elements
- MIS data correlation Data types, formats, and lengths
- Data characteristics (downloadable, system-generated, hidden, etc.)
- Input rules, validation checks, and error messages
- Usage, constraints, and notes
- Online prompts and data entry methods
- Online help
- Valid values and labels
- Spanish text where provided by CCCApply-en-Español (Spanish Application)
- Data elements that can be included in application downloads are summarized in Appendix F.

#### **Noncredit Application**

The information in this Data Dictionary applies to both the CCCApply Standard and Noncredit applications. The Noncredit application is an optionally-implemented, separate workflow within the CCCApply Standard application that allows students planning to enroll *exclusively* in noncredit coursework to apply to your college without having to answer residency-related questions. Where applicable, information that applies to the Noncredit Application is documented in each data field in this Data Dictionary.

The Noncredit Application was developed in response to Assembly Bill 3101 (AB3101). This bill allows students who enroll exclusively for the following reasons to be exempt from community college residency classification requirements:

- Career development;
- College preparation courses; and
- Other courses for which no credit is given.

#### Which students should use the Noncredit Application?

Students who are enrolling in *only* noncredit courses should use the new Noncredit Application. If a student is enrolling in *any* forcredit courses, then they should use the CCCApply Standard Application. If a student submits a Noncredit Application to a college for a specific term and ends up enrolling in one or more credit courses for that same term, they can submit a CCCApply Standard Application for the same term. The responses on the student's submitted Noncredit application auto-populate the CCCApply Standard Application and, once submitted, they will then be processed for a residency status.

Note: Students still cannot submit two CCCApply Standard applications for the same term and same college.

#### Differences Between the CCCApply Standard Application and the Noncredit Application

The Noncredit Application displays fewer fields than the CCCApply Standard Application (specifically, no residency questions are asked) and has less field validation. Every CCCApply Standard Application field that is hidden on the Noncredit Application now allows null, and null or blank will appear for these hidden fields on Noncredit Application downloads.

The table below shows major differences between the Noncredit CCCApply Application and the CCCApply Standard application.

CCCApply Noncredit Application	CCCApply Standard Application
Student who is enrolling in <i>only</i> noncredit courses accesses the application from the Noncredit Application-specific URL, branded for the college (the URL is based on the CCCApply Standard Application URL and includes a flag at the end)  -Must create/have an OpenCCC Account	Student accesses the application from the current CCCApply URL, branded for the college -Must create/have an OpenCCC Account
Note: If the student is enrolling in <i>any</i> for-credit courses they should use the CCCApply Standard Application.	
Displays the following application tabs (differences from CCCApply Standard display in <b>bold</b> ):	Continues to display the following application tabs (differences from Noncredit application display in <b>bold</b> ):
<ul> <li>Enrollment Information (Majors/Programs of Study are specific to the Noncredit application)</li> <li>Account Information</li> <li>Education (Self-reported High School Transcript Information questions do not display)</li> <li>Needs &amp; Interests (only the Programs &amp; Services check boxes appear, and are optional)</li> <li>Demographic Information</li> <li>Supplemental Questions (if your college configured supplemental questions specifically for the Noncredit application)</li> <li>Submission</li> </ul>	<ul> <li>Enrollment Information</li> <li>Account Information</li> <li>Education</li> <li>Citizenship/Military</li> <li>Residency</li> <li>Needs &amp; Interests</li> <li>Demographic Information</li> <li>Supplemental Questions (if your college configured supplemental questions specifically for the Noncredit application)</li> <li>Submission</li> </ul>
No residency questions or logic	Includes residency questions and logic
Includes mandated questions (federal, state, MIS)	Includes all mandated questions (federal, state, MIS)
Does NOT calculate algorithms (AB 540, Financial Aid, Ineligibility)	Includes all existing algorithms (AB 540, Financial Aid, Ineligibility)
The application confirmation number displays on the <i>My Applications</i> page preceded by the letters "NC" (for Noncredit); i.e. NC-788082	The application confirmation number displays on the <i>My Applications</i> page as a number, i.e. 788082
CCC Administrator:	CCC Administrator
<ul> <li>Majors/Programs of Study must be configured separately for the Noncredit application. See the CCCApply Administrator 2.0 User Guide.</li> <li>The Terms, Rules, and Messages you configured for the CCCApply application are applied to the Noncredit Application – No Change</li> </ul>	No changes in configuration are needed for the CCCApply Standard application.
CCC Report Center:	CCC Report Center:
Noncredit applications are searchable in the CCC Report Center. College staff can look up a full "Noncredit Application" using the standard "Application Lookup." See the <a href="#">CCC Report Center User Guide</a> .	All CCCApply Standard applications continue to be searchable/reportable in the CCC Report Center along with Noncredit applications.
Download Client:	Download Client:
These two new fields have been added for the Noncredit Application:  • non_credit: Noncredit status  • int_fg_81: Integrity Flag 81; triggers if the Noncredit URL = "true" and residency calculation is skipped	To include the two new Noncredit application fields in your download file, add them to your current Format Definition XML file. See the CCCApply Download Client User Guide.

These existing fields have been updated to hold a new value:	
<ul> <li>res_status: Residency Status, has new value of "N" =         Residency Exempt</li> <li>Residency Area fields: new value of "9" added to Area         A, B, C, D</li> </ul>	
<b>Note:</b> The application downloads file for Noncredit applications will show blank or null values for the CCCApply Standard application questions/fields that are hidden on the Noncredit application. To download the two new Noncredit fields, add them to your current Format Definition XML file. See the <a href="https://cccapply.obwnload.client.user.guide">CCCApply Download.client.user.guide</a> .	
Colleges using SuperGlue:	Colleges using SuperGlue:
The non_credit and int_fg_81 fields will be added to the college adaptor and will be available for download to the staging table in your SIS.	The non_credit and int_fg_81 fields will be added to the college adaptor and will be available for download to the staging table in your SIS.

#### **Data Formats**

Each data value is stored in the database in the format described in this data specification. The stored value format is the default for downloading, but an alternate format for download can be specified by the user through the Download Client format file. See the CCCApply Download Client guide for details.

#### **Format of Data Element Tables**

Information about each data element is presented in a table with the following layout and contents:

Data Element Descriptor: Data Element	The CCCApply database table and data element, in format 'table: element'.
Description:	A description of what the data element represents.
Format, Length:	The format (data type) and length of the data element.
Values:	Possible values that the data element can have. When presented in the format 'X = Description', X is the stored (and downloadable) value, and the description is the meaning of the value. For menus, reports, and displays, the description (perhaps edited) is used.
Allows Null:	Whether the data element can be null in a submitted application.
Default:	The data element's default value, if any; most CCCApply values do not have a default. Usage: Information about how the data element is used.
Usage:	
Notes:	Additional information, comments, and/or question about the data element.
Xap Field:	The name of the equivalent data element in the Xap CCCApply system (if available).
Revision Log:	Information about changes made to this table.

Application data will be available to colleges for downloading. For the benefit of former *Xap CCCApply* users, the formats of downloadable data should correspond to the formats in the Xap system where possible. Where data correlates to CCCCO MIS data elements, reported by colleges to the Chancellor's Office in a pre-defined format, the downloadable data must be in the MIS format.

#### In Progress Data

The in-progress applications for both the CCCApply Standard and Noncredit applications are stored in a normalized database. The tables in this document represent the data as it is stored in this database. When an application is submitted, the data is copied to another database into two tables that are used for downloads and reporting.

#### **Downloading and Reporting Data**

The download and reporting tables are the submitted\_application and submitted\_question\_response tables. The submitted\_application table consists of all of the application data in a single flat row. The submitted\_question\_response table represents a flat version of the answers to the supplemental questions. The content of both of these tables is available for downloading and reporting and is documented in the CCCApply Online User Guide, a link to which can be found on the CCCApply Project site: http://www.cccapplyproject.org/documents.

#### **Changes to Data Elements**

The data elements in this Data Dictionary are subject to change during the implementation of annual updates and at other times. Fields may be added or deprecated. Also, field values may be added, modified, or deprecated. All changes are documented in the Change Log.

## **Accessibility**

The OpenCCC account creation and CCCApply college application platforms underwent web accessibility evaluations in 2015 and now include greater support for potential students with disabilities registering and applying to colleges. The initial focus and remediation efforts addressed specific accessibility issues and resulted in improved keyboard and various assistive technology interactions.



Note: Assistive technologies include screen-readers, speech input, screen-magnification, etc.)

Accessibility evaluations and development will continue for both platforms with a goal of meeting the Web Content Accessibility Guidelines 2.0, Level AA (WCAG 2.0, AA).

#### **Overview of Remediated Issues**

- Images: Informational/context images now include descriptive text to improve user experience. Visual-design images have been modified so they do not speak incorrect information when encountered by screen-reader applications.
- Form/Field Labels: All form fields were modified as needed and associated with their corresponding on-screen text question. When using assistive technology and focus is set to a form field, the appropriate text question will be communicated back to the applicant.

• English Hover Help Text: Hover help text was not supported reliably by assistive technologies and removed from form fields in which it is no longer relevant (specifically, Yes/No radio buttons, check boxes, and drop down menus). Hover Help was retained for text input fields and is usable from the keyboard as well as read by assistive technologies in addition to the on-screen text labels.



**Note:** Spanish hover help remains in place to meet language translation needs.

- Error and Explanatory Dialog Windows: Pop-up windows that require user interaction have been modified to support assistive technologies and, when closed, return the individual back to the original location on the web page. If the dialog/pop-up window is due to an input error, focus is returned to the form field that is not correct to assist keyboard, screen-reader, or screen-magnification solution users.
- Color Contrast: Color contrast was modified to meet the WCAG 2.0, AA criteria contrast requirements. Changes do not affect the color palettes for a college's logo or branding, but do affect buttons, hyperlinks, and other application process elements. Color contrast will be reviewed continually as the design and appearance of the OpenCCC and CCCApply platforms evolve.
- Accessibility Web Page: The OpenCCC Account Creation and CCCApply Application both a web page link providing
  accessibility information in the page footer. The OpenCCC accessibility page is public facing whereas the CCCApply
  accessibility page requires authentication prior to viewing. The accessibility web page includes information specific to
  website accessibility, including common keyboard commands for web browsers and contact information for reporting an
  accessibility issue. Contact information on the web page includes accessibility reporting options: e-mail address, phone,
  TTY, and physical campus address.

#### **Automatic Field Population**

There are two ways fields auto-populate in the CCCApply Standard and/or Noncredit application:

- OpenCCC Account data that auto-populates every CCCApply Standard and/or Noncredit application applicants create
- Conditional field population of second and subsequent applications (the applicant opts-in to copy previous application data)

#### **OpenCCC Account Data Population**

The following fields always auto-populate in the applicant's CCCApply Standard and/or Noncredit applications based on the data entered in their OpenCCC Account.

- CCCID
- Last Name
- First Name
- Middle Name
- Previous First Name
- Previous Middle Name
- Previous Last Name
- Preferred First Name
- Preferred Middle Name
- Preferred Last Name
- SSN
- · SSN Last 4 digits
- SSN Type
- No SSN
- SSN Exception
- Email Address
- Date of Birth
- Mainphone, extension and authorization for text

- · Second phone, extension and authorization for text
- Street address 1 and 2
- City
- State
- · Postal code
- Non US Province/State
- Non US Postal Code
- Country



**Note:** The *Current Mailing Address* fields can be populated from the user's OpenCCC Account *Permanent Address* fields by selecting the check box that indicates the addresses are the same.

**US Address verification** US addresses are validated using the **CASS** (U.S. Postal Service) address validation system. This includes the addresses entered in the OpenCCC Account Creation process.

#### **Previous Application Field Auto-population**

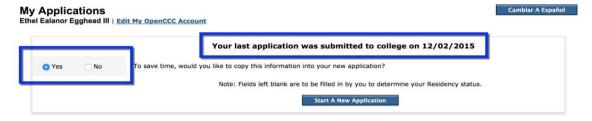
When applicants have previously completed/submitted a CCCApply Standard and/or Noncredit application, each time they begin a new application they can choose to copy the previous application's information into the current one.



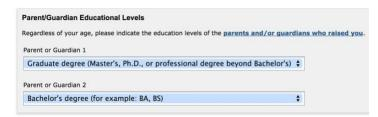
Note: Previous application data cannot be used for auto-population in the following cases:

- the last most recent application is over two years old from the current date
- the last and only application was left in-progress and was never submitted

Each new, subsequent application prompts the applicant to opt in or opt out of field auto population *My Applications* page. The last college applied to and the date of application also display.



The Yes radio button is selected by default, but the applicant can select the No radio button to opt out of auto-field population.



By selecting the *Yes* radio button on the *My Applications* page the applicant opts-in to auto-field population and will see the following functionality:

- After the applicant selects either Yes or No and begins an application, they cannot go back and change that selection
- The applicant can choose to change/edit any of the auto-populated fields if they selected Yes for auto population
- Auto-populated fields in the new application display the most recent, previous application responses, and appear with blue highlighting
- The following types of fields are not auto-populated when the applicant opts in to auto population:

- · Supplemental questions
- AB620 data
- When the applicant either tabs past the auto-populated field or edits or clicks the **Save** or **Continue** button, the auto-populated values are treated as "verified" by the system and the blue highlighting no longer displays.



**Note:** If the applicant tabs past a field, then navigates back to a different tab in the application without clicking **Save** first, when they return to that tab the blue highlighting will display again for the auto populated field that was tabbed past. When you save the application and resume it later, auto-populated questions you have not verified yet continue to display the blue highlighting.

The following list of fields by tab in the Standard application indicate which fields do/do not auto-populate in the applicant's CCCApply Standard application when they opt-in (choose *Yes*) to field auto population.

Tab	Fields that do/don't auto-populate
Enrollment Information tab	No fields on this page auto-populate values
Account/Mailing Tab	All the Current Mailing Address fields on this page auto-populate values
Education tab	These fields do not auto-populate (all other fields do):  College Enrollment Status High School Education field group
Citizenship/Military tab	These fields do not auto-populate:      Citizenship Status     U.S. Military/Dependent of Military field group
Residency tab	No fields on this page auto-populate values
Needs & Interests tab	All fields on this tab auto-populate values
Demographic Information tab	These fields don't auto-populate (all other fields do):  Sexual Orientation field Transgender field
Submission tab	No fields on this page auto-populate values

The tables in this section represent system values that are not populated based on any field entry in the CCCApply standard application but are configured to auto populate the database for each application for your college.

#### **System Variables**

System variables are fields generated by the system.

#### **Supplemental Questions Table**

The Supplemental Questions page allows an individual college to add its own custom questions to the application. A college may choose whether or not to employ a Supplemental Questions page.

#### **Survey Table**

The Survey table contains the information entered in the Application Survey form, which is presented to students after they submit an application.

## **Application ID**

Data Element:	app_id
Description:	The unique identifier for a single application to college.
Format, Length:	bigint
Values:	Unique number assigned by the system for every application.
Allows Null:	No
Default:	None
Usage:	Used to uniquely identify a single application.
Notes:	
Xap Field:	

## **California Community College ID**

	Toystem values
Data Element:	ccc_id
Description:	The unique identifier for a single user's account. This identifier is assigned during account creation in OpenCCC. This field is passed as part of a submitted application to each college and is stored in the college Student Information System (SIS). This field can be used for student authentication when a student signs in at a college. It can be passed as an attribute to student Statewide services so the service can verify the student has an OpenCCC account and perform automatic sign in. This field will also be passed as an MIS field.  The user's unique CCCID for Federated Identity.
Format, Length:	Character varying(8)
Values:	The format of the ccc_id is:  Positions 1 - 3: AAA thru ZZZ (Sequentially assigned beginning with AAA)  Positions 4 - 7: 0001 thru 9999 (Sequentially assigned beginning with 0001 for each value in positions 1-3)  Position 8: For future expansion if all values become exhausted.  Note: In positions 1-3, "I" and "O" are not used to avoid confusion with "0" and "1".
Allows Null:	No. This is a system assigned field and is not entered by the user.
Default:	System assigned.
Usage:	Used to uniquely identify an OpenCCC user account. This account can be used to apply to any participating college in the new CCCApply. It is also used for any additional student statewide services which use the ccc_id for authentication.  Stored for use in Federated ID.  Other possible uses TBD.
Notes/Constraints:	System-generated unique identifier.  System will support expansion of CCCID to 8 characters (XXXXNNNN).  Populates the CCCApply Standard and International applications and the BOG Fee Waiver applications from the applicant's OpenCCC Account.
Prompt Text:	None  After account creation, the CCCID displays next to the logged-in user's name for the OpenCCC Account, CCCApply Standard application, CCCApply International application, and BOG Fee Waiver application.
Xap Field:	N/A
Revision Log:	~~

## **Download Status**

Data Element:	status
Description:	The download status of an application.
Format, Length:	Character (1)
Values:	I = Initial (when application is initially inserted into submitted_application table),
	D=Downloaded (application has been downloaded to the college)
Allows Null:	No
Default:	None
Usage:	This field is relevant only to the submitted_application table.
Notes:	
Xap Field:	
Revision Log:	~~

# **College ID**

Data Element: college\_id The system's identifier for a particular California Community College. Description: Format, Length: bpchar, 3 Values: 3-digit code Allows Null: No Default: None Usage: Identifies a particular college based on the system's table of college ID codes. System field: Required and non-configurable. College table. Notes: Xap Field: Revision Log:

Data Element:	college_name
Description:	Name of college student is applying to.
Format, Length:	varchar, 50
Values:	Text string
Allows Null:	No
Default:	None
Usage:	Displayed in many places in the online application process.
Notes:	College table. Required and customizable.
Xap Field:	
Revision Log:	~~

# **College Address: Street**

Data Element:	streetaddress1, streetaddress2
Description:	Street address for the college, in two lines.
Format, Length:	Each: varchar, 50
Values:	Text strings
Allows Null:	streetaddress1 – No - streetaddress2 - Yes
Default:	None
Usage:	Displayed on Application Confirmation page.
	This field can be customized in the Administrator to appear in the CCCApply application.
	Values are configured on the College tab in the Administrator and stored in the College table. Required.
Notes:	College table.

Xap Field:	
Revision Log:	~~

# **College Address: City**

Data Element:	city
Description:	City portion of college's address
Format, Length:	varchar, 50
Values:	Text string
Allows Null:	No
Default:	None
Usage:	Displayed on Application Confirmation page. Required and customizable.
Notes:	State is always 'CA' when address is displayed. College table.
Xap Field:	
Revision Log:	~~

# **College Address: Zip Code**

Data Element:	postalcode
Description:	ZIP Code portion of college's address
Format, Length:	varchar, 10
Values:	Text string, 5 or 10 characters
Allows Null:	No
Default:	None
Usage:	Displayed on Application Confirmation page. Required and customizable.
Notes:	College table.
Xap Field:	

Revision Log: ~~
------------------

# **College Website URL**

Data Element:	url
Description:	URL for college's website
Format, Length:	varchar, 50
Values:	Text string
Allows Null:	No
Default:	None
Usage:	Displayed on Application Confirmation page; used in hyperlinks to college website
Notes:	Current schema shows 'null' allowed, but this should be a required data element; there should be no colleges without URLs.
	This field can be customized in the Administrator to appear in the CCCApply application.
	Values are configured on the College tab in the Administrator and stored in the College table. Required.
Xap Field:	
Revision Log:	~~

# **College Phone Number**

Data Element:	phone_adm
Description:	Phone number for college's Admission Office
Format, Length:	varchar, 14
Values:	Text string
Allows Null:	No
Default:	None

Usage:	Displayed on Application Confirmation page.
	This field can be customized in the Administrator to appear in the CCCApply application.
	Values are configured on the College tab in the Administrator and stored in the College table.  Not required.
Notes:	College table.
Xap Field:	
Revision Log:	~~

# **College Email**

Data Element:	email_adm
Description:	Email address for college's Admission office
Format, Length:	varchar, 50
Values:	Text string
Allows Null:	No
Default:	None
Usage:	Displayed on Application Confirmation page
Notes:	College table.
	This field can be customized in the Administrator to appear in the CCCApply application.
	Values are configured on the College tab in the Administrator and stored in the College table.  Not required.
Xap Field:	
Revision Log:	~~

# **College District**

Data Element:	district_id
Description:	An id code linking the college to a District table
Format, Length:	bpchar, 3

Values:	3-digit code
Allows Null:	Yes
Default:	None
Usage:	Links college to information about the district it is in.
Notes:	Current schema shows 'null' not allowed. College table.
Xap Field:	
Revision Log:	~~

# **College Redirect URL**

Data Element:	redirect_url
Description:	The URL the college wants the student's browser to open a new tab for and navigate to upon application submission (Sign Out & Finish button).
	Note: This field is not fully supported and is only available upon special request/permission basis by contacting CCCApply Product Manager (pdonohue@ccctechcenter.org)
Format, Length:	Varchar
Values:	Valid web site URL.
Allows Null:	Yes
Default:	Null
Usage:	Sends student's web browser focus to a college-specific URL upon application submission to encourage a more seamless experience.
Notes:	College table.
Xap Field:	
Revision Log:	~~

# **College District ID**

Data Element:	district_id
Description:	The system's identifier for a particular CCC District.
Format, Length:	bpchar, 3
Values:	3-digit code
Allows Null:	No
Default:	None
Usage:	Identifies a particular CCC District based on the system's table of district ID codes. System field: required and non-configurable.
Notes:	District table.
Xap Field:	
Revision Log:	~~

# Cryptokeyid

Data Name:	cryptokeyid
Description:	RESERVED
Last Revision:	
Format, Length:	integer
Error Checking:	
Storage/Usage:	
Notes/Constraints:	
Prompt Text:	
Hover Help:	
Pop-Up Help:	

/alues - Labels:	
------------------	--

#### **District Name**

Data Element:	district_name
Description:	Name of district
Format, Length:	varchar, 50
Values:	Text string
Allows Null:	No
Default:	None
Usage:	Used to identify the college district by the Help Desk for student support and account recovery. Required and customizable.
Notes:	District table.
Xap Field:	
Revision Log:	~~

## **District Address: Street**

Data Element:	streetaddress1, streetaddress2
Description:	Street address for the district, in two lines.
Format, Length:	Each: varchar, 50
Values:	Text strings
Allows Null:	streetaddress1 – No, streetaddress2 - Yes
Default:	None

Usage:	This field can be customized in the Administrator to appear in the CCCApply application.
	Values are configured on the District tab in the Administrator and stored in the District table.
	Required and customizable.
Notes:	District table.
Xap Field:	
Revision Log:	~~

# **District Address: City**

Data Element:	city
Description:	City portion of district's address
Format, Length:	varchar, 50
Values:	Text string
Allows Null:	No
Default:	None
Usage:	Currently no use is defined. Required and customizable.
Notes:	State is always 'CA'. District table.
Xap Field:	
Revision Log:	~~

# **District Address: Zip Code**

Data Element:	postalcode
Description:	ZIP Code portion of district's address
Format, Length:	varchar, 10
Values:	Text string, 5 or 10 characters
Allows Null:	No
Default:	None
Usage:	Required and customizable.

Notes:	District table.
Xap Field:	
Revision Log:	~~

## **District Website URL**

Data Element:	url
Description:	URL for district's website
Format, Length:	varchar, 50
Values:	Text string
Allows Null:	Yes
Default:	None
Usage:	This field can be customized in the Administrator to appear in the CCCApply application.  Values are configured on the District tab in the Administrator and stored in the District table.  Required and customizable.
Notes:	District table.
Xap Field:	
Revision Log:	~~

## **District Phone Number**

Data Element:	phone_adm
Description:	Phone number for district
Format, Length:	varchar, 14

Values:	Text string
Allows Null:	No
Default:	None
Heago	This field can be sustamized in the Administrator to appear in the CCCApply application
Usage:	This field can be customized in the Administrator to appear in the CCCApply application.
	Values are configured on the District tab in the Administrator and stored in the District table.
	Required and customizable.
Notes:	District table.
Xap Field:	
Revision Log:	~~

# **Campaign Fields**

Data Element:	campaign1, campaign2, campaign3
Description:	The campaign name that the college designated in the URL link to the CCCApply Standard application to indicate the source of the student's application. Up to three campaigns may be stored in the database.
Format, Length:	varchar, 255
Values:	Text string; supported characters: a-z, A-Z, 0-9, -, $\_$ , ., $\sim$ and $\%$
Allows Null:	No
Default:	None
Usage:	Provides a name that colleges can download and report on as a measure of a campaign's success.
Notes:	Application table.  In order to implement the campaign feature, when you create your URL for students to link to the CCCApply application you must add the extra parameter of &user1=x (where x = the name of your campaign) on to the end of the URL link. You can do this for up to three parameters, using &user1=x&user2=y and &user3=z (where x, y and z = the names of other unique campaigns). For example, the format for implementing a URL for three campaigns would look like this: <a href="http://www.google.com">http://www.google.com</a>

	https://www.opencccapply.net/cccapply-welcome? cccMisCode=231&user1=x&user2=y&user3=z
	An example of the practical implementation of this format is:
	https://www.opencccapply.net/cccapply-welcome?
	cccMisCode=231&user1=collegeIntroPage&user2=advertOnGoogle&user3=advertOnGoodMor ningAmeric
Xap Field:	
Revision Log:	~~

# **Survey: Experience**

Data Element:	experience
Description:	Applicant's response to rating their experience in applying to the college, responding to the question: "How would you rate your experience applying to this college using the online application?"
Format, Length:	integer, 1
Values:	1 = Very Satisfied
	2 = Satisfied
	3 = Neutral
	4 = Dissatisfied
	5 = Very Dissatisfied
Allows Null:	No
Default:	None
Usage:	
Notes:	Survey table.
Xap Field:	
Revision Log:	~~

# **Survey: Recommend**

Data Element:	recommend

Description:	Applicant's response to whether or not they would recommend the application process to a friend, responding to the survey question: "Would you recommend this online application process to other students?"
Format, Length:	integer, 1
Values:	1 = yes 2 = no
Allows Null:	No
Default:	None
Usage:	
Notes:	Survey table.
Xap Field:	
Revision Log:	~~

# **Survey: Comments**

Data Element:	comments
Description:	Applicant's response to the survey field: "Please share any comments you would like to make about this online application."
Format, Length:	Text
Values:	Freeform text.
Allows Null:	No
Default:	None
Usage:	
Notes:	Survey table.

		System values	3
Xap Field:			
Revision Log:	~~		I

## **Enrollment Information**

The tables in this section show the fields that are populated from the Enrollment Information tab of the CCCApply Standard application.

## **Term ID**

Data Element:	term_id
Description:	The system's identifier for a particular term.
Format, Length:	bigint, 5
Values:	5-digit code
Allows Null:	No
Default:	None
Usage:	This is a system-generated Identifier for a particular term.
Notes:	College input via the Administrator. Term ID should not be edited or deleted once it is made available to students.
	Not recommended for download.
Revision Log:	~~
Data Element:	Application: term_id (term_id is the key for a specific term, providing the link to term code, description, start date, etc.) Term table

#### **Term Code**

Data Element:	term_code
Data Liement.	term_code
Description:	The college's code for the term
Format, Length:	varchar, 15
Values:	Text string
Allows Null:	No
Default:	None
Usage:	Typically, this will be what a college will want to download as an identifier for the term applied for.
Notes:	College input via the Administrator. Term code should not be edited or deleted once it is made available to students. Term table.
Revision Log:	~~

# **Term Description**

	,
Data Element:	term_description
Description:	This is the description of the Term that appears to the user in the "Term Applying For" menu in the CCCApply application.
Format, Length:	varchar, 100
Values:	Text string
Allows Null:	No
Default:	None
Usage:	Appears in menu for Term Applied For if term is open
Notes:	College input via the Administrator. Term table.

Question Text:	Term Applying For [menu]
Conditions:	Always
Additional Text:	None
Response Options:	Menu consisting of 'description' fields for all open terms in the college's Term Table except any terms for which this account has already submitted an application.
Pop-Up Help:	None
Field Error Check:	None
Page Error Check:	Required user response; else error message, "You must select the Term you are applying for."
Notes:	Never auto populates.

# **Term Open Date**

Data Element:	date_open
Description:	Date when a user can begin an application for this term and the date when the term appears in the "Term Applying For" menu in the CCCApply application.
Format, Length:	date, 13
Values:	Date input by (or provided by) the college
Allows Null:	No
Default:	None
Usage:	For a term to appear in the Term Applying For menu, the current date must be between 'term:
	date_open' and 'term: date_close' (inclusive).
Notes:	College input via the Terms tab in the Administrator. Term table.
Revision Log:	~~

## **Term Close Date**

Data Element:	date close
Data Liement.	uate_close
Description:	Date when the college-defined term no longer appears in the "Term Applying For" menu. The last day a user can begin or submit an application for this term.
<u> </u>	
Format, Length:	date, 13

Values:	Date input by (or provided by) the college
Allows Null:	No
Default:	None
Usage:	For a term to appear in the Term Applying For menu, the current date must be between 'term: date_open' and 'term: date_close' (inclusive).  For an application to be submitted, the current date cannot be after 'term: date_close' for the Term Applying For.
Notes:	College input via the Terms tab in the Administrator. Term table.
Revision Log:	~~

## **CAP Term ID**

Data Element:	cap_term_id
Description:	System-generated identifier for shared CCC Administrator Term ID.  NOTE: This field is NOT related to the CCCApply Term ID.
Format, Length:	bigint
Values:	
Allows Null:	
Default:	
Usage:	
Notes:	This is a system-generated identifier. Not recommended for download.

# **Major ID**

Data Element:	major_id
Description:	The system's identifier code for a particular major.
Format, Length:	bpchar, 5

Values:	5-digit code
Allows Null:	No
Default:	None
Usage:	This is a system-generated ID for a particular major.
Notes:	Major table. Not recommended for download.
Data Element:	application: major_id

# **Major Code**

	<del>-</del>
Data Element:	major_code
Description:	The college's code for the major
Format, Length:	varchar, 30
Values:	Text string
Allows Null:	No
Default:	None
Usage:	Typically, this will be what a college will want to download as an identifier for the major.
Notes:	Major table.

# **Major Description**

Data Element:	major_description
Description:	The college's description for a particular major. This is what appears to the applicant in the "Intended Major or Program of Study".
Format, Length:	varchar, 100
Values:	Text string
Allows Null:	No
Default:	None

	Emonment morniagen
Usage:	Appears in menu for Intended Major or Program of Study if major is open.
Notes:	Major table.
Revision Log:	3.31.17
Question Text:	Intended Major or Program of Study [menu]
Conditions:	The major dropdown list is disabled until the term has been selected. The major dropdown should be populated based on the term selected using the following logic. Note: If the term is changed, the major list should be refreshed based on the new term and the user is required to select their major again.
	If term.date_start >= major.date_start or If major.date_end null display the major in the major
	list, Then display the major in the major list;
	If term.date_start <= major.date_end; Else, Do not display the major in the major list
Additional Text:	
Response Options:	Menu consisting of 'description' fields for all active majors in the college's Major Table.
Pop-Up Help:	None
Field Error Check:	None
Page Error Check:	Required user response; else error message, "You must select your Intended Major or Program of Study."
Notes:	major_id is the key for a specific major, providing the link to major code, description, start date, etc.

# **Major Start Date**

Data Element:	date_start
Description:	Date when this major will be available for selection by an applicant.
Format, Length:	date, 13
Values:	Date input by (or provided by) the college
Allows Null:	No
Default:	Date when this major is added to Major Table
Usage:	For a Major to appear in the Intended Major menu, the current date must be between 'major:date_start' and 'major: date_end' (inclusive).

Notes:	Xap CCCApply does not support a Major Start Date. Major table.
Revision Log:	~~

### **Major End Date**

Data Element:	date_end
Description:	Date after which this major will not be available for selection by an applicant.
Format, Length:	date, 13
Values:	Date input by (or provided by) the college
Allows Null:	No
Default:	Some future date that is effectively not an end date: e.g., 1/1/2099
Usage:	For a Major to appear in the Intended Major menu, the current date must be between 'major:
	date_start' and 'major: date_end' (inclusive).
Notes:	Xap CCCApply does not support a Major End Date. Major table.
Revision Log:	~~

### **CAP Major ID**

Data Element:	cap_major_id
Description:	System-generated identification number.  NOTE: This is NOT related to the CCCApply Major ID.
Format, Length:	bigint
Values:	
Allows Null:	
Default:	
Usage:	

Notes:	Not recommended for download.
Revision Log:	~~

### **Major Category**

Data Element:	major_category
Description:	Optional college-defined category name used to filter the display of majors in the CCCApply Standard & International applications.
Format, Length:	character varying, 100
Values:	Custom defined by the college
Allows Null:	Yes
Default:	
Usage:	
Notes:	Using this field is optional. Major categories can be added, edited or removed by the college to filter or group their list of majors that appear in the CCCApply applications. Major categories are customized by each college.  For implementation support, please see the CCCApply Administrator 2.0 User Guide.

#### **CIP Code**

Data Element:	cip_code
Description:	Optional field that can be populated by the college in the CCCApply Administrator to identify the major's CIP code.
Format, Length:	character, 6
Values:	
Allows Null:	Yes
Default:	
Usage:	
	Currently, this field is not required. May be used to identify CIP code. Major table.
Notes:	College can populate this field in the Administrator. For implementation support, please see the CCCApply Administrator 2.0 User Guide.

#### **TOP Code**

Data Element:	top_code
Description:	TOP Code from Chancellor's office.
Format, Length:	Character(6)
Values:	From CO
Allows Null:	Yes
Default:	
Usage:	
Notes:	Currently, this field is not required. May be used to identify CCCCO TOP code. Major table. For implementation support, please see the CCCApply Administrator 2.0 User Guide.

### **Program Control Number**

Data Element:	program_control_number
Description:	Unique code for every major from Chancellor's office.
Format, Length:	Character(5)
Values:	From CO
Allows Null:	Yes
Default:	
Usage:	
Notes:	Currently, this field is not required. May be used to identify CCCCO Program Control Number. Major table. For implementation support, please see the CCCApply Administrator 2.0 User Guide.

### **Award Type**

Data Element:		award_type awardType		
Description:	Optional	Optional description referencing the Award Type of your custom major or program of study.		
Format, Length:	Characte	Character(1)		
Values:	Award typ	e values that appear in the	Award Type [menu]:	
	Char(1)	Value	Description	
	1	= AA_degree	Associate of Arts degree	
	2	= AS_degree	Associate of Science degree	
	3	= Certificate	Certificate of Study	
	4	= Other	None / Other Award Type	
	5	= AA-T_degree	Associate of Arts degree for Transfer	
	6	= AS-T_degree	Associate of Science degree for Transfer	
	Υ	= BA_degree	Baccalaureate of Arts (BA) degree	
	Z	= BS_degree	Baccalaureate of Science (BS) degree	
Allows Null:	NO			
Default:				
Usage:	AA=1; AS	AA=1 ; AS=2; AA-T=5; AS-T=6: Certificate=3; Other=4		
Notes:	_	Major table. The value being stored is a number, it's really just a single character.  NOTE: BA degrees were omitted from Admin 2.0 in error. This will be rectified in a future release.		
Revision Log:	the CCCAp	2018 – With the Admin 2.0 upgrade, this field is now required to be populated in the Majors table in the CCCApply Administrator; however, these values do not display in the application to the user. This is a bug that will be rectified in the 6.5.0 release (March 2019). 2017- SP02 has been updated to allow for reporting of Baccalaureate degrees. (SB805)		

#### **Educational Goal**

Data Element:	edu_goal
Description:	Applicant's answer to Educational Goal
Format, Length:	bpchar, 1

	Enrollment Information
Values:	${ m A}$ - Obtain an associate degree and transfer to a 4-year institution
	B - Transfer to a 4-year institution without an associate degree
	C - Obtain a 2-year associate degree without transfer
	D - Obtain a 2-year technical degree without transfer (No longer in use. MIS SS01)
	${f E}$ - Earn a career technical certificate without transfer
	${ m F}$ - Discover/Formulate career interests, plans, goals
	${ m G}$ - Prepare for a new career (acquire job skills)
	H - Advance in current job/career (update job skills)
	I - Maintain certificate or license
	J - Educational development
	K - Improve basic skills
	${f L}$ - Complete credits for high school diploma or GED
	${f M}$ - Undecided on goal
	N - To move from noncredit coursework to credit coursework
	O - 4 year college student taking courses to meet 4 year college requirements
Allows Null:	No
Allows Null.	No No
Default:	None
Usage:	MIS reporting, SB14   Student Success MIS code: SS01
Notes:	Stored and downloadable value should be the 1-character code for the Ed Goal.
Xap Field:	educationalGoals
Revision Log:	~~
Question Text:	Educational Goal [menu]
Conditions:	Always
	•
Additional Text:	

Response	A = Obtain an associate degree and transfer to a 4-year institution
Options:	B = Transfer to a 4-year institution without an associate degree
	C = Obtain a 2-year associate degree without transfer
	E = Earn a career technical certificate without transfer
	F = Discover/formulate career interests, plans, goals
	G = Prepare for a new career (acquire job skills)
	H = Advance in current job/career (update job skills)
	I = Maintain certificate or license
	J = Educational development
	K = Improve basic skills
	L = Complete credits for high school diploma or GED
	M = Undecided on goal
	N = Move from noncredit coursework to credit coursework
	O = 4 year college student taking courses to meet 4 year college requirements
Field Error Check:	None
Page Error Check:	Required user response; else error message, "You must select your Educational Goal."
Notes:	Formerly MIS SB14 (2014 New SSSP MIS: Value D no longer valid.) Application table. (Removed in 20147: D = Obtain a 2-year career technical degree without transfer (No longer in use.)
Data Element:	application: edu_goal

# **Intended Major ID**

Data Element:	major_id
Description:	Applicant's answer to Intended Major
Format, Length:	bigint, 5
Values:	5-digit code
Allows Null:	No
Default:	None
Usage:	Provides the key to any other major information needed in the online application, post application information, or application download.

Notes:	Application table.
Xap Field:	Major Code
	Major 1 – name
	Application Submitted Major
Revision Log:	~~

### **Account Data in the CCCApply Standard Application**

The tables in this section show the fields that are populated from the Account/Mailing Information tab of the CCCApply standard application.

#### Link to Account Profile (Edit Account)

Most of the data on the Account & Mailing Information page consists of Account data that is displayed for review and that can be edited by clicking 'Edit Account' (which brings up the My Account/Account Profile page). Data populates from My Account to the submitted application on submission, as indicated in the Table of Account Data Saved in Application Database. For details about these data elements, see the Account Creation and Account Profile Specifications. The only information directly provided on the Account & Mailing Information page is the applicant's mailing address.

OpenCCC Account Data Saved in the Submitted Application Database 31 highlighted 29 here in this table

Data Item	Account Data Element	Application Data Element
CCCID	ccc_id	ccc_id
Date of Birth	birthdate	birthdate
Email Address	email	email
Legal Name: First	firstname	firstname
Legal Name: Last	lastname	lastname
Legal Name: Middle	middlename	middlename
Legal Name:Suffix	suffix	suffix
No First Name	no_firstname	no_firstname
Main Telephone	mainphone	mainphone
Main Telephone Extension	mainphone_ext	mainphone_ext
Main Telephone International	mainphoneintl	mainphoneintl
Permanent Address: City	city	perm_city
Permanent Address: Country	county	perm_country
Permanent Address: Non-U.S. State/Province	nonusaprovince	perm_nonusaprovince
Permanent Address: Postal Code	postalcode	perm_postalcode
Permanent Address: State	state	perm_state
Permanent Address: Street 1	streetaddress1	perm_streetaddress1
Permanent Address: Street 2	streetaddress2	perm_streetaddress2

Account Data in the OpenCCC Application | 47

	ACC	ount Data in the OpenCCC Application   47
Preferred Name: First	preferred_firstname	preferred_firstname
Preferred Name: Last	preferred_lastname	preferred_lastname
Preferred Name: Middle	preferred_middlename	preferred_middlename
Previous Name: First	otherfirstname	otherfirstname
Previous Name: Last	otherlastname	otherlastname
Previous Name: Middle	othermiddlename	othermiddlename
Second Telephone	secondphone	secondphone
Second Telephone Extension	secondphone_ext	secondphone_ext
Second Phone International	secondphoneintl	secondphoneintl
Social Security Number: Other Exception	ssn_exception	ssn_exception
Social Security Number: None	ssn_no	ssn_no
Social Security Number/TIN	ssn	ssn
Social Security Number/TIN Type	ssn_type	ssn_type
Text Permission: Main Telephone	mainphone_auth_txt	mainphone_auth_text
Text Permission: Second Telephone	secondphone_auth_text	secondphone_auth_text
Crypto key id: Internal System Field	cryptokeyid	cryptokeyid

# **Legal Name: First**

Data Name:	firstname
Description:	Applicant's legal first name.
Last Revision:	11/16/15
Format, Length:	char, 50 (Extended character set, allowing hyphens, letters with diacritical marks or accents, etc.)
Null Allowed:	Yes

	Account Butto in the Openede Application   40
Error Checking:	Required unless "I have no legal first name" check box is selected; else error message, "You must enter your legal first name."  May not be changed at same time as date of birth (i.e., during the same 'Save'); else error message, "We found some problems with the information you submitted: You cannot change both your name and your date of birth. If you are sharing someone else's account to make this application, please create your own account. If you are using your own account and need to change both your name and your birthdate, please contact OpenCCC Support."
Storage/Usage:	Stored in database for use in auto population. Included in Account Profile.
Notes/Constraints:	Length changed to match new CCCCSO MIS field.
Prompt Text:	Legal First Name [text box]
Additional Text:	I have no legal first name [check box] When this check box is selected the Legal First Name field becomes disabled.
Hover Help:	Enter your full legal first name, as it appears on official documents such as your driver's license and educational records. If your legal name is a single name, enter that name as your legal last name and select the check boxes indicating that you have no legal first name and no legal middle name.
Pop-Up Help:	When the applicant clicks the <i>Current Full Legal Name</i> link in the CCCApply Standard, CCCApply International, and BOG Fee Waiver applications displays the following pop-up text displays:  Use your full legal name as it appears in official documents. Do not use a nickname or
	informal name.
MIS Correlation:	DED SB31 Added for Summer 2011.
Stored Values:	Text string; may be null.

# **Legal Name: Middle**

Data Name:	middlename
Description:	Applicant's legal middle name.
Last Revision:	11/16/15

	Account Data in the OpenCCC Application   49		
Format, Length:	char, 50 (Extended character set, allowing hyphens, letters with diacritical marks or accents, etc.)		
Error Checking:	Required unless "No legal middle name" is checked; else error message, "You must enter your legal middle name."		
Storage/Usage:	Stored in database for use in auto population. Included in Account Profile.		
Notes/Constraints:	Length changed to match new CCCCSO MIS first name field.		
Prompt Text:	Legal Middle Name [text box]		
Additional Text:	I have no legal middle name [check box]  When this check box is selected the Legal Middle Name field becomes disabled.		
Hover Help:	Enter your legal middle name or check the box to indicate that you have no legal middle name.		
Pop-Up Help:			
XAP Field:	Student name - middle		
Stored Values:	Text string; may be null		

# **Legal Name: Last**

Data Name:	lastname
Description:	Applicant's legal last name.
Last Revision:	2/15/11
Format:	char, 50 (Extended character set, allowing hyphens, letters with diacritical marks or accents, etc.)

	Treadure Bata in the openioe Application   55
Error Checking:	Response required; else error message, "You must enter your legal last name."  May not be changed at same time as date of birth (i.e., during the same 'Save'); else error message, "We found some problems with the information you submitted: You cannot change both your name and your date of birth. If you are sharing someone else's account to make this application, please create your own account. If you are using your own account and need to change both your name and your birthdate, please contact OpenCCC Support."
Storage/Usage:	Stored in database for use in auto population. Included in Account Profile.
Notes/Constraints:	
Prompt Text:	Legal Last Name [text box]
Hover Help:	Enter your legal last name.
Pop-Up Help:	When the applicant clicks the <i>Current Full Legal Name</i> link in the CCCApply Standard, CCCApply International, and BOG Fee Waiver applications displays the following pop-up text displays:  Use your full legal name as it appears in official documents. Do not use a nickname or informal name.
Values - Labels:	Text string
MIS Correlation:	CO MIS DED SB32, added for Summer 2011.  Length changed to match new CCCCSO MIS field.
XAP Field:	Student name - last

# **Legal Name: Suffix**

Data Name:	suffix  Note: The suffix data element does not populate the BOG Fee Waiver application.
Description:	Suffix to applicant's legal name.
Last Revision:	11/2/10
Format, Length:	char, 3 alphanumeric
Allows Null:	Yes

| Account Data in the OpenCCC Application | **51** 

	Thecount but in the openede Application   32
Error Checking:	Optional user response
Storage/Usage:	Stored in database for use in auto population. Included in Account Profile.
Notes/Constraints:	
Prompt Text:	Suffix [menu] : (Jr. Sr., I, I, III, IV)
Hover Help:	
Pop-Up Help:	
Values - Labels:	null JR SR II III
XAP Field:	nameSuffix
MIS Correlation:	None

# **Other/Previous First Name**

Data Name:	otherfirstname		
Description:	Applicant's previous/other first name.		
Last Revision:	2/15/11		
Format, Length:	char, 50 (Extended character set, allowing hyphens, letters with diacritical marks or accents, etc.)		

	Account Data in the OpenCCC Application   52	
Error Checking:	If user:	
	selects Yes radio button in response to "Do you have a previous name (such as a maiden name)?", AND	
	does not enter any values in either any of the Previous First Name, Previous Middle Name, or Previous Last Name fields, OR	
	does enter a Previous Middle Name and Previous Last Name value but does not select the "I didn't have a first name" check box",	
	Client side validation displays the following error message: "You must enter your Previous First Name (or check the box indicating that you had no first name)."	
Storage/Usage:	Stored in database for use in auto population.	
	Included in Account Profile.	
Notes/Constraints:	Length changed to match new CCCCSO MIS first name field.	
	Populates CCCApply Standard and CCCApply International applications from the OpenCCC Account database at time of submission.	
Prompt Text:	Previous First Name [textbox]	
Additional Text:	I didn't have a first name [check box]	
Hover Help:	If you previous used a different name than your current legal name, enter your previous first name (even if it is the same as your current first name). If your previous name was a single name, enter that name as your last name and check the box indicating that you had no first name.	
Pop-Up Help:	CCCApply Standard Application: on the Account/Mailing Information tab: The "Previous or Alternate Name" link displays the following pop-up help text: "If your name has changed, or you've used an alternate name in school records, enter that name here". The user must click Close to close the pop-up help and then click the Edit Account button to be taken to the OpenCCC Account where they can edit their other/previous first name.  CCCApply International Application: on the Account/Address Information tab: The "Previous or Alternate Name" link displays the following pop-up help text: "If your name has changed, or you've used an alternate name in school records, enter that name here." The user must click Close to close the pop-up help and then click the Edit Account button to be taken to the	
Values - Labels:	OpenCCC Account where they can edit their other/previous first name.  Text string	

# Other/Previous Name: Middle

Data Name:	othermiddlename  Note: The othermiddlename field does not populate the BOG Fee Waiver application data.
Description:	Applicant's previous/other middle name.

	Account Data in the OpenCCC Application   53
Last Revision:	2/15/11
Format, Length:	char, 50 (Extended character set, allowing hyphens, letters with diacritical marks or accents, etc.)
Error Checking:	Optional value, but required value when:
	Previous First Name has a value, OR
	Previous First Name and Previous Last Name have values, UNLESS
	Applicant selects the "I didn't have a middle name" check box; else error message, "You must enter your previous middle name."
Storage/Usage:	Stored in database for use in auto population.
	Included in Account Profile.
Notes/Constraints:	Length changed to match new CCCCSO MIS first name field.
	Populates the CCCApply Standard and CCCApply International applications from the OpenCCC Account database at time of submission.
Prompt Text:	Previous Middle Name [textbox]
Additional Text:	I didn't have a middle name [check box]
Hover Help:	If you previously used a different name than your current legal name, enter your previous middle name (even if it is the same as your current middle name)
Pop-Up Help:	
Stored Values:	Text string; may be null

# Other/Previous Name: Last

Data Name:	otherlastname
Description:	Applicant's previous/other last name.
Last Revision:	2/15/11
Data Type/Format, Length:	char, 50 (Extended character set, allowing hyphens, letters with diacritical marks or accents, etc.)
Allows Null:	Yes
Default:	None

Error Checking:	Required user response if Previous First Name is entered or "no first name" box is checked; else error message, "You must enter your previous last name."	
Storage/Usage:	Stored in database for use in auto population.	
	Included in Account Profile.	
Notes/Constraints:	Length changed to match new CCCCSO MIS first name field.	
Prompt Text:	Previous Last/Family Name [textbox]	
Hover Help:	If you previous used a different name than your current legal name, enter your previous last name.	
Pop-Up Help:	CCCApply Standard Application: on the Account/Mailing Information tab: The "Previous or Alternate Name" link displays the following pop-up help text: "If your name has changed, or you've used an alternate name in school records, enter that name here". The user must click Close to close the pop-up help and then click the Edit Account button to be taken to the OpenCCC Account where they can edit their other/previous first name.	
	CCCApply International Application: on the Account/Address Information tab: The "Previous or Alternate Name" link displays the following pop-up help text: "If your name has changed, or you've used an alternate name in school records, enter that name here." The user must click Close to close the pop-up help and then click the Edit Account button to be taken to the OpenCCC Account where they can edit their other/previous first name.	
Values - Labels:	Text string	
XAP Field:	Other name - last name	

#### **Preferred First Name**

Data Name:	preferred_firstname
Description:	Applicant's preferred first name.
Last Revision:	2/19/16
Data Type/Format, Length:	char, 50 (Extended character set, allowing hyphens, letters with diacritical marks or accents, etc.)
Allows Null?	Yes

_	

Error Checking:	If user:
	selects Yes radio button in response to "Do you have a preferred name that is different than your legal and/or previous name?", AND
	does not enter any values in either any of the Preferred First Name, Preferred Middle Name, or Preferred Last Name fields, OR
	does enter a Preferred Middle Name and Preferred Last Name value but does not select the "I don't have a preferred first name that is different than my legal and/or previous first name. " check box),
	Client-side validation displays the following error message:
	"Please enter a preferred first name or check the box indicating you have no preferred first name."
Storage/Usage:	Stored in database for use in auto population.
	Included in Account Profile.
Additional Text:	The additional text displays under the Yes/No radio button question: "Do you have a preferred name that is different than your legal/previous name?"
	Note: Not all colleges may allow the use of preferred names for official academic purposes due to legal or technical restrictions.
Notes/Constraints:	Field only displays if the applicant selected the Yes radio button for the "Do you have a preferred name that is different than your legal and/or previous name?" question.  Field is disabled if the user selects the "I don't have a preferred first name that is different than my legal and/or previous first name." check box.
Prompt Text:	Preferred First Name [textbox]
Hover Help:	Enter an optional preferred first name.
Pop-Up Help:	
Values - Labels:	Text string

#### **Preferred Middle Name**

Data Name:	preferred_middlename
Description:	Applicant's preferred middle name.
Last Revision:	2/19/16

١	5	6

Format, Length:	char, 50 (Extended character set, allowing hyphens, letters with diacritical marks or accents, etc.)
	(Extended character set, anowing hypriens, letters with diacritical marks of accents, etc.)
Allows Null?	Yes
Error Checking:	If user selects Yes radio button in response to "Do you have a preferred name that is different than your legal and/or previous name?",
	AND
	does not enter any values in either any of the Preferred First Name, Preferred Middle Name, or Preferred Last Name fields, OR
	does enter a Preferred First Name and Preferred Last Name value but does not select the "I don't have a preferred middle name that is different than my legal and/or previous middle name. " check box),
	Client-side validation displays the following error message:
	"Please enter a preferred middle name or check the box indicating you have no preferred middle name."
Storage/Usage:	Stored in database for use in auto population.
	Included in Account Profile.
Notes/Constraints :	Field only displays if the applicant selected the Yes radio button for the "Do you have a preferred name that is different than your legal and/or previous name?" question.
	Field is disabled if the user selects the "I don't have a preferred middle name that is different than my legal and/or previous middle name." check box.
Prompt Text:	Preferred Middle Name [textbox]
Hover Help:	If you have a preferred middle name that is different from your legal and/or previous middle name, enter it here.
Pop-Up Help:	
Values - Labels:	Text string

#### **Preferred Last Name**

Data Name:	preferred_lastname
Description:	Applicant's preferred last name.
Last Revision:	2/19/16

	Account Data in the Openica Application   37
Data Type/Format, Length:	char, 50 (Extended character set, allowing hyphens, letters with diacritical marks or accents, etc.)
Allows Null?	Yes
Error Checking:	If user:
	selects Yes radio button in response to "Do you have a preferred name that is different than your legal and/or previous name?", AND
	does not enter any values in either any of the Preferred First Name, Preferred Middle Name, or Preferred Last Name fields, OR
	does enter a Preferred First Name and Preferred Middle Name value but does not select the "I don't have a preferred last name that is different than my legal and/or previous last name." check box),
	Client-side validation displays the following error message:
	"Please enter a preferred last name or check the box indicating you have no preferred last name."
Storage/Usage:	Stored in database for use in auto population.
	Included in Account Profile.
Notes/Constraints:	Field only displays if the applicant selected the Yes radio button for the "Do you have a preferred name that is different than your legal and/or previous name?" question.  Field is disabled if the user selects the "I don't have a preferred last name that is different than my legal and/or previous last name."
Prompt Text:	Preferred Last Name [textbox]
Hover Help:	If you have a preferred last name that is different from your legal and/or previous last name, enter it here.
Pop-Up Help:	
Values - Labels:	Text string

# **Social Security Number**

Data Element:	ssn
Description:	Encrypted Social Security Number/Taxpayer Identification Number for the applicant.
Format, Length:	text, 2147483647

	Account Data in the OpenCCC Application   58	
Values:	encrypted	
Allows Null:	Yes. If applicant selects the check box during OpenCCC Account Creation indicating they do not have a social security number or taxpayer identification number or decline to provide one, then the ssn field stores null.	
Default:	None	
Usage:	See form specification below.	
Notes:	SSN is never displayed to the applicant and cannot be viewed by anyone properly or improperly using the applicant's account.  Populated from OpenCCC Account database at time of submission.	
Xap Field:	Social Security Number	
Revision Log:	~~	
Data Name:	personal_info: ssn	
Description:	Applicant's Social Security number or Taxpayer Identification Number.	
Last Revision:	6/02/14	
Data Type/ Format:	Two fields; each 11 characters, numeric plus: format nnn-nn-nnnn Hyphens are not required in input but will be inserted in stored value.	
Error Checking:	Required user responses, unless checkbox "ssn_no" is not empty; else error message: "Your Social Security Number, or Taxpayer Identification Number, is invalid or absent. Please enter your number or check the box to confirm you do not have a Social Security Number (or Taxpayer Identification Number) or decline to provide one at this time." Hyphens are not required in input but will be inserted in stored value.  Two SSN/TIN entries must match; else error message, "Your Social Security Number or Taxpayer Identification Number entries do not match. Please try again."  Social Security Number must meet validity check (see Notes/Constraints); else error message, "Your Social Security Number is invalid for the Type you've selected. Please re-enter the number or change the number must meet validity check (see Notes/Constraints); else error message, "Your Taxpayer Identification Number is invalid for the Type you've selected. Please re-enter the number or change the number Type."	

	These are said in the opened Application [ 55
Storage/Usage:	Only one field is stored. Stored in database for use in auto population. Included in Account Creation/Account Profile.
	Not required to be unique: two or more accounts can have the same SSN/TIN. (A new account cannot be created if an existing account has the same SSN/TIN and Date of Birth, but two
	Accounts can have the same SSN/TIN and Date of Birth if data is changed after the account has been created.)
Notes/Constraints:	SSN/TIN is sensitive information, protected by federal and state law. For this field, the text, operational characteristics, and usage must be approved by the Legal Counsel of the CCC Chancellor's Office.
	The following validity checks are applied to the SSN/TIN (and SSN/TIN Type) entries:
	If SSN fields are not empty AND the "ssn_type" field indicates "Social Security number"
	THEN
	1. Area Code (first three digits) may not be 000, 666 or between 900 and 999 (inclusive).
	2. Group Number (middle two digits) may not be 00. <b>3.</b> Serial Number (final four digits) may not be 0000.
	Else error message: "Your Social Security Number is invalid for the Type you've selected.  Please re-enter the number or change the number Type."
	If SSN fields are not empty AND the "ssn_type" field indicates "Taxpayer ID Number" THEN
	1.
	Else, error message: "Your Taxpayer Identification Number is invalid for the Type you've selected. Please re-enter the number or change the number Type."
	Do not allow a value to be pasted into either SSN field. Users must type both entries.
	New random ssn assignment began on June 25, 2011. This is documented here:
	http://custhelp.ssa.gov/app/answers/detail/a_id/425/~/determining-social-security-numbers/personal_info table.

#### Prompt Text:

The Social Security Number is required to claim tax credits for higher education costs known as the American Opportunity Tax Credit in accordance with the Taxpayer Relief Act of 1997.

Federal law requires the California Community Colleges to provide specific information to the Internal Revenue Service (IRS) for the purpose of filing an information return (IRS Form 1098T "Tuition Statement") for each student in attendance, with a few exceptions.

The information required by the IRS includes the student's name, address, Social Security Number (SSN) or Taxpayer Identification Number (TIN/iTIN), and enrollment status, as well as the amount of tuition paid or billed, and scholarships received. (26 C.F.R. 1-60505-1(b) (2)(ii).)

Failure to provide a correct Social Security Number or TIN while claiming tax credits for specified education expenses may result in a penalty levied against the student by the IRS in the amount of \$100, per year, until the missing or incorrect information is provided (26 C.F.R. 160505-1(e)(4)).

In addition, California Education Code sections 68041 and 70901(b)(7) authorizes the California Community Colleges Chancellor's Office (CCCCO) to collect information you submit through the OpenCCC Online Student Account and CCCApply Online Application for Admission for the purposes of completing and submitting California College admission applications and financial aid on your behalf.

Further, information acquired by the CCCCO is subject to the limitations set forth in the Information Practices Act of 1977 (Title 1.8 (commencing with Section 1798) of Part 4 of Division 3 of the Civil Code). Compliance with these laws is identified in the *Privacy Policy* https://ci.openccc.net/uPortal/f/u9l1s4/p/CCCPrivacyPolicy.u9l1n52/max/render.uP Policy

By providing my Social Security Number or Taxpayer Identification Number below, or by indicating that I do not have a Social Security Number or decline to provide one at this time, I confirm that I have read and understand the federal laws provided above, and the state privacy laws and regulations provided in the *Privacy Policy*:

https://ci.openccc.net/uPortal/f/u9l1s4/p/CCCPrivacyPolicy.u9l1n52/max/render.uP Policy

Your Social Security Number must be accurate to ensure the integrity of your permanent record and to avoid potential penalties imposed by the IRS for providing an incorrect number.

Social Security Number (or Taxpayer Identification Number) [numeric textbox] ###-#####

Repeat Social Security Number (or Taxpayer Identification Number) [numeric textbox] ####-

#### Hover Help:

[SSN/TIN Field] Enter your Social Security Number or Taxpayer Identification Number twice to make sure you enter it correctly.

[Spanish: "Entre en su Número de Seguridad Social o Número de Identificación de Contribuyente dos veces p asegurarse de que se entro correctamente."]

[Repeat SSN/TIN Field] Enter your Social Security Number or Taxpayer Identification Number twice to make sure you enter it correctly.

[Spanish: "Entre en su Número de Seguridad Social o Número de Identificación de Contribuyente dos veces p asegurarse de que se entro correctamente."]

	· · · · · · · · · · · · · · · · · · ·
Pop-Up Help:	Exceptions: Clicking on "Exceptions" hyperlink brings up Pop-Up box with list of exceptions to the IRS federal requirements for submitting SSN/TINs.
	2) Taxpayer Identification Numbers (TIN): Clicking on "Taxpayer Identification Numbers" hyperlink brings up Pop-Up box with definitions of TIN variations that are acceptable for this requirement.
	Clicking on "Privacy Policy" hyperlink brings up full privacy policy statement in new window.
Values - Labels:	Null or numeric string with hyphens
MIS Correlation	None
Input Rules	See Notes/Constraints and Prompt Text sections in this table, above.

# **Social Security Number/Taxpayer Identification Number**

Data Name:	ssn
Description:	Applicant's Social Security number or Taxpayer Identification Number from their OpenCCC Account. No UI display and data is encrypted.
Last Revision:	7/18/14
Data Type/Format, Length:	text, 11
Online Display:	Two fields:  Social Security Number or Taxpayer Identification Number  Repeat Social Security Number or Taxpayer Identification Number
Values:	encrypted
Allows Null:	Yes; if applicant selects the check box during OpenCCC Account Creation indicating they do not have a social security number or taxpayer identification number or decline to provide one, then the ssn field stores a null value.

Error Checking:	
	Required user response, unless ssn_no check box is selected; else error message: "Your Social Security Number, or Taxpayer Identification Number, is invalid or absent. Please enter your number, or check the box to confirm you do not have a Social Security Number (or Taxpayer Identification Number) or decline to provide one at this time."
	Hyphens are not required in input, but will be inserted in stored value.
	Two SSN/TIN entries must match; else error message, "Your Social Security Number or Taxpayer Identification Number entries do not match. Please try again."
	Social Security Number must meet validity check (see Notes/Constraints); else error message, "Your Social Security Number is invalid for the Type you've selected. Please re-enter the number or change the number Type."
	Taxpayer Identification Number must meet validity check (see Notes/Constraints); else error message, "Your Taxpayer Identification Number is invalid for the Type you've selected. Please re-enter the number or change the number Type."
Storage/Usage:	Only one field is stored. Stored in database for use in auto population. Included in Account Profile.
	Not required to be unique: two or more accounts can have the same SSN/TIN. (A new account cannot be created if an existing account has the same SSN/TIN and Date of Birth, but two accounts can have the same SSN/TIN and Date of Birth if data is changed after the account has been created.)
Notes/Constraints:	SSN is never displayed to the applicant, and cannot be viewed by anyone properly or improperly using the applicant's account.
	SSN/TIN is sensitive information, protected by federal and state law. For this field, the text, operational characteristics, and usage must be approved by the Legal Counsel of the CCC Chancellor's Office.
	The following validity checks are applied to the SSN/TIN entries:
	If SSN fields are not empty AND the "ssn_type" field indicates "Social Security number" THEN
	#.Area Code (first three digits) may not be 000, 666 or between 900 and 999 (inclusive).
	#.Group Number (middle two digits) may not be 00. • #.Serial Number (final four digits) may not be 0000.
	Else error message: "Your Social Security Number is invalid for the Type you've selected.  Please re-enter the number or change the number Type."
	If SSN fields are not empty AND the "ssn_type" field indicates "Taxpayer ID Number" THEN #.Area Code (first three digits) must be between 900 and 999 (inclusive). Else, error message: "Your Taxpayer Identification Number is invalid for the Type you've selected. Please re-enter the number or change the number Type."
	Do not allow a value to be pasted into either SSN field. Users must type both entries.
	New random ssn assignment began on June 25, 2011. This is documented here:
	http://ssa-custhelp.ssa.gov/app/answers/detail/a_id/425/~/determining-socialsecurity-numbers

The Social Security Number is required to claim tax credits for higher education costs known as the American Opportunity Tax Credit in accordance with the Taxpayer Relief Act of 1997.

Federal law requires the California Community Colleges to provide specific information to the Internal Revenue Service (IRS) for the purpose of filing an information return (IRS Form 1098-T "Tuition Statement") for each student in attendance, with a few exceptions.

The information required by the IRS includes the student's name, address, Social Security Number (SSN) or Taxpayer Identification Number (TIN/iTIN), and enrollment status, as well as the amount of tuition paid or billed, and scholarships received. (26 C.F.R. 1-60505-1(b)(2)(ii).)

Failure to provide a correct Social Security Number or TIN while claiming tax credits for specified education expenses may result in a penalty levied against the student by the IRS in the amount of \$100, per year, until the missing or incorrect information is provided (26 C.F.R. 1-60505-1(e)(4)).

In addition, California Education Code sections 68041 and 70901(b)(7) authorizes the California Community Colleges Chancellor's Office (CCCCO) to collect information you submit through the OpenCCC Online Student Account and CCCApply Online Application for Admission for the purposes of completing and submitting California College admission applications and financial aid on your behalf.

Further, information acquired by the CCCCO is subject to the limitations set forth in the Information Practices Act of 1977 (Title 1.8 (commencing with Section 1798) of Part 4 of Division 3 of the Civil Code). Compliance with these laws is identified in the *Privacy Policy*.

By providing my Social Security Number or Taxpayer Identification Number below, or by indicating that I do not have a Social Security Number or decline to provide one at this time, I confirm that I have read and understand the federal laws provided above, and the state privacy laws and regulations provided in the *Privacy Policy*.

U Attention: NOTE: 'This statement ensures we are complying with regulations by having students "confirm" they have read and understand exactly what data is being collected and why, and the consequences for not complying with federal regulations. By wording the confirmation statement in this way, we are also minimizing the need for another download field. '

Attention: Your Social Security Number must be accurate to ensure the integrity of your permanent record and to avoid potential penalties imposed by the IRS for providing an incorrect number.

Social Security Number (or Taxpayer Identification Number) [numeric textbox] ###-##-####

Repeat Social Security Number (or Taxpayer Identification Number) [numeric textbox] ###-##-####

#### Hover Help:

First field: Enter your Social Security Number or Taxpayer Identification Number twice to make sure you enter it correctly.

Second field: Please enter your Social Security Number or Taxpayer Identification Number again to ensure it is correct.

Spanish:

First field: Entre en su Número de Seguridad Social o Número de Identificación de Contribuyente dos veces para asegurarse de que se entro correctamente.

Second field: Entre en su Número de Seguridad Social o Número de Identificación de Contribuyente dos veces para asegurarse de que se entro correctamente.

Pop-Up Help:	Exceptions: Clicking on "Exceptions" hyperlink brings up Pop-Up box with list of exceptions to the IRS federal requirements for submitting SSN/TINs.
	Taxpayer Identification Numbers (TIN): Clicking on "Taxpayer Identification Numbers" hyperlink brings up Pop-Up box with definitions of TIN variations that are acceptable for this requirement.
Values - Labels:	Null or numeric string with hyphens

# **Social Security Number Type**

Data Name:	ssn_type
Description:	Applicant indicates the type of identification number being provided: Social Security Number or Taxpayer Identification Number.
Last Revision:	12/5/14
	character/numeric, 1
Data Tyme / Formaty	O = SSN
Data Type/ Format:	1 = TIN
	Null = no response
Error Checking:	Required user response if SSN is not empty, and ssn_no is empty; else error message, "Please indicate the type of number being provided: Social Security Number or Taxpayer Identification Number."
Storage/Usage:	Stored in database for download. Included in Account Profile.
Notes/Constraint:	The following validity checks are applied to the SSN/TIN entries:
	If SSN fields are not empty AND the "ssn_type" field indicates "Social Security number"
	THEN
	1. Area Code (first three digits) may not be 000, 666 or between 900 and 999 (inclusive).
	2. Group Number (middle two digits) may not be 00. 3. Serial Number (final four digits) may not be 0000.
	Else error message: "Your Social Security Number is invalid for the Type you've selected. Please re-enter the number or change the number Type."
	If SSN fields are not empty AND the "ssn_type" field indicates "Taxpayer ID Number" THEN
	1. Area Code (first three digits) must be between 900 and 999 (inclusive).
	Else, error message: "Your Taxpayer Identification Number is invalid for the Type you've selected. Please re-enter the number or change the number Type."
	Populated from OpenCCC Account database at time of submission.
Prompt Text:	[Radial Button] Please indicate the type of number:

	//ccount but in the openede Application   05
Values - Labels:	Not currently supported, but may be supported in a future revision of the application.
Data Name:	ssn_type
Description:	Applicant indicates the type of identification number being provided.
Last Revision:	7/11/2014
	0 = SSN
Data Type/ Format:	1 = TIN
	Null = no response
Error Checking:	Required user response if SSN is not empty, and ssn_no is empty; else error message, "Please indicate the type of number being provided: Social Security Number or Taxpayer Identification Number."
Storage/Usage:	Stored in database for download. Included in Account Profile.
Hover Help:	[Spanish: "Por favor seleccione el tipo del número: Número de Seguro Social o Número de Identificación de Contribuyente."]
Onscreen prompt text:	(Appear as radial buttons)
	Social Security Number
	Taxpayer Identification Number
MIS Correlation	
Input Rules	See Error Checking and Notes/Constraints sections in this table, above.

### **Social Security Number: None**

Data Name:	ssn_no
Description:	Applicant has no social security number or taxpayer identification number or declines to provide it at this time. Populated by the OpenCCC Account value.
Last Revision:	9/30/16 (added to Apply/BOG/IA databases)
Data Type/Format:	1 character, numeric
Error Checking (OpenCCC Account Only):	Must be checked if there is no entry for Social Security Number or Taxpayer Identification Number; else error message, "Your Social Security Number, or Taxpayer Identification Number, is invalid or absent. Please enter your number, or check the box to confirm you do not have a Social Security Number (or Taxpayer Identification Number) or decline to provide one at this time."
	If this box is checked – de-activate (grey out) SSN fields and SSN_Type fields.
	If this box is checked and "Continue" is selected, the SSN Encouragement popup box appears (see language below), which prompts for action: "Enter SSN" to go back to

change entries, or "I Decline" to acknowledge regulations and admonishments and continue to [Page 2: Account Creation]:

Providing Your Social Security Number or Taxpayer Identification Number

You have chosen not to provide your Social Security number (SSN) or Taxpayer

Identification Number (TIN). This is your right, however the California Community Colleges is required to inform you of the federal laws for collecting and submitting your information to the IRS, and the penalties that may be levied against you for failing to provide a valid Social Security Number or Taxpayer Identification Number. These regulations include:

The Social Security Number or Taxpayer Identification Number is required to claim tax credits for higher education costs known as the American Opportunity Tax Credit in accordance with the Taxpayer Relief Act of 1997.

Federal regulations require the California Community Colleges to provide specific information to the Internal Revenue Service (IRS) for the purpose of filing an information return (IRS Form 1098-T "Tuition Statement") for each student in attendance, with a few exceptions. The specific information collected includes the student's name, address, Social Security Number (SSN) or Taxpayer Identification Number (TIN/iTIN), and enrollment status, as well as the amount of tuition paid or billed, and scholarships received. (26 C.F.R. 1-60505-1(b)(2)(ii).)

Failure to provide a correct Social Security Number while claiming tax credits for specified education expenses may result in a penalty levied against the student by the IRS in the amount of \$100, per year, until the missing or incorrect information is provided(26 C.F.R. 1-60505-1(e)(4)).

In addition, there are more reasons why it may be to your advantage to provide your SSN or TIN on this application. These include:

Speedier Application Process -Some colleges may require you to contact them for a substitute ID number if you do not provide your SSN.

Availability of Your Records -Providing your SSN is the best way to make sure your records are accessible when you need them. If you do not provide your SSN:

Your enrollment or degree may not be found in the National Student Clearinghouse.

Employers may not be able to verify that you received a degree or certificate.

You may encounter difficulties sending transcripts to other colleges or universities.

Financial Aid -Your SSN is required when applying for federal and state aid programs.

Tax Credits and Deductions -Providing your SSN helps you (or someone claiming you as a dependent) receive tax credits or deductions to which you are entitled.

All CCCApply institutions are required by law to keep your personal information private and secure and may not to reveal it without your permission. If you provide your SSN or TIN, you can be confident that it will not be misused.

To enter your Social Security number or Taxpayer Identification Number, click "Enter SSN" to return to the previous page.

By clicking "I Decline" I confirm that I have read and understand the federal IRS laws and regulations for collecting and reporting my Social Security Number or Taxpayer Identification Number as stated above, and the state privacy disclosures appearing in the Privacy Policy.

_	-
6	

	Account Data in the Openece Application   67
Storage/Usage:	Stored in database for use in auto population.
	Included in Account Profile.
Notes/Constraints:	AB46 and other legislation prohibit requirement of Social Security Number for admission or student record-keeping. While the colleges and many educational agencies remain reliant on SSN as the only reliable unique identifier of a student, the applicant must have the option not to provide it.
	Due to recent IRS penalties levied against California community colleges for failing to provide, or providing invalid, social security or taxpayer identification numbers, CCCCO Legal advises compliance with IRS Requirements for Collecting SSN/ TINs (IRS p. 1758) — which includes displaying specific regulations/restrictions "to every student in attendance"- including those not required to provide a SSN/TIN or are not eligible to obtain one (see Exceptions). Statement to students includes what is being collected and provided to the IRS and why, and the admonishments/ penalties for not providing one/valid number. SSN Encouragement language contains reiteration of "statement" with additional confirmation checkbox or "click here to confirm acknowledgement of receipt of information."
Prompt Text (OpenCCC Account Only):	[Checkbox] Check this box if you do not have a Social Security number or Taxpayer Identification number, or decline to provide one at this time.
Additional Text (OpenCCC Account Only):	International students, nonresident aliens, and other <u>exceptions</u> , may not have a Social Security Number (or Taxpayer Identification Number) and should check this box.
Hover Help:	
Pop-Up Help (OpenCCC	The "exceptions" link in the additional text displays the following pop-up help:
Account Only):	Exceptions to the federal IRS regulations, regarding the collection of social security numbers or taxpayer Identification numbers from every student in attendance, are students exclusively enrolled in noncredit courses, undocumented international students, and nonresident aliens - unless the nonresident alien student requests that a return be provided to the IRS. (26 C.F.R. 1.60505-1(a)(2), (b)(5)(ii).)
Values - Labels:	1 = Yes (checked) 0 = No (not checked)

# **Social Security Number: Other Exception**

Data Name:	ssn_exception
Description:	Applicant is an international student, nonresident alien, or other exception and has no social security number or taxpayer identification number.
Last Revision:	2/24/16
Data Type/Format:	boolean  Default value: false

Error Checking:	None; optional field.
Storage/Usage:	Stored in database for use in auto population. Included in Account Profile.
Notes/Constraints :	This check box only appears if an applicant selects the check box for "Check this box if you do not have a Social Security Number or Taxpayer Identification Number, or decline to provide one at this time." This check box allows international students to further indicate that they do not have an SSN or TIN.
	AB46 and other legislation prohibit requirement of Social Security Number for admission or student record-keeping. While the colleges and many educational agencies remain reliant on SSN as the only reliable unique identifier of a student, the applicant must have the option not to provide it.
	Due to recent IRS penalties levied against California community colleges for failing to provide, or providing invalid, social security or taxpayer identification numbers, CCCCO Legal advises compliance with IRS Requirements for Collecting SSN/ TINs (IRS p. 1758) — which includes displaying specific regulations/restrictions "to every student in attendance"- including those not required to provide a SSN/TIN or are not eligible to obtain one (see Exceptions). Statement to students includes what is being collected and provided to the IRS and why, and the admonishments/ penalties for not providing one/valid number. SSN Encouragement language contains reiteration of "statement" with additional confirmation checkbox or "click here to confirm acknowledgement of receipt of information."
Prompt Text: (OpenCCC Account Only)	[Checkbox] I am an international student, nonresident alien, or other exception, and I do not have a Social Security Number or Taxpayer Identification Number.
Additional Text (OpenCCC Account Only):	Check this box if you are an international student, or other legitimate exception, and not required to have a Social Security Number or Taxpayer Identification Number.
Hover Help:	
Pop-Up Help:	
Values - Labels:	1 = Yes (checked) 0 = No (not checked)

#### **Date of Birth**

Data Element:	birthdate
Description:	Applicant's Date of Birth
Format, Length:	date, 10
	Downloads in this format: yyyy-mm-dd

| Account Data in the OpenCCC Application | **69** 

Values:	Valid date
Allows Null:	No
Default:	None
Storage/Usage:	Birth date is used in the admission application to calculate age, to identify applicants who are too young to transact business online per COPPA (Child Online Privacy Protection Act—under age 13), and to identify minors for residency calculation and collection of parent or guardian contact information. OCR acknowledges that collection of birth date is allowed under California State law.  For residency and minor identification, the applicant's age is calculated as of the day before the
	start-of-term date RDD <residencydeterminationdate>.  In OpenCCC Account: Stored in database (with leading zeros as appropriate) for use in auto population.</residencydeterminationdate>
	Included in Account Profile.
Notes:	Birth date is sensitive information, protected by federal law and the Office of Civil Rights (with regard to age discrimination). Any change to the text, prompt, access, or transmission of this data item must be approved by the Legal Counsel of the CCC Chancellor's Office and the Office of Civil Rights.
	This information may not be provided to staff in the capacity of making a decision to admit an applicant until after the applicant is admitted—that is, uniformly enabled to register for classes.
	This is MIS data: CO MIS DED SB03.
	OpenCCC Account: OCR acknowledges that collection of date of birth is allowed under California State law.
Error Checking (OpenCCC	Response required; else error message "Your Date of Birth is invalid or absent. It must be a valid date in mm/dd/yyyy format."
Account Only):	Date must be valid ('dd' must be appropriate for 'mm' and 'yyyy'—for example, 02/29/2009 would not be valid); else error message "Your Date of Birth is invalid or absent. It must be a valid date in mm/dd/yyyy format."
	Date must be a valid date that is today's date or prior to the current date, else error message, "Your date of birth must be before today's date."
	Leading zeros are not required for 'mm' or 'dd': 02/04/2010 and 2/4/2010 are acceptable and equivalent.
	When editing account information from either the Standard, International, or BOG applications, if the user attempts to change both their name and their date of birth, the following error displays: "You cannot change both your name and your date of birth. If you are sharing someone else's account to make this application, please create your own account. If you are using your own account and need to change both your name and your birthdate, please contact OpenCCC Support."
Prompt Text (OpenCCC Account Only):	This information is used for protection of minors in online transaction environments, as well as to differentiate between persons having the same name. It is also used to comply with state and federal law pertaining to residency, guardianship, and admission of minors to college. This information will not be used in making admissions decisions except as permitted by law.
	Date of Birth [date textbox combo boxes] mm/dd/yyyy

	Account Data in the OpenCCC Application   7
Hover Help (OpenCCC Account Only):	DOB Year Open Text Box: Enter in the 4 digit year you were born.  Spanish Hover Help:
	DOB Month Drop Down Box: Seleccione el mes en que nació en la lista desplegable.
	DOB Day Drop Down Box: Seleccione el día en que nació en la lista desplegable.
	DOB Year Open Text Box: Introduzca los 4 dígitos del año en que nació.
Input Rules (OpenCCC Account Only):	Required user response, else error message "We found some problems with the information you submitted: Your Date of Birth is invalid or absent. It must be a valid date in mm/dd/yyyy format."
	Date of birth may not be changed at the same time (i.e., during the same 'Save') as either the first name or the last name; else error message, "We found some problems with the information you submitted: You cannot change both your name and your date of birth. If you are sharing someone else's account to make this application, please create your own account. If you are using your own account and need to change both your name and your birthdate, please contact OpenCCC Support."
Xap Field:	Birthdate
MIS Correlation:	SB03
Revision Log:	3.15.19: Added error validation that prevents a date from being entered that is after the current date.
	9.14.18: Language & logic to restrict account creation for users under age 13 was removed in Release v.6.2.0: Date of birth is needed in account creation to identify applicants who are too young to transact business online per COPPA (Child Online Privacy Protection Act—under age 13).
	9.14.18 – Removed onscreen prompt text: "Due to laws regarding children's online privacy, this system will not allow accounts to be created by persons under the age of 13. For more information, please refer to the Privacy Policy."
	9.14.18 - Removed error validation logic: Date may not be less than 13 years before current date; else error message, "You cannot create an account if you are less than 13 years of age."  "Federal privacy laws restrict applicants age 13 or younger from creating an online account and applying to college using an online application. Please contact the college's Admissions & Records Office for assistance."
	9.14.18 – Remove Input rule: Date may not be less than 13 years before current date; else error message, "We found some problems with the information you submitted: Federal privacy laws restrict applicants age 13 or younger from creating an online account and applying to college using an online application. Please contact the college's Admissions & Records Office for assistance.
	per re-evaluation of COPPA laws pertaining to an online account for the purposes of applying to

### **Mailing Address: Street**

an educational institution.

Data Element:	streetaddress1, streetaddress2

r	Account but in the Openede Application   71
Description:	Applicant's response to Mailing Address, Street
Format, Length:	Two elements; each varchar, 50
Values:	Text string
Allows Null:	streetaddress1: No streetaddress2: Yes
Default:	None
Usage:	A U.S. street address will be 'normalized' by CASS software whenever possible.
Notes:	PO Boxes for mailing addresses are allowed. Contact table.
Xap Field:	Mailing address – street and Mailing address – street 2
Revision Log:	~~
Question Text:	Street Address or P.O. Box [textbox] [textbox]
Conditions:	Hidden if Mailing Address Same As Permanent is checked.
Additional Text:	Include apartment number or suite
Response Options:	Text string
Hover Help:	Enter your street address including apartment or suite number, or a P.O. Box.
Pop-Up Help:	None
Field Error Check:	None
Page Error Check:	The first textbox cannot be null; else error message, "For your Mailing Address, you must provide your street address."
Notes:	

Data Element:	contact: streetaddress1 and streetaddress2
	('streetaddress'1 populates from first textbox, 'streetaddress2' from second)

# **Mailing Address: City**

Data Element:	city
Description:	Applicant's response to Mailing Address, City
Format, Length:	varchar, 50
Values:	Text string
Allows Null:	No
Default:	None
Usage:	A U.S. city name will be 'normalized' by CASS software whenever possible.
Notes:	
Xap Field:	Mailing address - city
Revision Log:	~~
Question Text:	City [textbox]
Conditions:	Hidden if Mailing Address Same As Permanent is checked.
Response Options:	Text string
Hover Help:	Enter the city or town name.
Field Error Check:	None
Page Error Check:	Cannot be null; else error message, "For your Mailing Address, you must provide the City."
Notes:	
Data Element:	contact: city

### **Mailing Address: State**

Data Element:	state
Description:	Applicant's response to Mailing Address, State

	Account bata in the Openicco Application   73		
Format, Length:	bpchar, 2		
Values:	USPS abbreviation		
Allows Null:	Yes, only if Country is not U.S.		
Default:	None		
Usage:			
Notes:	contact table		
Xap Field:	Mailing address - state		
Revision Log:	~~		
Question Text:	State [textbox]		
Conditions:	Hidden if Mailing Address Same As Permanent is checked.  Replaced by field for Non-U.S. State/Province if Mailing Address Outside U.S. is checked.		
Response Options:	Menu of U.S. states, territories, etc.		
Field Error Check:	None		
Page Error Check:	Required selection; else error message, "For your Mailing Address, you must select the State."		
Notes:			
Data Element:	contact: state		

### **Mailing Address: Non-USA Province**

Data Element:	nonusaprovince			
Description:	Applicant's response to Mailing Address, State/Province (non-US address)			
Format, Length:	varchar, 30			
Values:	Text string up to 30 characters			
Allows Null:	Yes			
Default:	None			

	Account Data in the OpenCCC Application   74			
Usage:				
Notes:	contact table			
Xap Field:	mailAddrNonUSState			
Revision Log:	~~			
Question Text:	State/Province [text box]			
Conditions:	Hidden if Mailing Address Same As Permanent is checked. Appears only if Mailing Address Outside U.S. is checked.			
Additional Text:				
Response Options:	Text string, or null.			
Hover Help:	Enter the name of the state or province in your mailing address. Leave blank if your mailing address does not include a state or province.			
Pop-Up Help:				
Field Error Check:	None			
Page Error Check:	None			
Notes:				
Data Element:	contact: nonusaprovince			

# **Mailing Address: Postal Code**

Data Element:	postalcode	
Description:	Applicant's response to Mailing Address, ZIP Code or Postal Code (non-U.S. address) ZIP Code displays for U.S. addresses; Postal Code displays for non-U.S. addresses.	
Format, Length:	varchar 20	

	Account But in the Openede Application   75		
Values:	Text string up to 20 characters		
	If US, format will be 'nnnnn' or 'nnnnn-nnnn'		
	11 65, formac will be filling or filling filling		
Allows Null:	No		
Default:	None		
Usage:			
Notes:	A U.S. ZIP Code will be corrected by CASS software whenever necessary.		
	contact table		
Van Baldi			
Xap Field: Mailing address - zip code			
	mailingAddrIntlCode		
Revision Log:	~~		
Question Text:	ZIP Code [textbox]		
Conditions: Hidden if Mailing Address Same As Permanent is checked.			
	Replaced by field for Postal Code if mailing address outside of the United States is selected.		
	Replaced by field for Fostal code if filalling address outside of the officed states is selected.		
Additional Text:	<b>,</b>		
Response Options:	Numeric value in format nnnnn, nnnnnnnnn, or nnnnn-nnnn.		
Hover Help:	Enter your 5-digit or 9-digit ZIP code.		
Pop-Up Help:			
Field Error Check:	Must be in format 'nnnnn' or 'nnnnn-nnnn' or 'nnnnnnnnnn'; else error message, "The ZIP Code must be 5 or 9 digits."		
	If entered value is formatted nnnnnnnn, it will be changed to nnnnn- nnnn.		
Page Error Check:	Required selection; else error message, "For your Mailing Address, you must provide the ZIP Code."		
Notes:	In the future, some form of CASS validation will occur unless Mailing Address Outside U.S. is checked; details TBD.		
Data Element:	contact: postalcode		
	(This data element is used to store either US ZIP code or non-US postal code.)		
Revision Log:	~~		
Question Text:	Non-U.S. Postal Code [text box]		

	Account Data in the Openece Application   70	
Conditions:	Hidden if Mailing Address Same As Permanent is checked. Appears only if Mailing Address Outside U.S. is checked.	
Additional Text:		
Response Options:	Text string, or null.	
Hover Help:	Enter the postal code for your mailing address. Leave blank if your address does not include a postal code.	
Pop-Up Help:		
Field Error Check:	None	
Page Error Check:	None	
Notes:		
Data Element:	contact: postalcode	
	(This data element is used to store either US ZIP code or non-US postal code.)	
Revision Log:	~~	

# **Mailing Address: Country**

Data Element:	country		
	, , , , , , , , , , , , , , , , , , ,		
Description:	For non-US addresses, applicant's response to Mailing Address, Country		
Format, Length:	bpchar, 2		
Values:	ISO 2166 International Standard for country codes		
	ISO 3166 International Standard for country codes		
	Alpha-2 code (officially assigned)		
Allows Null:	No		
Default:	US		
Usage:			
Notes:	Country is asked only for non-US addresses; must default to US when Country is not asked.		
	contact table		
Xap Field:	Mailing address - country		

	Account Data in the Openede Application   77	
Revision Log:	~~	
Question Text:	Country [menu]	
Conditions:	Hidden if Mailing Address Same As Permanent is checked. Appears only if Mailing Address Outside U.S. is checked.	
Response Options:	Menu of non-U.S. countries, per ISO.	
Field Error Check:	None	
Page Error Check:	Required selection; else error message, "For your Mailing Address, you must select the Country.	
Notes:		
Data Element:	contact: country	
	(This data element defaults to US for U.S. addresses.)	
Revision Log:	~~	

# **Mailing Address: Same as Permanent**

Data Element:	address_same	
Description:	Records whether or not applicant has checked the box indicating that the mailing address is the same as the permanent address	
Format, Length:	boolean, 1	
Values:	1 = True/Yes	
	0 = False/No	
Allows Null:	No	
Default:	None	
Usage:		
Notes:	contact table	

	Account Data in the OpenCCC Application   78		
Xap Field:	permAddrSameAsMailing		
	(Xap has checkbox for Permanent Address same as Mailing Address)		
Revision Log:	~~		
Question Text:	[checkbox] My Mailing Address is the same as the Permanent Address in my OpenCCC Account above		
Conditions:	Always		
Additional Text:	None		
Response Options:	Checked / Unchecked		
Field Error Check:	None		
Page Error Check:	None		
Notes:	Checking this box causes the rest of the mailing address questions to be hidden, and the mailing address fields to be populated from the corresponding permanent address fields.		
	Unchecking the box causes the rest of the mailing address questions to reappear.		

# Mailing Address outside U.S.

None

Data Element:

Data Element:	non_us_address	
Description:	Checkbox indicating if user's current mailing address is outside the U.S.	
Format, Length:	boolean, TRUE or FALSE	
Question Text:	[checkbox] My current Mailing Address is outside the United States.	
Conditions:	Hidden if Mailing Address Same As Permanent is checked.	
Additional Text:		
Response Options:	Checked / Unchecked	

Pop-Up Help:	A pop-up <i>Confirmation</i> dialog box displays when the applicant selects the "My current mailing address is <b>outside the United States</b> " check box. The pop-up dialog box messaging displays:
	"My mailing address is outside the United States." followed by <i>Yes</i> and <i>No</i> radio buttons (the <i>No</i> radio button is selected by default). After selecting either <i>Yes</i> or <i>No</i> the applicant must click <b>Continue</b> to close the dialog box and can then continue their application.
Field Error Check:	None
Page Error Check:	None
Notes:	Clearing the check box toggles the fields back to State and ZIP Code.

# **No Mailing Address - Homeless**

Data Field	<no_mailing_address_homeless></no_mailing_address_homeless>
Description	Applicant indicates here if they do not have a current mailing address because they are homeless.
Condition	Only display IF <no_perm_address_homeless> is not empty (True or Yes). Display in Apply, BOG, and International. Optional response.  IF <no_perm_address_homeless> is unchecked (No) then do not display <no_mailing_address_homeless> in Apply, BOG, International;</no_mailing_address_homeless></no_perm_address_homeless></no_perm_address_homeless>
	IF <non_us_address> is not empty (True or Yes), then do not display <no_mailing_address_homeless> in Apply, BOG.</no_mailing_address_homeless></non_us_address>
	If user is <b>under 25 years of age, and</b> checks <no_mailing_address_homeless> checkbox (Yes or True) then display a confirmation popup box and require a response. See "Pop-up Help" below.</no_mailing_address_homeless>
Format	String Checkbox 0 = No/False; 1 = Yes/True
Length	1
Input Rules	<ol> <li>lf checkbox is NOT EMPTY, then</li> <li>hide/replace checkbox field in Current Mailing: "My current mailing address is the same as my permanent address in my OpenCCC account above." with new checkbox and data field: <no_mailing_address_homeless> on all applications: Apply, BOG, and IA):</no_mailing_address_homeless></li> <li>remove validation in current mailing address fields and zip up fields from view.</li> <li>Check/Uncheck toggles the display of the Mailing Address data fields and display of the "My current mailing address is the same as my permanent address in my OpenCCC Account" checkbox.</li> </ol>

_	-

Online Question Text	[checkbox] I have no current mailing address because I am currently homeless.
Notes	Implementation approved by Steering per state mandate AB801 Homeless Youth
Response Options:	Checked / Unchecked
Pop Up Help:	If User is under 25 years of age, a pop-up <i>Confirmation</i> dialog box displays when the applicant selects the "I have no current mailing address because I am currently homeless" <no_mailing_address_homeless> check box. The pop-up dialog box messaging displays:  Confirmation:  I confirm that I have no current mailing address because I am currently homeless.  Radio button: Yes - I'm homeless and I have no current mailing address.  Radio button: No - I need to update my current mailing address.  After selecting either <i>Yes</i> or <i>No</i> the applicant must click <b>Continue</b> to close the dialog box and can then continue their application.</no_mailing_address_homeless>
Field Error Check:	None
Page Error Check:	None

### **No Permanent Address Homeless**

Data Field	<no_perm_address_homeless></no_perm_address_homeless>
Description	Applicant indicates here if they do not have a permanent address because they are homeless
Condition	Always display in Permanent Address section in OpenCCC Account and Edit Account across Apply, BOG, International.
	If checked (Yes) THEN:
	display "I have no current mailing address because I am currently homeless" checkbox in Mailing Address section (Apply, BOG, and International);
	set default value to "Yes" in "Homeless Youth" field on Residency page in Apply; <homeless_youth></homeless_youth>
	Display pop-up confirmation dialog box and require a response (see Pop-Up Help below).
	IF unchecked (No) then do not display "No Mailing Address" in Apply, BOG, International; and 2) ensure <homeless_youth> is cleared (no default value set).</homeless_youth>
	Regardless of age, if <perm_address_outside_us" <b="" =="" then="" yes,="">do not display <no_perm_address_homeless> checkbox regardless of age.</no_perm_address_homeless></perm_address_outside_us">
Format	String Checkbox 0 = No/False; 1 = Yes/True

1	0	
1	ದ	

Length	1
Input Rules/error validation	If empty, do not display "No Mailing Address Homeless" checkbox in Account Mailing page in Apply, BOG, and IA.
	If not empty, do not trigger error validation in the Permanent address fields.  If not empty, do not trigger error validation in the Current Mailing address fields  If not empty, set default value for "homeless_youth" question in the Residency table in Apply to Yes.
Online Question Text	[checkbox] "I have no permanent address because I am currently homeless."
Additional Text:	The following additional text appears adjacent to checkbox question in OpenCCC Account Creation and Edit OpenCCC Account.
	"International, F1, M1, or J1 visa students MUST provide a permanent address."
Pop Up Help	A pop-up Confirmation dialog box displays when the applicant selects the "I have no permanent mailing address because I am currently homeless" <no_permanent_address_homeless> check box. The pop-up dialog box messaging displays:</no_permanent_address_homeless>
	Confirmation: Please confirm that you have no permanent address because you are currently homeless.
	Yes - I have no permanent address No - I need to update my permanent address
	After selecting either Yes or No the applicant must click <b>Continue</b> to close the dialog box and can then continue their application.
Notes	Implementation approved by Steering per state mandate AB801 Homeless Youth
	Add validation to <visa_type> on Citizenship/Military page:</visa_type>
	"IF <visa_type> is F1, M1, or J1, THEN <no_perm_address_homeless> must be empty (No/False), else error message, "We found a conflict in your responses. F1, M1, or J1 student visa holders, must provide a permanent address in order to submit this application. Please enter your permanent address by editing your OpenCCC Account on the Account Information section."</no_perm_address_homeless></visa_type>

### **Permanent Address: Street1 and Street2**

Data Name:	streetaddress1, streetaddress2 (OpenCCC Account, BOG Fee Waiver)  perm_streetaddress1, perm_streetaddress2 (CCCApply Standard Application)  perm_addr_street_1, perm_addr_street_2 (CCCApply International Application)
Description:	Street portion of applicant's permanent address.
Last Revision:	6/8/15

	Account Data in the OpenCCC Application   <b>82</b>
Data Type/Format:	char, 50  Two fields (extended character set, allowing hyphens, letters with diacritical marks or accents, etc.)
Allows Null:	Yes: streetaddress1, perm_streetaddress1, perm_addr_street_1 No: streetaddress2, perm_streetaddress2, perm_addr_street_2
Error Checking:	Response required; else error message, "You must provide your street address."  Software will attempt to validate the street address. If the address cannot be validated, the following error message will be displayed:  The address entered appears to be incomplete. If you are sure the address is correct, please check the box below to ignore this warning.  Please note that the verification system might make some changes to the information you entered in an attempt to match its records. Make sure to double check the address you entered below
	before proceeding.  The following additional text and validation field displays, and the applicant must select the check box or correct their street address in order to save their OpenCCC Account information:  [check box] I have verified the address entered is correct
Online Display: Additional Text:	Include apartment number or suite [Displays under the two Street Address text fields]
Storage/Usage:	Stored in database for use in auto population. Included in Account Profile.
Notes/Constraints:	
Prompt Text:	Street Address [2 textboxes] (please include apartment/suite numbers)
Hover Help:	Enter your street address using one or both lines. Include your apartment or suite number if you have one.
Pop-Up Help:	See Error Checking, above.
XAP Field:	Permanent address – street and Permanent address – street 2

# **Permanent Address: City**

None

Two text strings; second may be null

MIS Correlation:

Values - Labels:

١	83

Data Name:	city (OpenCCC Account, BOG Fee Waiver) perm_city (CCCApply Standard Application) perm_addr_city (CCCApply International Application)
Description:	City portion of applicant's permanent address.
Last Revision:	1/13/11
Data Type/Format, Length:	char, 50 (Extended character set, allowing hyphens, letters with diacritical marks or accents, etc.)
Error Checking:	Required user response; else error message, "In your Permanent Address, you must specify the City."
Storage/Usage:	Stored in database for use in auto population. Included in Account Profile.
Notes/Constraints:	
Prompt Text:	City [textbox]
Hover Help:	Enter the city where you permanently reside.
Pop-Up Help:	
XAP Field:	Permanent address - city
MIS Correlation:	None
Values - Labels:	Text string

#### **Permanent Address: State**

Data Name:	state (OpenCCC Account, BOG Fee Waiver) perm_state (CCCApply Standard application) perm_addr_state (CCCApply International application)
Description:	State portion of applicant's permanent address.
Last Revision:	11/2/10
Data Type/Format, Length:	char, 2

1	0.4
	XД

	Theodalic Bata in the openede hiphication   C1
Error Checking:	Required user response if Country = US; else error message, "In your Permanent Address, you must specify the State."
Allows Null:	Yes, only if Country is not U.S. (in which case the field label displays as State/ Province)
Storage/Usage:	Stored in database for use in auto population. Included in Account Profile.
Notes/Constraints:	
Prompt Text:	When the "My permanent address is outside the United States." check box is cleared:  State [drop-down list]  When the "My permanent address is outside the United States." check box is selected:  State/Province [text box]
Hover Help:	Enter the U.S. state where you permanently reside.
Pop-Up Help:	
Values - Labels:	blank/null or 2-character USPS state code

### Permanent Address: Non-U.S. State/Province

Data Name:	nonusaprovince (OpenCCC Account) perm_nonusaprovince (CCCApply Standard application) non_us_permanent_home_non_us_province (CCCApply International application) province (BOG Fee Waiver application)
Description:	State/province portion of applicant's non-U.S. permanent address.
Last Revision:	1/13/11
Format, Length:	OpenCCC Account, CCCApply Standard Application, BOG Fee Waiver: char, 30 Extended character set, allowing hyphens, letters with diacritical marks or accents, etc. CCCApply International Application: char, 50
Error Checking:	Optional; no error checking.

	Account but in the openede Application   65	
Storage/Usage:	Stored in database for use in auto population.  Included in Account Profile.	
	included in Account Profile.	
Online Display:	State/Province  Conditionally displays when the following OpenCCC Account check box is selected: "My permanent address is outside the United States." and the user has clicked through the confirmation pop-up to	
	confirm their address is outside the United States.	
Notes/Constraints:		
Prompt Text:	State/Province [text box]	
Hover Help:	Enter the name of the state or province you live in. Leave blank if your permanent address does not include a state or province.	
Pop-Up Help:		
XAP Field:	permAddrNonUSState	
MIS Correlation:	None	
Values - Labels:	Null or text string	

### **Permanent Address: ZIP Code or Postal Code**

Data Name:	postalcode (OpenCCC Account and BOG Fee Waiver application) perm_postalcode (CCCApply Standard application) perm_addr_zip_code (CCCApply International application) perm_addr_non_us_postal_code (CCCApply International application)	
Description:	Zip code (for U.S.) or Postal Code (if non-U.S.) portion of applicant's permanent address.	
Last Revision:	11/2/10	
Format, Length:		
	OpenCCC Account, CCCApply Standard, and BOG Fee Waiver applications:	
	char, 20 numeric-plus: nnnnn-nnnn or nnnnn CCCApply International application:	
	character varying, 30	
	extended character set, allowing hyphens, symbols, letters with diacritical marks or accents, etc.	

_	_
v	6
o	u

Required user response if Country = US; else error message, "In your Permanent
Address, you must specify the ZIP Code. It must be a valid ZIP code in ##### or ##### format."
If the "My permanent address is outside the United States" check box is selected, then the ZIP Code field label displays as Postal Code and the field is not required.
When the "My permanent address is outside the United States." check box is cleared:
ZIP Code [text box]
When the "My permanent address is outside the United States." check box is selected:
Postal Code [text box]
Stored in database for use in auto population.
Included in Account Profile.
ZIP Code [textbox]
Postal Code [textbox]
ZIP Code: Enter your ZIP code (5 or 9 digits).
OR
Postal Code: Enter the postal code for your permanent address. Leave blank if your permanent address does not include a postal code.
Null or nnnnn-nnnn or nnnnn
Permanent address - zip code
permAddrIntlCode
None

### **Permanent Address: Country**

Data Name:	country (OpenCCC Account and BOG Fee Waiver applications) perm_country (CCCApply Standard application) perm_addr_country (CCCApply International application)
Description:	Country portion of applicant's permanent address.
Last Revision:	11/2/10

	Account bata in the openede Application   87
Data Type/Format, Length:	char, 2
Error Checking:	Required user response when address is not in U.S.; else error message "In your
	Permanent Address, you must select the Country."
Storage/Usage:	Stored in database for use in auto population.
	Included in Account Profile.
Notes/Constraints:	Store US unless the address type is non-US.  The Country field value is used in determining the U.S. non-U.S. residency for the applicant.
Prompt Text:	Country [menu]
Hover Help:	
Pop-Up Help:	
XAP Field:	Permanent address - country
MIS correlation:	None
Values - Labels:	ISO 3166 International Standard for country codes Alpha-2 code (officially assigned)

### **Main Phone Number**

Data Name:	mainphone (OpenCCC Account and CCCApply Standard and BOG Fee Waiver applications) main_phone_number (CCCApply International Application)
Description:	Applicant's main telephone number.
Last Revision:	11/2/10
Format, Length:	char, 19 (OpenCCC Account) char, 14 (CCCApply Standard and BOG Fee Waiver applications) char, 25 (CCCApply International application) 10 to 14 characters, numeric plus: (nnn) nnn-nnnn

	Thecount but in the openede Application   60
Error Checking:	Optional user response.
	Must be properly formatted and meet validation tests; else error message, "The Main Telephone Number you entered is not valid. Please correct it as appropriate."
	123-456-7890 and any number with all digits the same (e.g., 444-4444) are not allowed.
	Area codes will be validated
	Client-side validation: The mainphone field must not be blank if the secondphone field is populated when the user clicks Continue to move to page 3 of 3 in the account set up; else error message, "Please enter your Main Telephone Number before entering a Second Telephone Number." When the user clicks OK to close the error dialog box, focus is placed on the mainphone field.
Storage/Usage:	Stored in database for use in auto population.
	Included in Account Profile.
Notes/Constraints:	Populates CCCApply Standard and CCCApply International and BOG Fee Waiver applications from OpenCCC Account database at time of submission.
Prompt Text:	Main Telephone [textbox] ###-####
Hover Help:	Enter a phone number at which you can be reached.
Pop-Up Help:	
Values - Labels:	Null or text string

### **Main Phone: Extension**

B . N	
Data Name:	mainphone_ext
Description:	Extension for applicant's main telephone number.
Last Revision:	11/2/10
Data Type/Format, Length:	char, 4
Allows Null:	Yes
Error Checking:	Optional user response
Storage/Usage:	Stored in database for use in auto population.
	Included in Account Profile.

•	
×	ч

Notes/Constraints:	None
	Populates CCCApply Standard, CCCApply International from, and BOG Fee Waiver applications from OpenCCC Account database at time of submission.
Prompt Text:	Extension (if any) [textbox] up to four digits
Hover Help:	If your main phone number includes an extension, enter up to four digits here.
Pop-Up Help:	
Values - Labels:	Null or numeric string; integer up to 9999
MIS Correlation:	None

### **Main Phone: Text Permission**

Data Name:	mainphone_auth_txt (OpenCCC Account) mainphone_auth_text (CCCApply Standard and BOG Fee Waiver applications) main_phone_auth_txt (CCCApply International application)
Description:	User's permission to send text messages to the main telephone number
Last Revision:	11/2/10
Data Type/Format, Length:	char, 1 (OpenCCC Account) boolean, 1 (CCCApply Standard and International and BOG Fee Waiver applications)
Error Checking:	Optional user response; no error checking.
Storage/Usage:	Stored in database for use in auto population. Included in Account Profile.
Notes/Constraints:	
Prompt Text:	[Checkbox] I authorize text messages to my main telephone number, and accept responsibility for any charges that result.
Hover Help:	
Pop-Up Help:	

Application Display:	In CCCApply Standard and International applications: If the applicant did not authorize SMS text messages to their number, then the following text displays below their Main Phone number (and Second Phone number, if provided): "Not authorized for text messages".  If the applicant did authorize SMS text messages, then the following message displays below their Main Phone number (and Second Phone number, if provided/ opted-in): "Authorized for text messages".
Values - Labels:	1 = Yes (checked) 0 = No (not checked)

### **Second Phone Number**

Data Name:	secondphone (OpenCCC Account and CCCApply Standard Application)
Data Name.	second_phone_number (CCCApply International application)
	Note: The secondphone field does not populate the BOG Fee Waiver application table.
Description:	Applicant's second telephone number.
Last Revision:	11/2/10
Data Type/Format, Length:	char, 19 char, 14 (CCCApply Standard application) char, 25 (CCCApply Standard application) 10 to 14 characters, numeric plus: (nnn) nnn-nnnn
Error Checking:	Optional user response.
	Must be properly formatted and meet validation tests; else error message, "The Second Telephone Number you entered is not valid. Please correct it as appropriate."
	123-456-7890 and any number with all digits the same (e.g., 444-4444) are not allowed.
	Area codes will be validated (against a list or by format?).
	Client-side validation: The mainphone field must not be blank if the secondphone field is populated when the user clicks Continue to move to page 3 of 3 in the account set up; else error message, "Please enter your Main Telephone Number before entering a Second Telephone Number." When the user clicks OK to close the error dialog box, focus is placed on the mainphone field.
Storage/Usage:	Stored in database for use in auto population.
	Included in Account Profile.
Notes/Constraints:	Populates CCCApply and International applications from OpenCCC Account database at time of submission.
Prompt Text:	Second Telephone Number [textbox] (###)###-####
Hover Help:	Enter a second phone number at which you can be reached.

Values - Labels:	Null or text string
XAP Field:	Secondary phone number

#### **Second Phone: Extension**

Data Element:	secondphone_ext
Description:	Second telephone extension
Format, Length:	varchar, 4
Values:	Integer up to 9999
Allows Null:	Yes
Error Checking:	Optional user response
Default:	None
Storage/Usage:	Stored in database for use in auto population.  Included in Account Profile.
Prompt Text:	Extension (if any) [textbox] up to four digits
Hover Help:	If your second phone number includes an extension, enter up to four digits here.
Notes:	Populates from OpenCCC Account database at time of submission.
Xap Field:	Secondary phone - extension
Revision Log:	~~
MIS Correlation	None
Input Rules	Optional user response

#### **Second Phone: Text Permission**

Data Name:	secondphone_auth_txt (OpenCCC Account)
	secondphone_auth_text (CCCApply Standard Application)
	<b>Note:</b> The BOG Fee Waiver application does not store secondphone_auth_txt data.
Description:	User's permission to send text messages to the second telephone number

	[ Necount Buta in the Openede Application   32
Last Revision:	11/2/10
Data Type/Format, Length:	char, 1 (OpenCCC Account) boolean, 1 (CCCApply Standard and International Applications)
Error Checking:	Optional user response; no error checking.
Storage/Usage:	Stored in database for use in auto population. Included in Account Profile.
Notes/Constraints:	
Prompt Text:	[Checkbox] I authorize text messages to my second telephone number, and accept responsibility for any charges that result.
Hover Help:	
Pop-Up Help:	
Values - Labels:	1 = Yes (checked) 0 = No (not checked)

#### **Main Phone: International**

Data Name:	mainphoneintl
Description:	
Last Revision:	
Data Type/Format, Length:	Character varying, 25
Error Checking:	
Storage/Usage:	
Notes/Constraints:	
Prompt Text:	
Hover Help:	
Pop-Up Help:	

	Account Data in the OpenCCC Application   93
Values - Labels:	
Second Phone:	International
Data Name:	secondphoneintl
Description:	
Last Revision:	
Data Type/Format, Length:	Character varying, 25
Error Checking:	
Storage/Usage:	
Notes/Constraints:	
Prompt Text:	
Hover Help:	
Pop-Up Help:	
Values - Labels:	
Email Address	
Data Name:	email
Description:	Applicant's email address.

11/2/10

Last Revision:

	Account Data in the OpenCCC Application   94
Format, Length:	char, 254
	Note: Field length for BOG Fee Waiver is 128
	Two fields; each up to 48 characters, alphanumeric plus '@' and '.'
Error Checking:	Required user response. Must contain one '@' symbol (not as the first character) and one '.', and must not begin with "mailto:" else error message, "Your Email Address is invalid or absent. You must enter a valid Email Address."
	Email address and confirmation must be identical; else error message, "Your Email
	Address entries do not match. Please make sure you enter exactly the same Email Address in each field."
Storage/Usage:	Only one field is stored.
	Stored in database for use in auto population.
	Included in Account Profile.
	Not required to be unique: two or more accounts can have the same Email Address.
Notes/Constraints:	
	The Steering Committee has affirmed that email addresses must be required, because many colleges use email as the only way to send important information to applicants about registration, etc. Users will be required to sign up for an email account if they do not have an email address, and they will be expected to check the email account.
	A valid email address is necessary for creating an OpenCCC Account. When a student first lands on the OpenCCC Sign In page, they are notified of the requirement to have a valid email address and are provided links to free email account providers.
	Populates CCCApply Standard and International and BOG Fee Waiver applications from OpenCCC Account database at time of submission.
Prompt Text:	An email address is required for important messages, including information about college admission and registration. Please enter an email address that you check regularly.
	Email Address [textbox]
	Repeat Email Address [textbox]
Hover Help:	Enter an email address so OpenCCC and colleges that you apply to can communicate with you.
Pop-Up Help:	
Values - Labels:	Text string in valid email address format

# **Demographic Information**

The tables in this section show the fields that are populated from the Demographic Information tab of the CCCApply Standard application.

#### Gender

gender
Applicant's response to gender question in the Gender/Transgender section.
bpchar, 1
F = Female
M = Male
B = Non-binary
X = Decline to state
Null = No selection
Yes
Select Gender
Correlates to MIS element SB04, with some difference in values.  Gender is used primarily by agencies affiliated with state reporting and evaluation of educational programs.

	Demographic information
Notes:	Correlates to MIS SB04, with modified descriptions.
	Gender is sensitive information, protected by federal law and the Office of Civil Rights. Any change to the text, prompt, access, or transmission of this data item must be approved by the Legal Counsel of the CCC Chancellor's Office and the Office of Civil Rights.
	This information may not be provided to staff in the capacity of making a decision to admit an applicant until after the applicant is admitted—that is, uniformly enabled to register for classes.
	"Decline to state" must be one of the choices for gender, per OCR. Not only does this choice provide the required option not to identify gender, there are also people who do not identify with any gender option.
	Note: Per the AB620 implementation requirements, the Transgender and Sexual Orientation language, questions and data fields, will not appear onscreen if the applicant is a minor (18 years or younger). If the applicant is a non-minor (19 years or older), the onscreen layout changes to display the AB620 language, data field questions and responses. For more details on the AB620 implementation, including collection, storage, and download restrictions, see the TOC for page numbers for:
	Transgender
	Sexual Orientation
Revision Log:	6.28.19
Question Text:	Gender [menu]
Conditions:	Always display the Gender data field (to minors and non-minors)
	As per the AB620 requirements, only display the question text/label for "/Transgender" if the student is 19 years old or older (non-minor). The "/Transgender" part of the section label is to be conditional and only appear if the student is not a minor. If the student is 19 years old or older, the "/Transgender" part of the section label should appear.
Additional Text:	"This information will be used for state and federal reporting purposes. It is optional and voluntary and will not be used for a discriminatory purpose. "Gender in this context, means a person's sex, or a person's gender identity and gender expression."
Response Options:	F = Female
	M = Male
	B = Non-binary
	X = Decline to state
	<null> = No selection</null>

Pop-Up Help:	The Pop-Up Help text box contains definitions for all four hyperlinked terms that appear in the Gender, Transgender, and Sexual Orientation questions/data fields. The Pop-Up Help box appears when the user clicks on any of the hyperlinks that appear onscreen for the user.  Note: Per the AB620 implementation, if the applicant is a minor (18 yrs or younger) only the "gender identity" and "gender expression" hyperlinks appear onscreen for the user; however, the Pop-Up Help text box will contain all four term definitions (Gender Identity, Gender Expression, Transgender, and Sexual Orientation) for all users – minors and nonminors. See the Transgender and Sexual Orientation data field specifications for usage and additional notes for these fields pertaining to the AB620 requirements.
	The same pop-up help text displays for the <i>gender identity, gender expression, transgender,</i> and <i>sexual orientation</i> links:
	"Sexual Orientation" Sexual orientation describes an enduring pattern of attraction-emotional, romantic, sexual, or some combination of these-to persons of the opposite sex, the same sex, or to both sexes, as well as the genders that accompany them.
	"Gender Identity" means one's private sense of being male or female.
	"Gender Expression" means a person's gender-related appearance and behavior, whether or not stereotypically associated with the person's assigned sex at birth.
	"Transgender" is the state of one's gender identity (self-identification as woman, man, neither or both) not matching one's assigned sex (identification by others as male, female or intersex based on physical/genetic sex).
Field Error Check:	None
Page Error Check:	None
Data Element:	personal_info: gender

# Transgender

Data Element:	transgender  Note: Restricted. Not downloadable via CCCApply Download Client.
Description:	Applicant's response to transgender question in the Gender/Transgender section.
Format, Length:	bytes, 1
Values:	1 = Yes
	2 = No
	3 = Decline to State
	0 = No selection
	Null = not displayed to user
Allows Null:	Yes
	Null value is stored for applicants under 19 years of age.

Default:	Select Transgender Response
Usage:	These requirements are for the implementation of AB620.
	California law (AB620) requires the California Community Colleges to collect aggregate demographic information regarding the sexual orientation, gender identity, and gender expression of students. It also requests annual transmittal of summary demographic reporting to the Legislature and posting of such summary information on the CCC Chancellor's Office web site.
Notes:	Restricted data; not available for download. AB620 questions do not appear to applicants under 19 years of age (minor).
	9.28.18: The onscreen text was changed to more accurately reflect how the demographic data is summarized and transmitted to the CCCCO
	"By California law, the California Community Colleges collect voluntary demographic information regarding the sexual orientation, gender identity, and gender expression of students.
	This information is used for summary demographic reporting and will not be used for a discriminatory purpose.
	Your responses are kept private and secure. Providing this information is optional."
Question Text:	Do you consider yourself transgender? [menu]
Conditions:	Display ONLY if the applicant is 19 years old or older; Do NOT display if applicant is 18 years or younger.
Additional Text:	The transgender question will appear in the following section with this text preceding the questions.
	""By California law, the California Community Colleges collect voluntary demographic information regarding the sexual orientation, gender identity, and gender expression of students.
	<ul> <li>This information is used for summary demographic reporting and will not be used for a discriminatory purpose.</li> </ul>
	Your responses are kept private and secure.
	Providing this information is optional."
Response Options:	Yes
	No
	Decline to State
	No selection
Pop-Up Help:	The Pop-Up Help text box contains definitions for all four hyperlinked terms that appear in the Gender, Transgender, and Sexual Orientation questions/data fields. The Pop-Up Help box appears when the user clicks on any of the hyperlinks that appear onscreen for the user.
	Note: Per the AB620 implementation, if the applicant is a minor (18 yrs or younger) only the "gender identity" and "gender expression" hyperlinks appear onscreen for the user; however, the Pop-Up Help text box will contain all four term definitions (Gender Identity, Gender Expression, Transgender, and Sexual Orientation) for all users — minors and non-minors. See the Transgender and Sexual Orientation data field specifications for usage and additional notes for these fields pertaining to the AB620 requirements.
	The same pop-up help text displays for the <i>gender identity, gender expression, transgender,</i> and <i>sexual orientation</i> links:

	"Sexual Orientation" Sexual orientation describes an enduring pattern of attraction-emotional, romantic, sexual, or some combination of these-to persons of the opposite sex, the same sex, or to both sexes, as well as the genders that accompany them.
	"Gender Identity" means one's private sense of being male or female.
	"Gender Expression" means a person's gender-related appearance and behavior, whether or not stereotypically associated with the person's assigned sex at birth.
	"Transgender" is the state of one's gender identity (self-identification as woman, man, neither or both) not matching one's assigned sex (identification by others as male, female or intersex based on physical/genetic sex).
Field Error Check:	None
Page Error Check:	None
Data Element:	transgender
Revision Log:	Revised onscreen text in 6.2.0 (9.28.18.

### **Sexual Orientation**

Data Element:	orientation  Note: Restricted. Not downloadable via CCCApply Download Client.
Description:	Applicant's response to sexual orientation question
Format, Length:	bytea, 1
Values:	1 = Straight/Heterosexual 2 = Gay or Lesbian/Homosexual 3 = Bisexual 4 = Other 5 = Decline to State 0 = No selection Null = not displayed to user
Allows Null:	Yes  Null value is stored for applicants under 19 years of age.
Default:	Select Sexual Orientation

	Demographic information
Usage:	These requirements are for the implementation of AB620.  California law (AB620) requires the California Community Colleges to collect aggregate demographic information regarding the sexual orientation, gender identity, and gender expression of students. It also requests annual transmittal of summary demographic reporting to the Legislature and posting of such summary information on the CCC Chancellor's Office web site.
Notes:	Restricted data; not available for download. AB620 questions do not appear to applicants under 19 years of age (minor).  9.28.18: The onscreen text was changed to more accurately reflect how the demographic data is summarized and transmitted to the CCCCO  "By California law, the California Community Colleges collect voluntary demographic information regarding the sexual orientation, gender identity, and gender expression of students.  This information is used for summary demographic reporting and will not be used for a discriminatory purpose.
	Vous responses are kent private and secure. Draviding this information is entianal."
	Your responses are kept private and secure. Providing this information is optional."
Question Text:	Please indicate your sexual orientation [menu]
Conditions:	Display ONLY if the applicant is 19 years old or older; Do NOT display if applicant is 18 years or younger.
Additional Text:	The sexual orientation question will appear in the following section with this text preceding the questions.  ""By California law, the California Community Colleges collect voluntary demographic information regarding the sexual orientation, gender identity, and gender expression of students.  • This information is used for summary demographic reporting and will not be used for a discriminatory purpose.  • Your responses are kept private and secure.  • Providing this information is optional."
Response Options:	Straight/Heterosexual Gay or Lesbian/Homosexual Bisexual Other Decline to State No selection

Pop-Up Help:	The Pop-Up Help text box contains definitions for all four hyperlinked terms that appear in the Gender, Transgender, and Sexual Orientation questions/data fields. The Pop-Up Help box appears when the user clicks on any of the hyperlinks that appear onscreen for the user.  Note: Per the AB620 implementation, if the applicant is a minor (18 yrs or younger) only the "gender identity" and "gender expression" hyperlinks appear onscreen for the user; however, the Pop-Up Help text box will contain all four term definitions (Gender Identity, Gender Expression, Transgender, and Sexual Orientation) for all users — minors and non-minors. See the Transgender and Sexual Orientation data field specifications for usage and additional notes for these fields pertaining to the AB620 requirements.
	The same pop-up help text displays for the <i>gender identity</i> , <i>gender expression</i> , <i>transgender</i> , and <i>sexual orientation</i> links:
	"Sexual Orientation" Sexual orientation describes an enduring pattern of attraction-emotional, romantic, sexual, or some combination of these-to persons of the opposite sex, the same sex, or to both sexes, as well as the genders that accompany them.
	"Gender Identity" means one's private sense of being male or female.
	"Gender Expression" means a person's gender-related appearance and behavior, whether or not stereotypically associated with the person's assigned sex at birth.
	"Transgender" is the state of one's gender identity (self-identification as woman, man, neither or both) not matching one's assigned sex (identification by others as male, female or intersex based on physical/genetic sex).
Field Error Check:	None
Page Error Check:	None
Data Element:	orientation
Revision Log:	9.28.18: The onscreen text was changed to more accurately reflect how the demographic data is summarized and transmitted to the CCCCO.

# **Dependent of Parent/Guardian**

Data Element:	dependent_status
Description:	Whether applicant is a minor subject to care and control of guardian per residency law—and if not, whether applicant is a non-minor or an independent minor.
Format, Length:	bpchar, 1
Values:	<ul> <li>1 = Applicant is dependent. Selected "None of the statements above is true about me."</li> <li>2 = Applicant is under 19 and independent. Selected "At least one of these statements is true about me".</li> </ul>
	3 = Applicant is 19 or older and therefore independent. The applicant will not have been presented with the parent/guardian questions.

Allows Null:	No
Default:	3
Usage:	If this field = 1, parent/guardian questions are asked and many residency-related questions are reworded to refer to parent/guardian rather than "you".
Notes:	General law identifies a 'Minor' as under age 18; however, the "Evidence of Intent" rules in the Student Attendance Accounting Manual (Chapter 2), based on Title 5 section 54024, specify 'under 19 years' as the differentiating criterion, superseding general law.
	Select the statement that applies to you:
Question Text:	At least one of the following statements is true about me:  • At least one of the following statements is true about me  • I am or have been married  • I am legally emancipated  • I do not have a living parent or guardian  • I was in foster care at any time after my 13th birthday  • As of <rdd>, I will be on active duty in the armed services  • As of <rdd>, I will have been self-supporting for at least one year  • None of the statements above is true about me</rdd></rdd>
Conditions:	Appears only if the applicant will be under 19 at RDD.
19 years of age, excep	ification for resident tuition is based on the residency of your parent(s) or guardian(s) until you are t in certain special circumstances. The following questions will be used to determine whether or de parent or guardian information for the purposes of determining residency. Your response will sion to college.

Must select one of the two radio buttons.

Response Options:

Pop-Up Help:	If any of the hyperlinks in the Question Text is clicked, a pop-up is displayed with the following text:
	<b>Parent</b> : For the purposes of this college application, your parent is a natural or adoptive mother or father with whom you live and/or who provides your support, care, and control. If you have two parents, you can enter the name of either one.
	<b>Guardian</b> : For the purposes of this college application, your guardian is a person other than a parent who has been legally appointed to provide your support, care, and control. If you have two guardians, you can enter the name of either one.
	<b>Emancipated</b> : Being emancipated means that you have been legally released from the care and control of parent(s) and/or guardian(s), and are now responsible for your own care and control.
	To be considered legally emancipated for the purposes of this college application, you must have received a declaration of emancipation from a California court, or have been legally emancipated in another U.S. state.
	<b>Self-Supporting</b> : You are considered to be self-supporting if you do not receive any financial support from a parent or legal guardian in the year leading up to the start of the term for which you are applying.
	Financial support you may receive from colleges, institutions, or individuals who are not your parent or legal guardian does not affect whether you are considered self-supporting.
	Court-Ordered Foster Care: You have been in foster care if you were removed from your biological family through an order by a court, which can include placement with foster parents, in a group home, or with relatives/extended family members. If you were living with relatives you must have been placed through the foster care system by an order of the court.
	Foster Care includes, but is not limited to, placement in out-of-home care under the supervision of the Juvenile Probation Department. As long as you were placed within the foster care system by order of a court, you were in foster care. Having a legal guardian does not necessarily mean that you have been in foster care. If you need assistance with determining whether you were in foster care, you can contact the California Foster Care Ombudsman's office at (877) 846-1602 or <a href="mailto:fosteryouthhelp@dss.ca.gov">fosteryouthhelp@dss.ca.gov</a>
Field Error Check:	None
Page Error Check:	Required selection; else error message, "You must select one of the options related to your parent or guardian status."
Notes:	This question determines whether someone who will be under 19 on RDD is subject to care and control of guardian for purposes of determining residency. For residency purposes (unlike in general law), a minor is defined as someone under 19 years of age.
Data Element:	dependent_status
Revision Log:	

# **Parent/Guardian Name: First**

Data Element:	pg_firstname
Description:	Applicant's response to conditional question for Parent/Guardian First Name
Format, Length:	varchar, 20
Values:	Text string up to 20 characters
Allows Null:	Yes
Default:	None
Usage:	
Notes:	personal_info table
Xap Field:	Guardian/Parent name - first
Revision Log:	~~
Question Text:	First Name [textbox]
Conditions:	Only displayed if previous response indicates the person is under 19 and not independent.
Additional Text:	
Response Options:	Text string
Hover Help:	Enter the first name of one parent or guardian. If you have two parents or guardians, you can choose either one.
Pop-Up Help:	
Field Error Check:	None
Page Error Check:	None: optional response

Notes:	
Data Element:	personal_info: pg_firstname

# **Parent/Guardian Name: Last**

Data Element:	pg_lastname
	102
Description:	Applicant's response to conditional question for Parent/Guardian Last Name
Format, Length:	varchar, 25
Values:	Text string up to 25 characters
Allows Null:	Yes
Default:	None
Usage:	
Notes:	pesronal_info table
Xap Field:	Guardian/Parent name - last
Revision Log:	~~
Question Text:	Last Name [textbox]
Conditions:	Only displayed if previous response indicates the person is under 19 and not independent.
Additional Text:	
Response Options:	Text string
Hover Help:	Enter the last name of one parent or guardian. If you have two parents or guardians, you can choose either one.
Pop-Up Help:	

Field Error Check:	None
Page Error Check:	Required response; else error message, "You must provide the last name of your parent or guardian."
Notes:	
Data Element:	personal_info: pg_lastname

# **Parent/Guardian Relationship**

2 . 51 .	
Data Element:	pg_rel
Description:	Applicant's response to conditional question for Parent/Guardian Relationship
Format, Length:	bpchar, 1
Values:	M = Mother
	F = Father
	G = Guardian
	Null = No response (question not asked)
Allows Null:	Yes
Default:	None
Usage:	
Notes:	personal_info table
Xap Field:	guardianOrParentRelation
Revision Log:	~~
Question Text:	Relationship [menu]
Conditions:	Only displayed if previous response indicates 'I am under the care and control of a parent or guardian'.
Additional Text:	
Response Options:	M = Mother F = Father
	G = Guardian
Field Error Check:	None

Page Error Check:	Required selection; else error message, "You must specify the relation of your parent or guardian to you."
Notes:	
Data Element:	personal_info: pg_rel

# **Parent/Guardian Education Level**

Data Element:	pg1_edu
Description:	Applicant's response to question about Parent/Guardian 1 Education Level.
Format, Length:	bpchar, 1
Values:	1 = Grade 9 or less
	2 = Some high school; did not graduate
	3 = High school graduate (diploma, GED, or equivalent)
	4 = Some college credit; no degree
	5 = Associate's degree (for example: AA, AS)
	6 = Bachelor's degree (for example: BA, BS
	7 = Graduate degree (Master's, Ph.D., or professional degree beyond Bachelor's)
	X = Unknown
	Y = No parent or guardian raised me
Allows Null:	No
Default:	None
Usage:	Required field. Part of MIS SG09 (position 1)
Notes:	This element could be removed from the database, as long as pg_edu_mis is properly populated.
	personal_info table
Xap Field:	edLevelParentGuardian1
Revision Log:	~~
Question Text:	Regardless of your age, please indicate the education levels of the parents and/or guardians who raised you. Parent or guardian 1 [menu]
Conditions:	Always

Additional Text:	
Response Options:	1 = Grade 9 or less
	2 = Some high school; did not graduate
	3 = High school graduate (diploma, GED, or equivalent)
	4 = Some college credit; no degree
	5 = Associate's degree (for example: AA, AS)
	6 = Bachelor's degree (for example: BA, BS
	7 = Graduate degree (Master's, Ph.D., or professional degree beyond Bachelor's)
	X = Unknown
	Y = No parent or guardian raised me
Pop-Up Help:	Regardless of your age, please indicate the education levels of the parents and/or guardians who raised you.
	For the two parents, other family members, and/or guardians who in your belief played the largest roles in raising you, please indicate the highest level of education that you believe each attained.
	If you do not know a parent's or guardian's highest education level, please select "Unknown".
	If you were raised by just one parent or guardian, select "No second parent or guardian raised me" for the second question.
	If you were not raised by parent(s) or guardian(s), select "No parent or guardian raised me" for the first question, and select "No second parent or guardian raised me" for the second question.
	This data will be used for statistical purposes only, as an important factor for college funding and for the analysis of programs and policies. It will not be used in regard to your application for admission or any other aspect of your personal education.
Field Error Check:	None
Page Error Check:	Required selection; else error message, "You must select an Education Level for Parent/Guardian 1."
Notes:	Correlates to MIS SG09, position 1 (added to MIS reporting as of Summer
2011).	
Data Element:	personal_info: pg1_edu
Revision Log:	~~

# Parent/Guardian 2 Education Level

	Demographic Information	
Data Element:	pg2_edu	
Description:	Applicant's response to question about Parent/Guardian 2 Education Level.	
Format, Length:	bpchar, 1	
Values:	1 = Grade 9 or less	
	2 = Some high school; did not graduate	
	3 = High school graduate (diploma, GED, or equivalent)	
	4 = Some college credit; no degree	
	5 = Associate's degree (for example: AA, AS)	
	6 = Bachelor's degree (for example: BA, BS	
	7 = Graduate degree (Master's, Ph.D., or professional degree beyond Bachelor's)	
	X = Unknown	
	Y = No parent or guardian raised me	
Allows Null:	No	
Default:	None	
Usage:	Required field. Part of MIS SG09 (position 2)	
Notes:	This element could be removed from the database, as long as pg_edu_mis is properly populated.	
	personal_info table	
Xap Field:	edLevelParentGuardian2	
Revision Log:	~~	
Question Text:	Parent or guardian 2 [menu]	
Conditions:	Always	
Additional Text:		

Response Options:	1 = Grade 9 or less
	2 = Some high school; did not graduate
	3 = High school graduate (diploma, GED, or equivalent)
	4 = Some college credit; no degree
	5 = Associate's degree (for example: AA, AS)
	6 = Bachelor's degree (for example: BA, BS
	7 = Graduate degree (Master's, Ph.D., or professional degree beyond Bachelor's)
	X = Unknown
	Y = No parent or guardian raised me
Field Error Check:	None
Page Error Check:	Required selection; else error message, "You must select an Education Level for Parent/Guardian 2."
Notes:	Correlates to MIS SG09, position 2 (added to MIS reporting as of Summer 2011).
Data Element:	personal_info: pg2_edu
Revision Log:	~~

#### **Parent/Guardian Education Level: MIS**

Data Element:	pg_edu_mis
Description:	Concatenation of applicant's responses to questions about Parent/Guardian Education Level.
Format, Length:	bpchar, 2
Values:	First character = pg1_edu
	Second character = pg2_edu
Allows Null:	No
Default:	None
Usage:	Correlates to MIS SG09

Notes:	This field was added to MIS reporting as of Summer 2011.  personal_info table
Xap Field:	
Revision Log:	~~

#### Race/Ethnicity

Data Element:	race_ethnic (CCCApply Standard) race_ethnicity (International)
	race_ettimoty (international)
Description:	Combination of responses to legacy Hispanic/Latino question and ethnicities, and all original race groups and ethnicity values only, as per MIS (SB29) reporting requirements.
	bpchar, 22
Format, Length:	No changes were made to this format (2018), it was intentionally left unchanged. Null is allowed in first character position to represent Hispanic/Latino question response.
	Example Format: XNYNNNNNNNNNNNNNNNNNNNNNNNNNNNNNNNNNNN
	Maximum Expected Width: 22 characters (22 character long string)
Values:	See Table
Allows Null:	No
Default:	None
Usage:	Correlates to MIS SB29.
	Ethnicity is used primarily by agencies affiliated with state reporting and evaluation of educational programs.
	This set of questions/data was based on specifications by the U.S. Dept. of Education in effect for all applicants beginning with the Summer 2009 term.
Notes:	(2018) This field is intentionally left unchanged for MIS SB29 reporting purposes.
	Ethnicity is sensitive information, protected by federal law and the Office of Civil Rights.  Any change to the text, prompt, access, or transmission of this data item must be approved by the Legal Counsel of the CCC Chancellor's Office and the Office of Civil Rights.
	This information may not be provided to staff in the capacity of making a decision to admit an applicant until after the applicant is admitted—that is, uniformly enabled to register for classes.
	The basic two-question format, the Hispanic ethnicity and race categories, and certain other aspects such as not requiring responses are IPEDS requirements. Any changes to race groups (categories) or ethnicities (sub-categories) implemented in the 2018

	implementation will map back to th Office (data element SB29).	e original values specified by MIS at the Chancellor's
		ity implementation 2018 (v.6.3.0), colleges should originally formatted to comply with the legacy MIS
	_	on Systems Division, SB29 will be revised to align with Fall 2019. All the new Ethnicities added in December ew field <race_ethnic_full></race_ethnic_full>
Revision Log:	Layout revised in December 2018. [	Data values and format intentionally left unchanged.
Char	Race/Ethnicity	Values
1	Hispanic, Latino	'Are you Hispanic / Latino?' radio button format: 'Y' if 'Yes'; 'N' if 'No'; otherwise 'X'
2	Mexican, Mexican-American, Chicano	'Y' if box is checked; otherwise 'N'
3	Central American	'Y' if box is checked; otherwise 'N'
4	South American	'Y' if box is checked; otherwise 'N'
5	Hispanic Other	'Y' if box is checked; otherwise 'N'
6	Asian Indian	'Y' if box is checked; otherwise 'N'
7	Asian Chinese	'Y' if box is checked; otherwise 'N'
8	Asian Japanese	'Y' if box is checked; otherwise 'N'
9	Asian Korean	'Y' if box is checked; otherwise 'N'
10	Asian Laotian	'Y' if box is checked; otherwise 'N'
11	Asian Cambodian	'Y' if box is checked; otherwise 'N'
12	Asian Vietnamese	'Y' if box is checked; otherwise 'N'
13	Asian Filipino	'Y' if box is checked; otherwise 'N'
14	Asian Other	'Y' if box is checked; otherwise 'N'
15	Black or African American	'Y' if box is checked; otherwise 'N'
16	American Indian / Alaskan Native	'Y' if box is checked; otherwise 'N'
17	Pacific Islander Guamanian	'Y' if box is checked; otherwise 'N'
18	Pacific Islander Hawaiian	'Y' if box is checked; otherwise 'N'
19	Pacific Islander Samoan	'Y' if box is checked; otherwise 'N'
20	Pacific Islander Other	'Y' if box is checked; otherwise 'N'

21	White	'Y' if box is checked; otherwise 'N'

#### **Hispanic/Latino**

Data Element:	hispanic
Description:	Applicant's response to 'Are you Hispanic or Latino?'
Format, Length:	boolean, 1
Values:	1 = True/Yes, 0 = False/No
	If Null, the value will appear as blank in the downloads and Report Center.
Allows Null:	Yes (see above)
Default:	None
Usage:	New 12.07.18: This element 'hispanic' and "race_group' are used to derive 'race_ethnic" (Apply) and 'race_ethnicity' (International), which is still used for MIS (SB29) reporting.
	NOTE: MIS will update SB29 to match new configuration in Fall 2019.
Notes:	Ethnicity is sensitive information, protected by federal law and the Office of Civil Rights. Any change to the text, prompt, access, or transmission of this data item must be approved by the Legal Counsel of the CCC Chancellor's Office and the Office of Civil Rights.
	This information may not be provided to staff in the capacity of making a decision to admit an applicant until after the applicant is admitted—that is, uniformly enabled to register for classes.
Revision Log:	Layout revised in December 2018. Data values and format intentionally left unchanged.
Onscreen Question Text:	Are you Hispanic or Latino?
Text.	Yes [radio button, clearable] No [radio button, clearable]
Conditions:	Always
Additional Text:	"Per U.S. Department of Education guidelines, colleges are required to collect this racial and ethnic data.
	Check the box below if you identify as Hispanic or Latino. If you indicate that you are Hispanic or Latino, you will have the option to select more specific ancestry groups."
Response Options:	Yes or No or X = No response
Pop-Up Help:	None
Field Error Check:	None
Page Error Check:	None; optional response per IPEDS and CCCCO.

Notes:	Ethnicity is sensitive information, protected by federal law and the Office of Civil Rights. Any change to the text, prompt, access, or transmission of this data item must be approved by the Legal Counsel of the CCC Chancellor's Office and the Office of Civil Rights.
	This information may not be provided to staff in the capacity of making a decision to admit an applicant until after the applicant is admitted—that is, uniformly enabled to register for classes.
Data Element:	hispanic

#### **Race Group**

Data Element:	race_group
Description:	Legacy data field indicating the combination of original (pre-2018) Race Group (categories) and Ethnicity (subcategories) responses to all questions except 'Are you Hispanic or Latino?'
Format, Length:	Varchar, 80 characters (unchanged) (20 * 2 character long values + 19 commas + 19 spaces + 2 surrounding quote marks for CSV delimiting in the output format)
	Database stores as text string
	<b>Example Format</b> : "04, 05, 08, 09, 14, 15, 17, 19, 20, 21"
	(Note: International: "04,05,08,09,14,15,17,19,20,21" (note lack of spaces for Intl))
	Notes: No changes, this field was intentionally left unchanged
Values:	String of combined original (pre-2018) codes are stored only, delimited by comma and spaces between each code.
	02 = Mexican, Mexican-American, Chicano
	03 = Central American
	04 = South American
	05 = Hispanic: Other
	06 = Asian: Indian
	07 = Asian: Chinese
	08 = Asian: Japanese
	09 = Asian: Korean
	10 = Asian: Laotian
	11 = Asian: Cambodian
	12 = Asian: Vietnamese 13 = Asian: Filipino
	14 = Asian: Other
	15 = Black or African American
	16 = American Indian / Alaskan Native
	17 = Pacific Islander: Guamanian
	18 = Pacific Islander: Hawaiian
	19 = Pacific Islander: Samoan
	20 = Pacific Islander: Other
	21 = White

	In order to keep this field unchanged from its original format (pre-2018) ONLY the original race and ethnicities values are stored in this field in the database.
Allows Null:	Yes
Default:	None
Usage:	This data element continues to store the original (legacy) race and ethnicity values only, including Hispanic/Latino, for compliance with historical MIS reporting requirements.
	No changes made during the 2018 implementation; this field was intentionally left unchanged.
Notes:	Ethnicity is sensitive information, protected by federal law and the Office of Civil Rights. Any change to the text, prompt, access, or transmission of this data item must be approved by the Legal Counsel of the CCC Chancellor's Office and the Office of Civil Rights.
	This information may not be provided to staff in the capacity of making a decision to admit an applicant until after the applicant is admitted—that is, uniformly enabled to register for classes.
	The basic two-question format, the Hispanic ethnicity and race categories, and certain other aspects such as not requiring responses are IPEDS requirements.
Revision Log:	Layout revised in December 2018. Data values and format intentionally left unchanged.
2018 Onscreen Question Text Only:	"Check all of the ethnicity and ancestry groups that you identify with. When you select a major ethnicity group, you will have the option to select more specific ancestry groups. Select all that apply."
	[checkbox] Asian [checkbox] American Indian or Alaska Native [checkbox] Black or African American [checkbox] Native Hawaiian or Other Pacific Islander [checkbox] Middle Eastern or North African [checkbox] White
Conditions:	Always
Response Options	Any combination of the following (legacy) checkboxes can be checked, from none to all.
Stored Only:	Mexican, Mexican-American, Chicano (2018: displayed as subcategory under Hispanic/Latino)
	Central American (2018: displayed as subcategory under Hispanic/Latino)
	South American (2018: displayed as subcategory under Hispanic/Latino)
	Hispanic Other (2018: displayed as subcategory under Hispanic/Latino)
	Asian Indian (2018: displayed as subcategory under Asian race group)
	Asian Chinese (2018: displayed as subcategory under Asian race group)
	Asian Japanese (2018: displayed as subcategory under Asian race group)
	Asian Korean (2018: displayed as subcategory under Asian race group)
	Asian Laotian (2018: displayed as subcategory under Asian race group)
	Asian Cambodian (2018: displayed as subcategory under Asian race group)
	Asian: Vietnamese (2018: displayed as subcategory under Asian race group)

	· · · · · · · · · · · · · · · · · · ·
	Asian: Filipino (2018: displayed as subcategory under Asian race group)
	Asian: Other (2018: displayed as subcategory under Asian race group)
	Black or African American (2018: displayed as same race group category)
	American Indian / Alaskan Native (2018: displayed as same race group category)
	Pacific Islander: Guamanian (2018: displayed as subcategory under Native Hawaiian or Other Pacific Islander)
	Pacific Islander: Hawaiian (2018: displayed as subcategory under Native Hawaiian or Other Pacific Islander)
	Pacific Islander: Samoan (2018: displayed as subcategory under Native Hawaiian or Other Pacific Islander)
	Pacific Islander: Other (2018: displayed as subcategory under Native Hawaiian or Other Pacific Islander)
	White (2018: displayed as same race group category)
Field Error Check:	None
Page Error Check:	None; optional response per IPEDS and CCCCO.
Notes:	This field left intentionally unchanged (2018). See note for Hispanic/Latino (previous table).
Data Element:	race_group

#### **Race & Ethnicity Full**

Data Element:	race_ethnic_full
Description:	New data field added in 2018 to collect full combination of all responses of all new race groups and ethnicities (subcategories) values in 2018 implementation.
Format, Length:	Stores CSV separated values of all selected onscreen checkbox responses of new 2018 race groups (categories) and ethnicities (subcategories).
	Maximum Expected Width: 805 characters (201 * 3 character long values + 200 commas + 2 surrounding quote marks for CSV delimiting in the output format)
	Example Format: "100,101,117,118,200,205,08,09,500,15,600,601,17,19,602,700,701,713,800,802,803"
Values:	String of all new 2018 expanded race group and ethnicity-ancestry checkbox values that are checked, delimited by commas with no spaces between each code.
	See table breakdown of full 2018 race & ethnicity names and values below.
Allows Null:	Yes
Default:	None
Usage:	New data field added in 2018 to collect full combination of all responses of all new race groups and ethnicities (subcategories) values added in Ethnicity-Ancestry Expansion of 2018.
	Does not align to current MIS data elements. Used for research and student equity purposes.
Onscreen 2018 Question Text:	"Check all of the ethnicity and ancestry groups that you identify with. When you select a major ethnicity group, you will have the option to select more specific ancestry groups. Select all that apply."
Conditions:	Always
	See full list of 2018 race group (categories) and ethnicity-ancestry (sub-categories) checkboxes / response options in table below.
Response Options:	There are a total of 194 possible values for the data field.
	Any combination of checkboxes can be checked, from none to all.
Field Error Check:	None
Page Error Check:	None; optional response per IPEDS and CCCCO.
Legal Notes:	Ethnicity is sensitive information, protected by federal law and the Office of Civil Rights. Any change to the text, prompt, access, or transmission of this data item must be approved by the Legal Counsel of the CCC Chancellor's Office and the Office of Civil Rights.

	This information may not be provided to staff in the capacity of making a decision to admit an applicant until after the applicant is admitted—that is, uniformly enabled to register for classes.
	New data field added to collect all new race groups (categories) and ethnicities (subcategories) as part of the Ethnicity-Ancestry Expansion of 2018.
Field Notes:	There are a total of 194 possible values for the data field.  Each race group contains one or more ethnicities, which are displayed as checkboxes when selected by a respondent.
Revision Log:	New 12.07.18 (v.6.3.0)
Data Element:	race_ethnic_full

#### Table: Breakdown of Race & Ethnicity Full Names and Values

Legacy Race Group Names (race_group)	Legacy Race Group Values (race_group	New Race Group Values in Race Ethnicity FULL (race_ethnic_full)	NEW Ethnicity Names & Values in <i>Race Ethnicity FULL</i> (race_ethnic_full)
Hispanic or Latino	01	100	
Mexican, Mexican- American, Chicano	02		Mexican - New value = 111
Central American	03		Costa Rican - New value = 105 Guatemalan - New value = 109 Honduran - New value = 110 Nicaraguan - New value = 112 Panamanian - New value = 113 Salvadoran - New value = 116
South American	04		Argentinean - New value = 101  Bolivian - New value = 102  Chilean - New value = 103  Colombian - New value = 104  Ecuadorian - New value = 108  Peruvian - New value = 114  Venezuelan - New value = 118
Hispanic, Other	05		Cuban - New value = 106 (Dominican Republic) - New value = 107 Puerto Rican - New value = 115 Spanish - New value = 117 Other Hispanic / Latino - New value = 119
Asian		200	(This is a new Race Group)
Asian: Indian	06		Afghan - New value = 201  Bangladeshi - New value = 202  Burmese/Myanmar - New value = 203  Indian – (Stays = 06)  Pakistani - New value = 206  Sri Lankan - New value = 207

	4	1	
Asian: Chinese	07		Chinese - (Stays = 07)
Asian: Japanese	08		Japanese - (Stays = 08)
Asian: Korean	09		Korean - (Stays = 09)
Asian: Laotian	10		Laotian - (Stays = 10)
Asian: Cambodian	11		Cambodian - (Stays = 11)
Asian: Vietnamese	12		Vietnamese - (Stays = 12)
Asian: Filipino	13		Filipino - (Stays = 13)
Asian: Other	14		Hmong - New value = 204 Indonesian - New value = 205 Other Asian - (Stays = 14) Taiwanese - New value = 208 Thai - New value = 209
American Indian or Alaska Native	16	300	
All of the Native American			Agua Caliente Band of Cahuilla Indians - New value = 301
Indian / Alaskan Native Tribes & Nations will map			Alturas Indian Rancheria - New value = 302
back to value = "16"			Augustine of Cahuilla - New value = 303
			Aztec or Mixtec - New value = 304
			Bear River Rohnerville - New value = 305
			Berry Creek Ranch Maidu - New value = 306
			Big Lagoon Rancheria - New value = 307
			Big Pine Band Paiute - New value = 308
			Big Sandy Rancheria - New value = 309
			Big Valley Pomo Indians - New value = 310
			Bishop Pauite Tribe - New value = 311
			Blue Lake Rancheria - New value = 312
			Bridgeport Indian Colony - New value = 313
			Buena Vista of Me-Wuk - New value = 314
			Cabazon Band Indians - New value = 315
			Cachil DeHe Band of Wintun Indians - New value = 316
			Cahuilla Band of Mission Indians - New value = 317
			Cahto Indian Tribe Laytonville Rancheria - New value = 318
			California Valley Miwok Tribe - New value = 319
			Campo Band of Diegueño Mission Indians - New value = 320
			Capitan Grande of Diegueño Mission - New value = 321
			Cedarville Rancheria - New value = 322
			Chemehuevi Indian Tribe Reservation - New value = 323
			Cher-Ae Heights Indian Trinidad Rancheria - New value = 324
			Cherokee - New value = 325
			Chicken Ranch Rancheria of Me-Wuk - New value = 326
			Chippewa - New value = 327
			Cloverdale Rancheria of Pomo of California - New value = 328
			Cold Springs of Mono Indians of California - New value = 329
			Colorado River Indian Tribes (AZ and CA) - New value = 330

Cortina Indian Ranch of Wintun Indians - New value = 331 Coyote Valley Band of Pomo Indians of CA - New value = 332 Death Valley Timbi-Sha Shoshone Tribe - New value = 333 Dry Creek Rancheria of Pomo Indians - New value = 334 Elem Indian Colony of Pomo Sulphur Bank - New value = 335 Elk Valley Rancheria - New value = 336 Enterprise Rancheria of Maidu of Calif - New value = 337 Ewiiaapaayp Band of Kumeyaay Indians - New value = 338 Federated Indians of Graton Rancheria - New value = 339 Fort Bidwell Indian Community of CA – New value = 340 Ft Independence Indian Comm of Paiute - New value = 341 Fort Mojave Indian Tribe (AZ, CA, and NV) - New value = 342 Greenville Rancheria - New value = 343 Grindstone Indians Wintun-Wailaki of CA - New value = 344 Guidiville Rancheria of California - New value = 345 Habematolel Pomo of Upper Lake - New value = 346 Hoopa Valley Tribe - New value = 347 Hopland Band of Pomo Indians - New value = 348 Inaja Band of Diegueño Mission - New value = 349 Ione Band of Miwok Indians of California - New value = 350 Jackson Band of Miwuk Indians - New value = 351 Jamul Indian Village of California - New value = 352 Karuk Tribe - New value = 353 Kashia Band of Pomo of Stewart's Point - New value = 354 Koi Nation of Northern California - New value = 355 La Jolla Band of Luiseño Indians - New value = 356 La Posta Band of Diegueño Mission - New value = 357 Lone Pine Paiute-Shoshone Tribe - New value = 358 Los Coyotes of Cahuilla & Cupeno Indians - New value = 359 Lytton Rancheria of California - New value = 360 Manchester Band of Pomo Indians - New value = 361 Manzanita Band of Diegueño Mission - New value = 362 Mechoopda Indian Tribe of Chico - New value = 363 Mesa Grande Band of Diegueño Mission - New value = 364 Middletown Rancheria of Pomo Indians CA - New value = 365 Mooretown Rancheria of Maidu Indians - New value = 366 Morongo Band of Cahuilla Mission Indians - New value = 367 Navajo - New value = 368 Northfork Rancheria of Mono Indians - New value = 369 Pala Band of Luiseño Mission Indians - New value = 370 Paskenta Band of Nomlaki Indians of CA - New value = 371 Pauma Band of Luiseño Mission Indians - New value = 372 Pechanga Band of Luiseño Mission Indians - New value = 373 Picayune Rancheria of Chukchansi Indians - New value = 374 Pinoleville Pomo Nation - New value = 375 Pit River Tribe - New value = 376

Note: All of the following ethnicity responses will	15		African American - (Stays = 15)
Black or African American	15	500	
			Other Alaska Native - New value = 419
			Other American Indian - New value = 418
			Zapotec - New value = 417
			Yurok Tribe of the Yurok Reservation - New value = 416
			Yocha Dehe Wintun Nation - New value = 415
			Witton Rancheria - New Value - 415 Wiyot Tribe (formerly the Table Bluff) - New Value = 414
			Washoe Tribe ((California and Nevada) - New value = 412 Wilton Rancheria - New value = 413
			Utu Utu Gwaitu Paiute Tribe Benton Paiute - New value = 411
			Upper Lake Band of Pomo Indians - New value = 410
			United Auburn Indian of the Auburn - New value = 409
			Twenty-Nine Palms Band of Mission - New value = 408
			Tuolumne Band of Me-Wuk Indians - New value = 407
			Tule River Indian Tribe of the Tule River - New value = 406
			Torres-Martinez Desert Cahuilla Indians - New value = 405
			Tolowa Dee-ni' Nation - New value = 404
			Tejon Indian Tribe - New value = 403
			Table Mountain Rancheria of California - New value = 402
			Sycuan Band of the Kumeyaay Nation - New value = 401
			Susanville Indian Rancheria - New value = 399
			Soboba Band of Luiseño Indians - New value = 398
			Sioux - New value = 397
			Shingle Springs Band of Miwok Indians - New value = 396
			Sherwood Valley Rancheria of Pomo - New value = 395
			Sheep Ranch of Me-Wuk Indians - New value = 394
			Scotts Valley Band of Pomo Indians of CA - New value = 393
			Lipay Nation of Santa Ysabel - New value = 392
			Santa Ynez Band of Chumash Mission - New value = 391
			Santa Rosa Band of Cahuilla Indians) - New value = 390
			Santa Rosa Indian Community - New value = 389
			San Pasqual Band of Diegueño Mission - New value = 388
			San Manual Band Serrano Mission Indians - New value = 387
			Round Valley Indian Tribes, Round Valley - New value = 386
			Robinson Rancheria - New value = 385
			Rincon Band of Luiseño Mission Indians - New value = 384
			Resighini Rancheria - New value = 383
			Redwood Valley Little River Band of Pomo - New value = 382
			Redding Rancheria - New value = 381
			Ramona Band of Cahuilla - New value = 380
			Quechan Tribe of the Fort Yuma Indian - New value = 379
			Quartz Valley Indian Community - New value = 378
			Potter Valley Tribe - New value = 377

map back to the legacy value for "Black or African			Subsaharan African: Ethiopian - New value = 501
American" = 15			Subsaharan African: Kenyan - New value = 502
			Subsaharan African: Nigerian - New value = 503
			Subsaharan African: Somali - New value = 504
			Subsaharan African: South African - New value = 505
			Subsaharan African: Other Subsaharan - New value = 506
			West Indian: Belizean - New value = 507
			West Indian: Haitian - New value = 508
			West Indian: Jamaican - New value = 509 West Indian: Other West Indian - New value = 510
Native Herreiten en		600	
Native Hawaiian or Other Pacific Islander		600	(This is a new Race Group)
Pacific Islander: Guamanian	17		Guamanian or Chamorro - (Stays = 17)
Pacific Islander: Hawaiian	18		Native Hawaiian - (Stays = 18)
Pacific Islander: Samoan	19		Samoan - (Stays = 19)
			Tongan - New value = 602
Pacific Islander: Other	20		Fijian - New value = 601
			Other Pacific Islander - (Stays = 20)
Middle Eastern or North African		700	(This is a new Race Group)
Note: All of these new			Assyrian, Syriac or Chaldean - New value = 701
ethnicity responses will be			Egyptian - New value = 702
mapped to the legacy value for "White" = 21			Iranian or Persian - New value = 703
for write = 21			Iraqi - New value = 704
			Israeli - New value = 705
			Jordanian - New value = 706
			Lebanese - New value = 707
			Moroccan - New value = 708
			Palestinian - New value = 709
			Syrian - New value = 710  Turkish - New value = 711
			Other Middle Eastern - New value = 712
			Other North African - New value = 713
			7.20
White	21	800	
Note: All of these new			Armenian - New value = 801
ethnicity responses will be mapped to the legacy value			Australian - New value = 802
for "White" = 21			Basque - New value = 803
			British Isles (UK or Ireland) - New value = 804
			Canadian - New value = 805
			European - New value = 806
			Russian - New value = 807
			Ukrainian - New value = 808

The tables in this section show the fields that are populated from the Personal Information tab of the CCCApply standard application.

#### **Enrollment Status**

Data Element:	enroll_status	
Description:	Applicant's response to College Enrollment Status question	
Format, Length:	bpchar, 1	
Values:	1 = First-time student in college (after leaving high school)	
	2 = Transfer student from another college	
	3 = Returning student to this college after absent for a main term	
	Y = Enrolling in high school (or lower grade) and college at the same time	
Allows Null:	No	
Default:	None	
Usage:	Correlates to MIS SB15	
Notes:	education table	
Xap Field:	enrollmentStatusOneChar	
Revision Log:	March 2019	
Question Text:	As of <rdd>, I will have the following college enrollment status: [menu]</rdd>	
Conditions:	Always	
Additional Text: If a student is applying for a term that starts in May or June, then the College Enrollment Status and the High School Education labels have "as of 7/1/ <rdd year="">" listed.</rdd>		
Response Options:	1 = First-time student in college (after leaving high school)	
	2 = First time at this college; have attended another college	
	3 = Returning student to this college after absent for a main term	
	Y = Enrolling in high school (or lower grade) and college at the same time	
Pop-Up Help:	None	

confirmation box below. If it is not true, please correct your responses as necessary."
"I confirm that I previously attended college while in high school or lower grades."

Note: Per SB11, If student is 22 years or older at <RDD> they are prohibited from enrolling in high school or lower grade in California. Steering Committee approved request to remove the response option, "Enrolling in high school (or lower grade) and college at the

same time" from the drop down menu to minimize errors in classification.

#### \_\_\_\_\_I

**High School Education Level** 

Correlates to MIS SB15.

education: enroll status

Notes:

Data Element:

Data Element:	hs_edu_level		
Description:	Applicant's response to High School Education Level question		
Format, Length:	bpchar, 1		
Values:	3 = Received high school diploma from U.S. school 4 = Passed a high school equivalency test and received a certificate of high school equivalency 5 = Received a Certificate of California High School Proficiency 6 = Received a diploma/certificate of graduation from a Foreign secondary school 1 = Will be enrolled in high school (or lower grade) and college at the same time 2 = Currently enrolled in adult school 0 = Not a graduate of, and no longer enrolled in high school		
Allows Null:	No		

	·
Default:	None
Usage:	
Notes:	SB11, SB15
Xap Field:	highSchoolEdLevel
Revision Log:	~~
Question Text:	High School Education Level as of <rdd, 'july="" 1,="" if="" is="" june="" may="" or="" rddmonth="" rddyear'=""> [menu]</rdd,>
Conditions:	Always
	lent is applying for a term that starts in May or June, then the College Enrollment Status and on labels have "as of 7/1/ <rdd year="">" listed.</rdd>
Response Options:	3 = Received high school diploma from U.S. school 4 = Passed a high school equivalency test and received a certificate of high school equivalency 5 = Received a Certificate of California High School Proficiency 6 = Received a diploma/certificate of graduation from a Foreign secondary school 1 = Will be enrolled in high school (or lower grade) and college at the same time 2 = Currently enrolled in adult school 0 = Not a graduate of, and no longer enrolled in high school
Pop-Up Help:	
Field Error Check:	None
Page Error Check:	Required selection; else error message, "You must select your High School Education Level."
	If (RDD minus in high school (or lower grade) and college at the same time".
	If High School Education Level is 'Will be enrolled in high school (or lower grade) and college at the same time', then College Enrollment Status must be 'Enrolling in high school (or lower grade) and college at the same time'; else error message, "Your responses to the Enrollment Status and High School Education Level questions are contradictory. Please fix one or the other."
	If High School Education Level is "Enrolled in high school (or lower grades) and college at the same time", then Higher Education Level cannot be "Received an associate degree" or "Received a bachelor's degree or higher"; else error message, "Your responses to the High School Education Level and College Education Level questions are contradictory. Please fix one or the other."
Notes:	Relates to SB11.
	Note: If student is 22 years or older at <rdd> they are prohibited from enrolling in high school or lower grade in California. Steering Committee approved request to remove the response option, "Will be enrolled in high school (or lower grade) and college at the same time" from the drop down menu to minimize errors in classification.</rdd>
	education table

Data Element:	education: hs_edu_level

## **High School Completion Date**

Data Element:	hs_comp_date
Description:	Applicant's response to High School Completion Date question
Format, Length:	date, 10 (download format is yyyy-mm-dd)
Values:	Valid date
Allows Null:	Yes
Default:	None
Usage:	
Notes:	education table
Xap Field:	highSchoolCompletionDate
Revision Log:	~~
Question Text:	High School Completion Date Month Day Year [menu] [menu] [textbox] yyyy
Conditions:	Appears only if High School Education Level is one of the following:  3 = Received high school diploma from U.S. school  4 = Passed the GED, or received a High School Certificate of Equivalency  5 = Received a Certificate of California High School Proficiency  6 = Received a diploma/certificate of graduation from a Foreign secondary school
Additional Text:	"If unsure of the exact day, please estimate."
Response Options:	Valid date
Pop-Up Help:	None

Field Error Check:	Date must be before "July 1, RDDYear" if RDDmonth is May or June; else error message "Your High School Completion Date cannot be after 06/30/ <year of="" rdd="">. Please correct the completion date and/or your High School Education Level."</year>
	Year must be after 1900; else error message, "You must enter a 4-digit year after 1900."
	Day must be valid for month; else error message, "The day you selected is not valid for the month you selected."
	If mm/dd is February 29, year must be a leap year; else error message, "The day you selected is not valid for the year you entered."
Page Error Check:	Required selection; else error message, "You must specify your High School Completion Date. If unsure of the exact day, please estimate."
	Date must be after Date of Birth; else error message, "Your High School Completion Date cannot be before your date of birth; please correct."
	Date must be on or before RDD; else error message, "Your High School Completion Date cannot be after <rdd>. Please correct the date and/or your High School Education Level."</rdd>
	If term applied for starts in either May or June in the same year as the applicant's
	hs_comp_date, then the hs_comp_date must be before RDD or before July 1, 'RDDYear'; else error message: "Your High School Completion Date cannot be after <rdd>. Please correct the completion date and/or your High School Education Level."</rdd>
Notes:	The HS Completion date can be after the <current date="">, but should be before the Residency Determination Date <rdd>, which is the day before the Term start date <term:start_date>.</term:start_date></rdd></current>
	Each term has a unique <rdd>. The <rdd> is based on the term:start_date which is configured by the college in the Terms tab in the Administrator. The <rdd> appears in the question prompt text for all fields that are used in the Residency algorithm. High School students</rdd></rdd></rdd>
	Applying to a term that begins after they graduate (or equivalent) should be advised to read and understand the <rdd> carefully and answer questions according to that date and not the current date, which is a common oversight.</rdd>
Data Element:	education: hs_comp_date

## **Higher Education Level (College)**

Data Element:	higher_edu_level
Description:	Applicant's response to Higher Education Level question
Format, Length:	bpchar, 1

Values:	X = No degree 7 = Received an associate degree 8 = Received a bachelor's degree or higher Null = No response
Allows Null:	Yes
Default:	None
Usage:	
Notes:	
Xap Field:	higherEdLevel
Question Text:	College Education Level as of <rdd> [menu]</rdd>
Conditions:	Hidden by default;  Display if "College Enrollment Status" <enroll_status> is:  "2 = Transfer student from another college (Keep existing logic)" <i>OR</i>  "3 = Returning student to this college after absent for a main term" <i>OR</i>  "Y = Enrolling in high school (or lower grade) and college at the same time"  THEN DISPLAY and require a response.  ELSE do not display hidden college questions.</enroll_status>
Additional Text:	None
Response Options:	X = No degree 7 = Received an associate degree 8 = Received a bachelor's degree or higher <null> No response</null>
Pop-Up Help:	None
Field Error Check:	None
Page Error Check:	Optional response.  May not specify a lower education level than any Degree Type indicated in the 'Colleges Attended' section; else error message, "The Higher Education Level you selected is not consistent with the Degree(s) you specified for Colleges Attended; please fix one or the other."
Notes:	Higher Ed Level can specify a higher degree than the highest "Degree" type at a College Attended because the degree might be from a college not listed. education table

Data Element:	education: higher_edu_level

#### **Higher Education Completion Date**

Data Element:	higher_comp_date
Description:	Applicant's response to Higher Ed Degree Date question
Format, Length:	date, 10 (yyyy-mm-dd format in download)
Values:	Valid date
Allows Null:	Yes
Default:	None
Usage:	
Notes:	education table
Xap Field:	higherEdCompletionDate
Revision Log:	~~
Question Text:	College Degree Date  Month Day Year  [menu] [menu] [textbox] yyyy
Conditions:	Appears only if Higher Education Level is one of the following: Received an associate degree Received a bachelor's degree or higher
Additional Text:	"If unsure of the exact day, please estimate."
Response Options:	Valid date
Pop-Up Help:	None
Field Error Check:	Year must be after 1900; else error message, "You must enter a 4-digit year after 1900."  Day must be valid for month; else error message, "The day you selected is not valid for the month you selected."  If mm/dd is February 29, year must be a leap year; else error message, "The day you selected is not valid for the year you entered."

Page Error Check:	Required selection; else error message, "You must specify your College Degree Date. If unsure of the exact day, please estimate."
	Date must be after Date of Birth; else error message, "Your College Degree Date cannot be before your date of birth; please correct."
	Date must be before RDD; else error message, "Your College Degree Date cannot be after <rdd>. Please correct the date and/or your Higher Education Level."</rdd>
	Cannot be before High School Completion Date; else error message, "Your High School Completion Date cannot be after your College Degree Date.
	Please fix the incorrect date."
Notes:	None
Data Element:	education: higher_comp_date

## **Highest Education Level**

Data Element:	highest_edu_level
Description:	Applicant highest education level, system-generated from Higher Education or High School Education responses.
Format, Length:	bpchar, 5
Values:	If higher_edu_level = 7 or = 8, then first character = higher_edu_level; else first character = hs_edu_level.  If higher_edu_level = 7 or = 8, then final four characters = yyyy from higher_comp_date; else final four characters = yyyy from hs_comp_date (0000 if null)
Allows Null:	No No
Default:	None
Usage:	Correlates to MIS SB11
Notes:	education table System-generated field (derived) between the High School Education Level and Higher Education Level (College) – whichever is highest.
Xap Field:	highestEdLevel
	highestEducationLevelYear
Revision Log:	~~

Data Element:	cahs_graduated
Description:	Applicant's response to Graduated from California High School question
Format, Length:	boolean, 1
Values:	1 = True/Yes
	0 = False/No
Allows Null:	No
Default:	None
Usage:	A factor in AB540 Waiver eligibility
Notes:	education table
Xap Field:	graduatedCAHS
Revision Log:	~~
Question Text:	Did you receive your diploma, GED, or certificate in California?
	Yes [radio button] No [radio button]
Conditions:	Appears only if High School Education Level is one of the following: Received high school diploma from U.S. school
	Passed the GED, or received a High School Certificate of Equivalency
Additional Text:	None
Response Options:	As shown in Question Text.
Pop-Up Help:	None
Field Error Check:	None

Page Error Check:	Required user response; else error message, "You must select Yes or No to specify whether or not you have received a diploma or certificate of completion from a California high school, or a California High School Certificate of Equivalency (GED)."
Notes:	Defaults to 'No' when question is not asked.  Automatically set this to 'Yes' when High School Ed level = 5.
Data Element:	education: cahs_graduated

#### **Attended California High School for Three Years**

Data Element:	cahs_3year
Description:	Applicant's response to Attended California High School for Three Years question
Format, Length:	boolean, 1
Values:	1 = True/Yes 0 = False/No
Allows Null:	No
Default:	None
Usage:	A factor in AB540 Waiver eligibility
Notes:	education table
Xap Field:	attendedCAHS3Years
Revision Log:	~~
Question Text:	Have you attended high school in California for three or more years?  Yes [radio button] No [radio button]
Conditions:	Always
Additional Text:	None

Response Options:	As shown in Question Text.
Pop-Up Help:	None
Field Error Check:	None
Page Error Check:	Required user response; else error message, "You must select Yes or No to specify whether or not you attended high school in California for three or more years."
Notes:	Used in AB540 Waiver algorithm.
	Home schooled students are not eligible for the AB540 exemption if instruction was provided by a tutor or other person (including the student's parents) who did not have a valid California teaching credential, or was not affiliated with a state approved home-schooling program.
	From CCCCO Legal Advisory 07-01: "Home schooling is instruction by a tutor or other person (including the student's parent) who does not have a valid California teaching credential.
	Local high schools are charged with determining whether to accept home schooling as valid attendance. Therefore, community college districts that are asked to consider home schooling as high school attendance for purposes of granting the exemption should confer with the public high school the student would have attended if not home schooled. If that high school accepts or would accept home schooling as valid high school attendance, the community college should also accept it for purposes of assessing whether the student can demonstrate three years of high school attendance."
Data Element:	education: cahs_3year

# **High School Attendance**

Data Element:	hs_attendance
Description:	Applicant's response to High School Attendance question
Format, Length:	smallint, 1
Values:	1 = Attended high school.
	2 = Was homeschooled in a registered homeschool organization?
	3 = Was independently homeschooled.
	4 = Did not attend high school and was not homeschooled.
Allows Null:	No
Default:	None
Usage:	

Notes:	education table
Xap Field:	notAttendHS
Revision Log:	~~
Question Text:	[radio button] I attended high school.  [radio button] I was homeschooled in a registered homeschool organization.  [radio button] I was independently homeschooled.  [radio button] I did not attend high school and was not homeschooled.
Conditions:	Always
Additional Text:	None
Response Options:	As shown in Question Text.
Pop-Up Help:	None
Field Error Check:	None
Page Error Check:	Required selection; else error message, "You must select one of the options under Last High School Attended."
	Must not be 'I did not attend high school' or 'I was homeschooled in a registered homeschool organization' or 'I was independently homeschooled' if High School Education Level is 'Received high school diploma from U.S. school' or 'Received a diploma/certificate of graduation from a Foreign secondary school'; else error message, "Your responses to the High School Education Level and High School Attendance questions are contradictory. Please fix one or the other."
	Must be 'I attended high school' or 'I was homeschooled in a registered homeschool
	organization' if Attended California High School for Three Years is 'Yes'; else error message, "One of your answers states that you attended a California high school for three years, but another states that you did not attend high school. Please fix these conflicting answers."
Notes:	Note: The data elements home_schooled and hs_not_attended are no longer used. They were replaced with hs_attendance.
Data Element:	education: hs_attendance

#### **High School Not Listed**

Data Element:	hs_not_listed
Description:	Indicates if the applicant clicked that their high school was not listed when searching for the high school. When this is true, it means the high school was entered manually.
Format, Length:	boolean

Values:	True = The high school not listed link was clicked
	False = The high school not listed link was not clicked.
Allows Null:	No
Default:	None
Usage:	
Notes:	education table
Xap Field:	N/A
Revision Log:	~~
Question Text:	[Link in the school list] My school is not in the list.
Conditions:	Appears if Country is United States.
Additional Text:	
Response Options:	
Pop-Up Help:	None
Field Error Check:	None
Page Error Check:	None
Notes:	Clicking this link will cause the high school name and city fields to open for manual entry.
Data Element:	education: hs_not_listed

# **Last High School Attended: Country**

Data Element:	hs_country
Description:	Applicant's response to question for Last High School Attended: Country
Format, Length:	bpchar, 2
Values:	ISO country code
Allows Null:	No
Default:	None

Usage:	Disables High School Finder if not US
Notes:	Defaults to US on application education table
Xap Field:	High sch 1 enrolled - country
Revision Log:	~~
Question Text:	Country [menu]
Conditions:	Appears if radio button for "I attended high school or a homeschool organization" is selected.
Additional Text:	None
Response Options:	Menu of countries per ISO, United States at top. Defaults to United States.
Pop-Up Help:	None
Field Error Check:	None
Page Error Check:	If High School Education Level is "3 - Received high school diploma from
	U.S. school", then Country must be U.S.; else error message, "The country of your Last High School Attended does not match your response to High School education level. Please fix one or the other."
	[Spanish: "El país de la última escuela secundaria a la que asististe no coincide con la respuesta que diste en relación con tu nivel de estudios secundarios. Favor de corregir una o la otra respuesta."]
	If High School Education Level is "6 - Received a diploma/certificate of graduation from a Foreign secondary school", then Country must not be U.S.; else error message, "The Country of your Last High School Attended does not match your response to High School education level. Please fix one or the other."
	[Spanish: "El país de la última escuela secundaria a la que asististe no coincide con la respuesta que diste en relación con tu nivel de estudios secundarios. Favor de corregir una o la otra respuesta."]
Notes:	This is a rare menu field that has a default selection.
Data Element:	education: hs_country

#### **Last High School Attended: State**

Data Element:	hs_state
Description:	Applicant's response to question for Last High School Attended: State
Format, Length:	bpchar, 2
Values:	USPS state code
Allows Null:	Yes, only if Country is not US
Default:	None
Usage:	
Notes:	Defaults to US on application
	education table
Xap Field:	High sch 1 enrolled - state
Revision Log:	~~
Question Text:	State [menu]
Conditions:	Appears if Country is United States.
Additional Text:	None
Response Options:	Menu of U.S. states, territories, etc., with California at top. Defaults to "Select a State".
Pop-Up Help:	None
Field Error Check:	None
Page Error Check:	Required. Error message is "Please select a state".
Notes:	None
Data Element:	education: hs_state

#### **Last High School Attended: City**

Data Element:	hs_city
Description:	Applicant's response to question for Last High School Attended: City
Format, Length:	varchar, 20

Values:	Text string up to 20 characters
Allows Null:	Yes
Default:	None
Usage:	
Notes:	Can come from High School Finder or from applicant entry education table
Xap Field:	High sch 1 enrolled - city
Revision Log:	~~
Question Text:	User is prompted to enter their high school and/or city in the school search box.  "Enter the name or city of your high school or homeschool organization. Then make a selection from the list."  The hs_city ("City" field) is populated from the school lookup table when the user selects a school from the list. If the user clicks "My school is not in the list,", then the user free-form enters the city in the "City" field.
Conditions:	Appears if Country is United States, and hs_attendance is 1 = I attended high school or 2 = I was homeschooled in a registered homeschool organization.
Additional Text:	
Response Options:	None: populated by High School Finder.
Hover Help:	None
Pop-Up Help:	None
Field Error Check:	None
Page Error Check:	None
Notes:	
Data Element:	education: hs_city

#### **Last High School Attended: CDS Code**

Data Element:	hs_cds
Description:	High school's CDS code from High School Finder, or generic code if not from Finder
Format, Length:	bpchar, 6
Values:	
values.	Null if 'education: hs_name' is null
	If State is California: CDS code from High School Finder, else if there is no CDS code in Finder or if the school is entered manually, then 600050
	If Country is not US: 8XXXXX
	If Country is US but State is not California (whether the school is entered manually or found in the school table):
AL = 600010	NH = 600290
AK = 600020	NJ = 600300
AZ = 600030	NM = 600310
AR = 600040	NY = 600320
CO = 600060	NC = 600330
CT = 600070	ND = 600340
DE = 600080	NV = 600280
DC = 600510	OH = 600350
FL = 600090	OK = 600360
GA = 600100	OR = 600370
HI = 600110	PA = 600380
ID = 600120	RI = 600390
IL = 600130	SC = 600400
IN = 600140	SD = 600410
IA = 600150	TN = 600420
KS = 600160	TX = 600430
KY = 600170	UT = 600440
LA = 600180	VT = 600450
ME = 600190	VA = 600460
MD = 600200	WA = 600470
MA = 600210	WV = 600480
MI = 600220	WI = 600490
MN = 600230	WY = 600500

MS = 600240	AS = 600610
MO = 600250	CZ = 600770
MT = 600260	VI = 600890
NE = 600270	PR = 600810
	GU = 600650
Allows Null:	Yes
Default:	None
Notes:	education table
Xap Field:	highSchoolCDSCode1

## **Last High School Attended: Full CDS Code**

Data Element:	hs_cds_full
Description:	Full high school CDS code from CDE
Format, Length:	Character varying 14
Values:	Null if 'education: hs_name' is null
	If State is California: CDS code from High School Finder, else if there is no CDS code in Finder or if the school is entered manually, then 600050
	If Country is not US: 8XXXXX
	If Country is US but State is not California (whether the school is entered manually or found in the school table):
AL = 600010	NH = 600290
AK = 600020	NJ = 600300
AZ = 600030	NM = 600310
AR = 600040	NY = 600320
CO = 600060	NC = 600330
CT = 600070	ND = 600340
DE = 600080	NV = 600280
DC = 600510	OH = 600350
FL = 600090	OK = 600360

GA = 600100	OR = 600370
HI = 600110	PA = 600380
ID = 600120	RI = 600390
IL = 600130	SC = 600400
IN = 600140	SD = 600410
IA = 600150	TN = 600420
KS = 600160	TX = 600430
KY = 600170	UT = 600440
LA = 600180	VT = 600450
ME = 600190	VA = 600460
MD = 600200	WA = 600470
MA = 600210	WV = 600480
MI = 600220	WI = 600490
MN = 600230	WY = 600500
MS = 600240	AS = 600610 CZ = 600770
MO = 600250	VI = 600890
MT = 600260	PR = 600810
NE = 600270	GU = 600650
Allows Null:	Yes
Allows Null.	i es
Default:	None
Notes:	Added March 2017; Pulling from the same data source, but this will display and download the full 14-digit High School CDS code.

# **Last High School Attended: CEEB Code**

Data Element:	hs_ceeb
Description:	High school's CEEB code from High School Finder, if available
Format, Length:	bpchar, 7
Values:	CEEB code or null
Allows Null:	Yes
Default:	None
Usage:	
Notes:	education table

Xap Field:	High sch 1 enrolled - ceeb
Revision Log:	~~

#### **High School Transcript Information Section**

#### **General Requirements**

The technical specifications below are for OPTIONAL adoption and implementation of the *High School Transcript Information* section which will appear on the Education page. Colleges must opt-in to participate. If a college chooses to implement, the display of questions and logic must be turned on manually by the CCCApply development team.

Heading: High School Transcript Information

Onscreen Text: "College staff use this information to provide quidance. Your responses will not affect your admission to college."

Conditions for High School Transcript Information Section

The "High School Transcript Information" section will appear between the Last High School Attended and the College Education Level sections IF *either of the conditions below* are met, otherwise it does not display.

#### Condition 1:

Display "High School Transcript Information" section and "Have you completed the 11th grade?" question IF:

High School Education Level = "Will be enrolled in high school (or lower grade) and college at the same time"

AND

High school Country = United States

#### Condition 2:

Display "High School Transcript Information" section *and display* "Grade Point Average" question, but DO NOT display "Have you completed the 11<sup>th</sup> grade?" question *IF*:

High School Education Level is one of the following:

- Received high school diploma from US high school
- Passed a high school equivalency test
- Received a Certificate of California High School Proficiency;

AND

High School Completion Date is < 10 years from the RDD (high school completion/graduation is *less than* 10 years prior to the day before the first day of the selected Term).

AND

High School Country = United States

THEN, display "High School Transcript Information" section with Grade Point Average question always.

ELSE, DO NOT DISPLAY NEW SECTION or any section questions.

Data Element:	completed_eleventh_grade
Description:	Applicant's response to whether they have completed the 11 <sup>th</sup> grade in high school.
Format, Length:	Boolean
Values:	True
	False
Allows Null:	Yes
Default:	None
Usage:	Data collection for purposes of Common Assessment placement
Notes:	Appears in new section in Education table: High School Transcript Information; optional display in CCCApply. College must opt-in for section to display and to download data field.
Question Text:	"Have you completed the 11 <sup>th</sup> grade?"
Conditions:	ONLY display IF 1) High School Education Level = "Will be enrolled in high school (or lower grade) and college at the same time" AND 2) "hs_country = United States", ELSE do not display
Additional Text:	"College staff use this information to provide guidance. Your responses will not affect your admission to college."
Response Options:	Yes
	No
Pop-Up Help:	
Field Error Check:	
Page Error Check:	Required selection; else error message, "You must indicate if you have completed 11th grade or not."
Data Element:	education: completed_eleventh_grade

#### **Grade Point Average**

Data Element:	grade_point_average
Description:	Applicant's response to high school grade point average (GPA).
Format, Length:	Var char, 5
Values:	Text input

Allows Null:	Yes
Default:	None
Usage:	Data collection for purposes of Common Assessment placement
Notes:	Appears in new section in Education table: High School Transcript Information; optional display in CCCApply. College must opt-in for section to display and to download data field.
Question Text:	What was your unweighted high school GPA (grade point average)? Please enter a value between 0.00 and 4.00.
Conditions:	Always display "High School Transcript Information" section with Grade Point Average question IF either of the following conditions have been met:
	1) Have you completed 11 <sup>th</sup> grade? = Yes 2) High School Education Level is one of the following:  Received high school diploma from US high school Passed a high school equivalency test
	Received a Certificate of California High School Proficiency;
	AND  High School Completion Date is < 10 years from the RDD (High school completion date or equivalent is less than 10 years prior to the day before the start of the Term).
	AND
	High School Country <hs_country> is "United States"</hs_country>
	THEN, display with "High School Transcript Information" section; ELSE, DO NOT DISPLAY NEW SECTION or any section questions.
Additional Text:	If you are still in high school, enter your cumulative unweighted GPA as of the end of 11th grade. If unsure, please estimate.
Response Options:	User input
Pop-Up Help:	There are two (2) hyperlinks that trigger the same Help Pop-Up Box.
	Hyperlink: "unweighted high school GPA" in the onscreen question;
	Hyperlink: "cumulative unweighted GPA" in the Additional text.
	< Pop Up Help text:>
	High School Transcript: Grade Point Average
	You may want to refer to your high school transcript to answer this question.
	Cumulative GPA: This is the running total of your GPA that includes all of your high school coursework.
	Unweighted GPA: Typically, transcripts will show both a weighted and unweighted GPA.  The unweighted GPA has a maximum value of 4.0 and does not assign extra points or "weight" to classes that are more difficult such as AP or Honors classes.
Field Error Check:	Must be a numeric value between 0.00 - 4.00, else error message, "You must enter a numerical GPA that is not 0.00 or higher than 4.00. If you are unsure, please estimate."

Page Error Check:	Required selection; Must not be 0.00 or higher than 4.00, else error message, "You must enter a numerical GPA that is not 0.00 or higher than 4.00. If you are unsure, please estimate."
Data Element:	education: grade_point_average

# **Highest English Course Completed**

Data Element:	highest_english_course
Description:	Applicant's response to highest English course completed in high school.
Format, Length:	Integer
Values:	1 = 12th grade Advanced Placement (AP) English Composition or Literature
	2 = 12th grade Honors English Composition or Literature
	3 = 12th grade English Composition or Literature
	4 = 11th grade Advanced Placement (AP) English Composition or Literature
	5 = 11th grade Honors English Composition or Literature
	6 = 11th grade English Composition or Literature
	7 = 10th grade (or lower) English Composition or Literature
	0 = None of the Above / Don't Know
Allows Null:	Yes
Default:	None
Usage	Data collected to support common assessment placement
Natas	Appears in new section in Education table: High School Transcript Information; optional display in CCCApply. College must opt-in for section to display and to download data field.
Notes:	Updated text in September 2018 (v.6.2.0). But there was NO change made to the data field name.
Question Text:	What was the highest English course you completed in high school? "You may have passed or not passed the course, but you remained enrolled until the end."
Conditions:	Always display, if Grade Point Average question and High School Transcript Information section are displayed
Additional Text:	If you are currently enrolled in high school, this would typically be in 11th grade or earlier.
Response Options:	1 = 12th grade Advanced Placement (AP) English Composition or Literature
	2 = 12th grade Honors English Composition or Literature
	3 = 12th grade English Composition or Literature
	4 = 11th grade Advanced Placement (AP) English Composition or Literature
	5 = 11th grade Honors English Composition or Literature

	6 = 11th grade English Composition or Literature
	7 = 10th grade (or lower) English Composition or Literature
	0 = None of the Above / Don't Know
Pop-Up Help:	None
Field Error Check:	
Page Error Check:	Required response if displayed on screen, else error message, "You must select the highest English course you completed in high school or choose "None of the above / Don't Know" from the response options."
Revision Log	Per AB705 committee, the value for "None of the Above / Don't know" should be "0" zero (not X). Updated onscreen text and page error validation text in release 6.2.0 (9.28.18)

#### **Highest English Course Completed Grade**

Data Element:	highest_english_grade
Description:	Applicant's response to grade received in the highest English course completed in high school
Format, Length:	
Values:	A
	A-
	B+
	В
	B-
	C+
	С
	C-
	D
	F
	P
	NP
	ON = Other non-passing grade  X = None of the Above / Don't Know
	X - Notice of the Above / Doil t Know
Allows Null:	Yes
Default:	None
Usage:	Used for assessment placement
Notes:	Appears in new section in Education table: High School Transcript Information; Optional display in CCCApply. College must opt-in for section to display and to download data field.
	Updated text in September 2018 (v.6.2.0). But there was NO change made to the data field name.
Question Text:	What grade did you receive?

Conditions:	Always display and require a response if the student selects any response OTHER THAN "None of the Above / Don't Know" in Highest English Course Taken,  DO NOT Display If student selects "None of the Above / Don't Know" in Highest English Course Taken.
Additional Text:	None
Response Options:	A A- B+ B B- C+ C C- D F P NP Other Non-Passing Grade None of the above / Don't Know
Field Error Check:	None
Page Error Check:	Required response, IF "Highest English Course Completed " is NOT "None of the Above / Don't Know", else error message, "You must select the grade you received for the highest English course you completed in high school."
Revision Log	Updated onscreen text and page error validation text in release 6.2.0 (9.28.18)

## **Highest Math Course Completed**

Data Element:	highest_math_course_taken
Description:	Applicant's response to highest math course completed in high school.
Format, Length:	Integer

Values:	1 – Pre-algebra or lower
	2 – Algebra 1
	3 – Integrated Math 1
	4 – Integrated Math 2
	5– Geometry
	6 – Algebra 2
	7 – Integrated Math 3
	8- Statistics
	9 – Integrated Math 4
	10 – Trigonometry
	13 – Math Analysis
	11 – Pre-calculus
	12 – Calculus or higher
	0 - None of the Above / Don't Know
Allows Null:	Yes
Default:	None
Usage:	Data collected to support common assessment placement
	Appears in new section in Education table: High School Transcript Information Optional display in CCCApply. College must opt-in for section to display and to download data field.
Notes:	Updated the text and added a value to existing data field (13 = Math Analysis), and a hyperlink / Pop-Up help text box was added to the question text. But there was NO change made to the data field name or format/length in September 2018 (v.6.2.0)
Question Text:	"What was the highest math course you completed in high school? You may have passed or not passed the course, but you remained enrolled until the end."
Conditions:	Always display and require a response IF criteria is met for either condition listed in "High School Transcript Information" section above.
Additional Text:	If you are currently enrolled in high school, this would typically be in 11th grade or earlier."
	Hyperlink: Under the words "math course" in the onscreen question triggers a Help Pop-Up box displaying the text below.
Pop-Up Help:	< Pop Up Help text:>
	High School Transcript: Math course definition
	You may want to refer to your High School transcript to answer this question
	Pre-algebra, Fundamentals of Math, Algebra Preparation, Algebra Skills, Algebra or Math Essentials, Math 9 Topics include: exponents and radicals (e.g. square roots), the coordinate system, sets, logic formulas, and solving linear, first-degree equations and inequalities. These classes often cover the use of equations to solve word problems is taught along with solving equations in one and two variables.
	Algebra 1, Algebra, Algebra 1B, First Year Algebra Topics includes: addition, subtraction, multiplication and division of real numbers; inequalities and absolute value in equations; slope and x and y intercepts, graphing of linear equations; inequalities and quadratic equations; systems of two linear equations; polynomials; rational expressions and functions; the quadratic formula;

#### Integrated Math 1

Topics include: functions; algebra; geometry; statistics; probability; discrete mathematics; measurement; number; logic; and language.

#### Integrated Math 2

Topics include: quadratic expressions, equations, and functions; comparing their characteristics and behavior to those of linear and exponential relationships.

Geometry, Plane and Solid Geometry, Formal Geometry, Academic Geometry, etc. (usually occurs after Algebra 1) Topics includes: graphing lines, areas and volumes of plane figures and solids; congruence and similarity; the Pythagorean theorem; properties of angles, parallel and perpendicular lines, triangles, special right triangles, quadrilaterals, and circles; and basic trigonometric function.

#### Algebra 2, Algebra II, Intermediate Algebra, Advanced Algebra, Algebra 2/Trigonometry (usually occurs after

Topics includes: polynomials of higher order, logarithms and logarithmic functions, absolute value, systems of linear equations and inequalities, matrices, operations on polynomials, rational expressions, quadratic equations and functions, conic sections, inverse functions, sequences and series, the basic ideas of probability and statistics.

#### **Integrated Math 3**

Topics include: applying methods from probability and statistics to draw inferences and conclusions from data; expanding understanding of functions to include polynomial, rational, and radical functions; trigonometry of general triangles and trigonometric functions.

#### Statistics, Probability and Statistics, AP Statistics (students having completed AP Statistics should consult with college assessment and admissions websites and/or personnel)

Topics includes: independent events, conditional probability, discrete random variables; examinations of chance-based phenomena; standard distributions; mean, median, and mode; variance and standard deviation; probability theory; and data organization.

#### **Integrated Math 4**

Topics include: advanced geometry, advanced algebra, and probability and statistics.

Trigonometry course topics include: radian measure; unit circle; trigonometric identities; simplifying trigonometric expressions; graphs of trigonometric functions and their inverse; polar coordinates; analytic geometry; and graphing circular functions.

#### **Math Analysis**

Topics include polar coordinates, vectors, complex numbers, limits, mathematical induction, fundamental theorem of algebra, conic sections, rational functions, and functions and equations defined parametrically.

#### Pre-calculus, or Trigonometry and Math Analysis (must include both)

Topics includes: coordinate geometry with analytical methods and proofs; equations and graphs of conic sections; rectangular and polar coordinates; parametric equations; vectors; the study of polynomial, logarithmic, exponential, and rational functions and their graphs; induction; limits and rate change; continuity; and problem analysis.

Calculus, AP Calculus, IB Math SL, IB Math HL, or other courses beyond Calculus such as Linear Algebra (students having completed AP or IB courses should consult with college assessment and admissions websites and/or personnel) Topics includes: the study of derivatives and differentiation; limits; instantaneous rates of change; areas under graphs of functions of first and second derivatives; integration; the definite and indefinite integral; and applications of calculus.

**Response Options:** 

Pre-algebra or lower

Algebra 1

Integrated Math 1

Integrated Math 2

Geometry

Algebra 2

Integrated Math 3

**Statistics** 

Integrated Math 4

Trigonometry

Math Analysis

Pre-calculus

Calculus or higher

None of the Above / Don't Know

Field Error Check:	TBD
Page Error Check:	Required response, else error message, "You must select the highest math course you completed in high school or choose "None of the Above / Don't Know" from the response options."
Revision Log	Updated onscreen text and page error validation text in release 6.2.0 (9.28.18). Added data value (13 = Math Analysis) and Pop-up Help text.

#### **Highest Math Course Completed Grade**

5 . 5	
Data Element:	highest_math_taken_grade
Description:	Applicant's response to grade received for highest math course completed in high school.
Format, Length:	Varchar, 2
Values:	A
	A-
	B+
	В
	B-
	C+
	С
	C-
	D
	F
	P
	NP
	ON = Other Non-passing Grade
	X = None of the Above / Don't Know
Allows Null:	Yes
Default:	None
Usage:	Data collected to support common assessment placement
	Appears in new section in Education table: High School Transcript Information Optional display in CCCApply. College must opt-in for section to display and to download data field.
Notes:	Updated text in September 2018 (v.6.2.0) but there was NO change made to the data field name.
Question Text:	What grade did you receive? [menu]
Conditions:	Display and require a response if <highest_math_course_taken> is NOT "None of the Above / Don't Know"</highest_math_course_taken>
Additional Text:	

Posnonso Ontions:	A-
Response Options:	B+
	В
	В-
	C+
	c
	C-
	D
	F
	P
	NP
	Other Non-Passing Grade
	None of the above / Don't Know
Pop-Up Help:	None
Field Error Check:	None
Page Error Check:	Required response, else error message, "You must select the grade you received for the highest math class completed in high school."
Revision Log	Updated onscreen text and page error validation text in release 6.2.0 (9.28.18)

### **Highest Math Course Passed**

Data Element:	highest_math_course_passed
Description:	Applicant's response to highest math course <i>passed</i> with a Pass or a C- grade or better in high school.
Format, Length:	Integer
Values:	1 – Pre-algebra or lower
	2 – Algebra 1
	3 – Integrated Math 1
	4 – Integrated Math 2
	5— Geometry
	6 – Algebra 2
	7 – Integrated Math 3
	8— Statistics
	9 – Integrated Math 4
	10 – Trigonometry
	13 – Math Analysis
	11 – Pre-calculus

	12 – Calculus or higher
	0 - None of the Above / Don't Know
Allows Null:	Yes
Default:	None
Usage:	Data collected to support common assessment placement
	Appears in new section in Education table: High School Transcript Information Optional display in CCCApply. College must opt-in for section to display and to download data field.
Notes:	Updated text and added a data field value (13 = Math Analysis). But there was NO change made to the data field name.
Question Text:	"What was the highest math course you passed with a Pass, C-, or better grade, in high school?
Conditions:	DO NOT display if "Highest Math Course Completed" is "None of the Above / Don't Know";
	Hyperlink: Under the words "math course" in the onscreen question triggers a Help Pop-Up box displaying the text below.
	< Pop Up Help text:>
	High School Transcript: Math course definition  You may want to refer to your High School transcript to answer this question
	Pre-algebra, Fundamentals of Math, Algebra Preparation, Algebra Skills, Algebra or Math Essentials, Math 9 Topics include: exponents and radicals (e.g. square roots), the coordinate system, sets, logic formulas, and solving linear, first-degree equations and inequalities. These classes often cover the use of equations to solve word problems is taught along with solving equations in one and two variables.
	Algebra 1, Algebra, Algebra 1B, First Year Algebra  Topics includes: addition, subtraction, multiplication and division of real numbers; inequalities and absolute value in equations; slope and x and y intercepts, graphing of linear equations; inequalities and quadratic equations; systems of two linear equations; polynomials; rational expressions and functions; the quadratic formula;
	Integrated Math 1 Topics include: functions; algebra; geometry; statistics; probability; discrete mathematics; measurement; number; logic; and language.
Pop Up Help:	Integrated Math 2 Topics include: quadratic expressions, equations, and functions; comparing their characteristics and behavior to those of linear and exponential relationships.
	Geometry, Plane and Solid Geometry, Formal Geometry, Academic Geometry, etc. (usually occurs after Algebra 1) Topics includes: graphing lines, areas and volumes of plane figures and solids; congruence and similarity; the Pythagorean theorem; properties of angles, parallel and perpendicular lines, triangles, special right triangles, quadrilaterals, and circles; and basic trigonometric function.
	Algebra 2, Algebra II, Intermediate Algebra, Advanced Algebra, Algebra 2/Trigonometry (usually occurs after Geometry)  Topics includes: polynomials of higher order, logarithms and logarithmic functions, absolute value, systems of linear equations and inequalities, matrices, operations on polynomials, rational expressions, quadratic equations and functions, conic sections, inverse functions, sequences and series, the basic ideas of probability and statistics.
	Integrated Math 3  Topics include: applying methods from probability and statistics to draw inferences and conclusions from data; expanding understanding of functions to include polynomial, rational, and radical functions; trigonometry of general triangles and trigonometric functions.
	Statistics, Probability and Statistics, AP Statistics (students having completed AP Statistics should consult with college assessment and admissions websites and/or personnel)  Topics includes: independent events, conditional probability, discrete random variables; examinations of chance-based phenomena; standard distributions; mean, median, and mode; variance and standard deviation; probability theory; and data organization.
	Integrated Math 4 Topics include: advanced geometry, advanced algebra, and probability and statistics.

	<b>Trigonometry</b> Trigonometry course topics include: radian measure; unit circle; trigonometric identities; simplifying trigonometric expressions; graphs of trigonometric functions and their inverse; polar coordinates; analytic geometry; and graphing circular functions.
	Math Analysis  Topics include polar coordinates, vectors, complex numbers, limits, mathematical induction, fundamental theorem of algebra, conic sections, rational functions, and functions and equations defined parametrically.
	Pre-calculus, or Trigonometry and Math Analysis (must include both)  Topics includes: coordinate geometry with analytical methods and proofs; equations and graphs of conic sections; rectangular and polar coordinates; parametric equations; vectors; the study of polynomial, logarithmic, exponential, and rational functions and their graphs; induction; limits and rate change; continuity; and problem analysis.
	Calculus, AP Calculus, IB Math SL, IB Math HL, or other courses beyond Calculus such as Linear Algebra (students having completed AP or IB courses should consult with college assessment and admissions websites and/or personnel)  Topics includes: the study of derivatives and differentiation; limits; instantaneous rates of change; areas under graphs
	of functions of first and second derivatives; integration; the definite and indefinite integral; and applications of calculus.
Response Options:	Pre-algebra or lower
	Algebra 1
	Integrated Math 1
	Integrated Math 2
	Geometry
	Algebra 2
	Integrated Math 3
	Statistics
	Integrated Math 4
	Math Analysis
	Trigonometry
	Pre-calculus
	Calculus or higher
	None of the Above / Don't Know
Field Error Check:	TBD
Page Error Check:	Required response if displayed, else error message, "You must select the highest math course you passed with a C- or better grade in high school?"
Revision Log	Updated onscreen text and page error validation text in release 6.2.0 (9.28.18). Added data value (13 = Math Analysis) and Pop-up Help text.

## **Highest Math Course Passed Grade**

Data Element:	highest_math_passed_grade
Description:	Applicant's response to grade received for highest math course <i>passed</i> in high school with a Pass or C- or greater.
Format, Length:	Varchar, 2

Values:	A A- B+ B B- C+ C C- P 0 = None of the Above / Don't Know
Allows Null:	Yes
Default:	None
Usage:	Collected to support common assessment placement
Notes:	Appears in new section in Education table: High School Transcript Information Optional display in CCCApply. College must opt-in for section to display and to download data field.
Question Text:	What grade did you receive? [menu]
Conditions:	Display and require a response if "Highest Math Course Passed with a Pass or C- or greater" is NOT "None of the Above / Don't Know";
Additional Text:	
Response Options:	A A- B+ B B- C+ C C- P None of the Above / Don't Know
Pop-Up Help:	None
Field Error Check:	None
Page Error Check:	Required response if <highest_math_course_passed> is displayed, else error message, "You must select the grade you received for the highest math course you passed with a C- or better grade in high school."</highest_math_course_passed>
Revision Log	Updated onscreen text and page error validation text in release 6.2.0 (9.28.18)

The number of College/University question sets that will appear depends on the response to Number of Colleges Attended.

To minimize redundancy, this document provides tables for the College/University 1 question set only. For College/University 2, College/University 3, and College/University 4, everything is the same as for College/University 1 except:

- Wherever it occurs in the tables, "College/University 1" will be replaced by "College/University 2", "College/University 3", or "College/University 4" as appropriate.
- The question set for College/University 2 will appear when Number of Colleges Attended is '2', '3', '4', or '5 or more'.
- The question set for College/University 3 will appear when Number of Colleges Attended is '3', '4', or '5 or more'.
- The question set for College/University 4 will appear when Number of Colleges Attended is '4' or '5 or more'.

#### **Sorting Colleges Attended**

When there are two or more colleges, they can be listed in any order by the applicant. However, in the database they will be sorted and saved in order of attendance, with College/University 1 the most recently attended. The primary sorting date will be Attendance Ended; the secondary sorting date will be Attendance Began. If two or more colleges have the same Attendance Ended date and the same Attendance Began date, it doesn't matter which comes before the other in the sorting.

#### **Number of Colleges Attended**

college_count
Applicant's response to Number of Colleges Attended question
Applicant 3 response to Number of Colleges Attended question
smallint
0 = None
1 = 1
2 = 2
3 = 3
4 = 4
5 = 5 or more
No
None

Notes:	education table
Xap Field:	moreThanFourColleges
Revision Log:	~~
Question Text:	Specify the number of colleges you have attended including those you are currently attending.
	[radio button] None [radio button] 1 [radio button] 2 [radio button] 3 [radio button] 4 [radio button] 5 or more
	Hidden by default;
Conditions:	Display if "College Enrollment Status" <enroll_status> is:  "2 = Transfer student from another college (Keep existing logic)" <i>OR</i>  "3 = Returning student to this college after absent for a main term" <i>OR</i>  "Y = Enrolling in high school (or lower grade) and college at the same time"</enroll_status>
	THEN DISPLAY and require a response.
	ELSE do not display hidden college questions.
Additional Text:	If '5 or more' is selected: Instructions TBD
Response Options:	As shown in Question Text.
Pop-Up Help:	None
Field Error Check:	None
Page Error Check:	Required response; else error message, "You must select the number of colleges/universities you have attended."
	Must not be 'None' if Enrollment Status is 'Transfer student from another college' or
	'Returning student to this college after absent for a main term'; else error message, "Your Enrollment Status and number of colleges attended do not agree. Please correct one or the other."
	Must not be 'None' if Higher Education Level is 'Received an associate degree' or 'Received a bachelor's degree or higher'; else error message, "Your Higher Education Level cannot indicate a college degree if the number of colleges/universities you have attended is None.
	Please correct one or the other."
	Must be 'None' if Enrollment Status is 'First-time student in college (after leaving high school)' or 'Enrolling in high school (or lower grade) and college at the same time'; else error message, "Your Enrollment Status and number of colleges attended indicate that you have previously attended college while in high school (or lower grades). If this is true, please check the confirmation box below. If it is not true, please correct your responses as necessary.
	[checkbox] I confirm that I previously attended college while in high school or lower grades."  This edit will never get activated because the same edit related to college data present will get triggered first. It is the same confirmation/error message.

#### Notes: This question replaces the "more than 4 colleges" checkbox in Xap CCCApply. It allows CCCApply to display the exact number of Colleges Attended question blocks needed and to require that all are filled in. Information about colleges attended is sorted as follows: The number of College/University question sets that will appear depends on the response to Number of Colleges Attended. If the Number of Colleges Attended is '5ormore', we probably want to insert instructional text after the Number of Colleges Attended question. This text would tell the user which colleges to list: most recent; most significant; anything as long as the highest degree is included. To minimize redundancy, this document provides tables for the College/University 1 question set only. For College/University 2, College/University 3, and College/University 4, everything is the same as for College/University1 except: Wherever it occurs in the tables, "College/University 1" will be replaced by "College/ University 2", "College/University 3", or "College/University 4" as appropriate. The question set for College/University 2 will appear when Number of Colleges Attended is '2', '3', '4', or '5 or more'. The question set for College/University 3 will appear when Number of Colleges Attended is '3', '4', or '5 or more'. The question set for College/University 4 will appear when Number of Colleges Attended is '4' or '5 or more'. Sorting Colleges Attended: When there are two or more colleges, they can be listed in any order by the applicant. However, in the database they will be sorted and saved in order of attendance, with College/University 1 the most recently attended. The primary sorting date will be Attendance Ended; the secondary sorting date will be Attendance Began. If two or more colleges have the same Attendance Ended date and the same Attendance Began date, it doesn't matter which comes before the other in the sorting. Note: In the Xap system, once the Education page has been completed, the schools are resorted on the Education page to match the database sorting. It does not matter whether CCCApply does this. However, if CCCApply does resort the Colleges Attended list, to prevent confusing situations for the user, the sorting should not occur until the page is completed (i.e.,

#### College Expelled Summary

college\_count

Data Element:

Data Name:	college_expelled_summary
Description:	Whether applicant was expelled or is undergoing expulsion from any listed college.
MIS Correlation:	None

sorting should not occur when the page is saved but not completed).

#### College/University {1-4}: Country

1-True 0-False

Values - Labels:

	·
Data Element:	col1_country, col2_country col3_country col4_country
Description:	Applicant's response to question for College Attended: Country
Format, Length:	bpchar, 2
Values:	ISO 3166 International Standard for country codes
	Alpha-2 code (officially assigned)
Allows Null:	No
Default:	None
Usage:	Disables College Finder if not US
Notes:	Defaults to US on application
	Note: Data elements, characteristics, and values for College/University 2, College/University 3, and College/University 4 are the same as for College/University 1 (i.e. the data element for the College/University 2 country is col2_country).

	Users may enter colleges in any order; the system will reorder the colleges from most recent (College/University 1) to least recent (College/University 4). Primary sort date is Date Attended To (end_date); secondary sort date is Date Attended To (start_date). colleges_attended table
Xap Field:	College 1 address - country
Revision Log:	~~
Question Text:	Country [menu]
Conditions:	Appears if Number of Colleges Attended is not 'None'.
Additional Text:	None
Response Options:	Menu of countries per ISO, United States at top. Defaults to United States.
Pop-Up Help:	None
Field Error Check:	None
Page Error Check:	None (assuming default selection and no option for selecting a non- response).
Notes:	This is a rare menu field that has a default selection.
Data Element:	colleges_attended: country

### College/University {1-4}: State

	<del>,</del>
Data Element:	col1_state col2_state col3_state col4_state
Description:	Applicant's response to question for College Attended: State
'	
Format, Length:	bpchar, 2
Values:	USPS state code
Allows Null:	Yes, only if Country is not US
Default:	None
Usage:	
Notes:	Defaults to CA on application
	colleges_attended table

Xap Field:	College 1 address – state
·	
Revision Log:	~~
Question Text:	State [menu]
Conditions:	Appears if College/University 1: Country is United States.
	, , , , , , , , , , , , , , , , , , , ,
Additional Text:	None
Response Options:	Menu of U.S. states, territories, etc., with California at top. Defaults to "Select a State".
Pop-Up Help:	None
тор ор псір.	None
Field Error Check:	None
Page Error Check:	
rage LITOI CHECK.	State selection must be made if Country is "United States", else, error message: "Please select your state."
Notes:	This is a rare menu field that has a default selection.
Data Element:	colleges_attended: state

## College/University {1-4}: Name

Data Element:	col1_name col2_name col3_name col4_name
Description:	Applicant's response to question for College Attended: Name
Format, Length:	varchar, 30
Values:	Text string up to 30 characters
Allows Null:	No
Default:	None
Usage:	

Notes:	Can come from College Finder or from applicant entry
Question Text:	User is prompted to enter the college name and/or city in the search box. The college name is populated from the school lookup table when the user selects a school from the list. If the user clicks "My school is not in the list" the user enters the field.
Conditions:	Appears if Country is United States.
Additional Text:	None
Response Options:	Text string
English Hover Help:	"Please make every effort to find your college or university using this school finder search field. Begin typing three or more characters of the college name, city name, and/or different parts of the institution name, into the search field to return a list of colleges that meets the criteria. You may navigate the list using the up and down arrow keys. If your college is not listed, select "My school is not in the list" at the bottom of the list. This field is required."
Spanish Hover Help:	"Por Favor haga todo lo possible p encontrar su colegio o universidad usando este búsqueda de escuela. Comience a escribir tres o más caracteres del nombre de su colegio, nombre de la ciudad, y/o partes diferentes del nombre de la institución, p devolver una lista que cumpla los criterios. Puede navegar la lista usando el arriba y abajo teclas de flecha. Si su colegio no está en la lista, seleccione "My school is not in the list" en el fondo de la lista. Este campo es requerido."
Pop-Up Help:	None
Field Error Check:	None
Page Error Check:	School must be selected from the list or "My school is not in the list" is checked followed by manual entry of the name; else error message, "You must enter the name of your college or university."
Notes:	508 compliant. Hover help and other supported screen reader changes were made to this field to ensure the School Finder tool passes 508 accessibility review. February 2015. colleges_attended
Data Element:	colleges_attended: name
Xap Field:	College enrolled 1 – name
Revision Log:	

## College/University {1-4}: City

Data Element:	col1_city col2_city col3_city col4_city
Description:	Applicant's response to question for College Attended: City
Format, Length:	varchar, 20
Values:	Text string up to 20 characters
Allows Null:	No
Default:	None
Usage:	
Notes:	Can come from College Finder or from applicant entry colleges_attended table
Xap Field:	College 1 address - city
Revision Log:	~~
Question Text:	User is prompted to enter the college name and/or city in the search box. The college city is populated from the school lookup table when the user selects a school from the list. If the user clicks "My school is not in the list" the user enters the field.
Conditions:	Appears if either College/University Country is not United States or "My school is not in the list" in clicked.
Additional Text:	None
Response Options:	Text string
Hover Help:	Enter the name of the city or town in which the college/university is located.
Pop-Up Help:	None
Field Error Check:	None

Page Error Check:	Required response; else error message, "For College/University x, you must enter the name of the City."
Notes:	None
Data Element:	colleges_attended: city

### College/University {1-4}: CDS Code

Data Element:	col1_cds col2_cds col3_cds col4_cds
Description:	College's CDS code from College Finder, or generic code if not from Finder
Format, Length:	bpchar, 6
Values:	If State is California: CDS code from College Finder, else if there is no CDS code in Finder or if the school is entered manually, then 600050
	If Country is not US: 8XXXXX
	If Country is US but State is not California (whether the school is entered manually or found in the school table):
AL = 600010	NJ = 600300
AK = 600020	NM = 600310
AZ = 600030	NY = 600320
AR = 600040	NC = 600330
CA = varies by	ND = 600340
college	OH = 600350
CO = 600060	OK = 600360
CT = 600070	OR = 600370
DE = 600080	PA = 600380
DC = 600510	RI = 600390
FL = 600090	SC = 600400
GA = 600100	SD = 600410
HI = 600110	TN = 600420
ID = 600120	TX = 600430
IL = 600130	UT = 600440
IN = 600140	VT = 600450
IA = 600150	VA = 600460
KS = 600160	WA = 600470
KY = 600170	WV = 600480

LA = 600180	WI = 600490
ME = 600190	WY = 600500
MD = 600200	AS = 600610
MA = 600210	FM = 8XXXXX
MI = 600220	GU = 600650
MN = 600230	MH = 8XXXXX
MS = 600240	MP = 8XXXXX
MO = 600250	PW = NULL
MT = 600260	PR = 600810
NE = 600270	VI = 600890
NV = 600280	AA = NULL
NH = 600290	AP = NULL
	AE = NULL
Allows Null:	No
Default:	None
Usage:	
Notes:	colleges_attended table
Xap Field:	collegeCDSCode1
Revision Log:	~~

## College/University {1-4}: CEEB Code

Data Element:	col1_ceeb col2_ceeb col3_ceeb col4_ceeb
Description:	College's CEEB code from College Finder, if available
Format, Length:	bpchar, 7
Values:	CEEB code or null
Allows Null:	Yes
Default:	None
Usage:	
Notes:	colleges_attended table

Xap Field:	College enrolled 1 - ceeb
Revision Log:	~~

## College/University {1-4}: Date From

Data Element:	col1_start_date col2_start_date col3_start_date col4_start_date
Description:	Applicant's response regarding start date at college (date from)
Format, Length:	Date, 10 (download format of yyyy-mm-dd)
Values:	Valid date
Allows Null:	No
Default:	None
Usage:	Secondary sort date for colleges attended
Notes:	colleges_attended table
Xap Field:	College enrolled 1 - date from
Revision Log:	~~
Question Text:	Attendance Began [menu]
	Month Year [textbox] yyyy
Conditions:	Appears if Number of Colleges Attended is not 'None'.
Additional Text:	None
Response Options:	Date: mm/yyyy
Hover Help:	For Year field only: Specify the date you first attended this college/university.
Pop-Up Help:	None

Field Error Check:	Year must be after 1900; else error message, "You must enter a 4-digit year after 1900."
Page Error Check:	Required; else error message, "You must specify when Attendance Began for College/ University 1."
	Cannot be after month/year of <rdd>; else error message, "For College/University n, you cannot specify a date after <rddmonth></rddmonth></rdd>
	<rddyear> for Attendance Began. If the date is incorrect, please correct it. Do not list the college/university if you will not have begun attendance by <rddmonth> <rddyear>."</rddyear></rddmonth></rddyear>
Notes:	Secondary data element used to sort attended colleges for database storage & download.
Data Element:	colleges_attended: start_date

## College/University {1-4}: Date To

-	
Data Element:	col1_end_date col2_end_date col3_end_date col4_end_date
Description:	Applicant's response regarding end date at college (date to)
Format, Length:	Date, 10 (download format of yyyy-mm-dd)
Values:	Valid date
Allows Null:	No
Default:	None
Usage:	Primary sort date for colleges attended
Notes:	colleges_attended table
Xap Field:	College enrolled 1 - date to
Revision Log:	~~
Question Text:	Attendance Ended [menu]
	Month Year [textbox] yyyy

Conditions:	Appears if Number of Colleges Attended is not 'None'.
Additional Text:	None
Response Options:	Date: mm/yyyy
Hover Help:	For Year field only: Specify the date you last attended this college/university.
Pop-Up Help:	None
Field Error Check:	Year must be after 1900; else error message, "You must enter a 4-digit year after 1900."
Page Error Check:	Required response; else error message, "For College/University n, you must specify when Attendance Ended."
	Cannot be more than one year after month/year of <rdd>; else error message, "For College/ University n, you cannot specify a date after</rdd>
	<rddmonth> <rddyear+> for Attendance Began. If you are currently attending this college, please enter the date that the current term ends."</rddyear+></rddmonth>
	Cannot be before Attendance Began; else error message; "For College/University n, you have specified an earlier date for Attendance Ended than for Attendance Began. Please correct the incorrect date."
Notes:	Primary data element used to sort attended colleges for database storage & download.
Data Element:	colleges_attended: end_date

## College/University {1-4}: College Expelled Status

Data Name:	col1_expelled_status col2_expelled_status col3_expelled_status col4_expelled_status
Description:	Whether applicant was expelled or is undergoing expulsion.
MIS Correlation:	None
Data Type/ Format:	boolean
Length:	1
Characteristics:	Downloadable

Input Rules:	None
Notes/Constraints:	
Online Help:	None
Values - Labels:	1 - Yes/Sí 0 – No or blank [internal default]
Question Text:	Check here if you were expelled or are in the process of expulsion procedures.
Conditions:	Appears if Number of Colleges Attended is not 'None'.
Additional Text:	None
Response Options:	Checkbox: Selected or not.
Hover Help:	[Spanish: "Marque aquí si fue expulsado o está en el proceso de los procedimientos de expulsión."]
Pop-Up Help:	None
Field Error Check:	None. Field is optional.
Page Error Check:	None
Notes:	None
Data Element:	Col1_expelled_status (1-4)

## College/University {1-4}: Degree Type

Data Element:	col1_degree_obtained col2_degree_obtained col3_degree_obtained col4_degree_obtained
Description:	Applicant's response regarding degree received (if any)
Format, Length:	bpchar, 1

Values:	X = No degree
	A = Associate degree
	B = Bachelor degree or higher
	C = Certificate
	Null = No response
Allows Null:	Yes
Default:	None
Usage:	
Notes:	colleges_attended table
Xap Field:	collegeDegreeType1
Aup Heid.	conteger eg. ce 17pe i
Revision Log:	~~
Question Text:	Degree Received
Conditions:	Appears if Number of Colleges Attended is not 'None'.
Additional Text:	None
Response Options:	X = No degree
	A = Associate degree
	B = Bachelor degree or higher
	C = Certificate
Pop-Up Help:	None
E: 115 OL 1	
Field Error Check:	None
Page Error Check:	Required selection; else error message, "For College/University n, you must select the Degree you received, or 'No degree'."
	Can't be higher degree level than "Higher Ed Level"; else error message, "For College/
	University n, you selected a Degree Received that is a higher degree level than you indicated in your response to College Education Level. Please fix the incorrect response."  Note: This edit should only be performed if the college degree date is A or B.
Notes:	None
Notes:	NOTE

Data Element:	colleges_attended: degree_obtained

## College/University {1-4}: Degree Date

Data Element:	col1_degree_date col2_degree_date col3_degree_date col4_degree_date
Description:	Applicant's response to date degree awarded (if any)
	pp of the state of
Format, Length:	Date, 10 (download format of yyyy-mm-dd)
Values:	Valid date
Allows Null:	Yes
Default:	None
Usage:	
Notes:	colleges_attended table
Xap Field:	collegeDegreeDate1
Revision Log:	~~
Question Text:	Degree Date [menu]
	Month Year [textbox] yyyy
Conditions:	Appears only if Degree Received is not 'No degree'.
Additional Text:	None
Response Options:	Date: mm/yyyy
Hover Help:	For Year field only: As accurately as possible, indicate the date of your highest college degree.
Pop-Up Help:	

Field Error Check:	Year must be after 1900; else error message, "You must enter a 4-digit year after 1900."
Page Error Check:	Required response; else error message, "For College/University 1, you must provide the Degree Date."
	Cannot be more than one year after month/year of <rdd>; else error message, "For College/</rdd>
	University n, do not include a degree that will be awarded after <rddmonth> <rddyear+>."</rddyear+></rddmonth>
	Cannot be before Attendance Began; else error message, "For College/University, you cannot specify a Degree Date that is before the date Attendance Began. Please correct the dates as appropriate."
Notes:	None
Data Element:	colleges_attended: degree_date
Revision Log:	

### College/University {1-4}: College Not Listed

Data Element:	col1_not_listed col2_not_listed col3_not_listed col4_not_listed
Description:	Indicates if the link "college not listed" was clicked. Means the school was manually entered by the applicant.
Format, Length:	Boolean
Values:	
Allows Null:	Yes
Default:	None
Usage:	
Notes:	
Xap Field:	N/A
Revision Log:	~~
Question Text:	Link within list of schools: My school is not in the list.
Conditions:	Always appears in the list of schools at the bottom of the list.
Additional Text:	None
Response Options:	Checked or Unchecked.

Hover Help:	None
Pop-Up Help:	None
Field Error Check:	None
Page Error Check:	None
Notes:	Clicking this link will open the Name and city fields for manual entry.
Data Element:	colleges_attended:not_listed

The tables in this section show the fields that are populated from the Citizenship/Military tab of the CCCApply standard application.

NOTE: The Citizenship & Military page does not appear on the Application if the application is started and submitted using the Noncredit application URL ("non\_credit=True")

#### **Citizenship Status**

Data Element:	citizenship_status
Description:	Applicant's response to Citizenship Status
Format, Length:	bpchar, 1
Values:	1 = U.S. Citizen
	2 = Permanent Resident
	3 = Temporary Resident / Amnesty
	4 = Refugee / Asylee
	5 = Student Visa (F-1 or M-1)
	6 = Other
	X = Noncredit Application
Allows Null:	No
Default:	None
Usage:	Correlates to MIS SB06
Notes:	residency table
Xap Field:	citizenshipStatus
Revision Log:	~~
Question Text:	Citizenship Status [menu]
Conditions:	Always
Additional Text:	None
Response Options:	1 = U.S. Citizen
	2 = Permanent Resident

	3 = Temporary Resident / Amnesty
	4 = Refugee / Asylee
	5 = Student Visa (F-1 or M-1)
	6 = Other
Pop-Up Help:	None
Field Error Check:	None
Page Error Check:	Required selection; else error message, "You must select your citizenship status."
Notes:	Correlates to MIS SB06.
Data Element:	residency: citizenship_status

#### **Alien Registration Number**

Data Element: alien\_reg\_number Description: Applicant's response to Alien Registration Number 9 Alphanumeric Characters All numbers; 7 – 9 numbers Format, Length: If 7 numbers - add two leading zeros If 8 numbers – add one leading zero Values: Text sting Allows Null: Yes Default: None Usage: Notes: residency table Xap Field: visaNumber **Revision Log: Question Text:** Alien Registration Number [textbox] Conditions: Appears only if Citizenship Status is one of the following: Permanent Resident Temporary Resident / Amnesty Refugee / Asylee Additional Text: None **Response Options:** Text string

Hover Help:	Enter the number of your Alien Registration Card, if you have one.
Pop-Up Help:	None
Field Error Check:	Number must be all numeric digits, 7 – 9 digits in length, numbers less than 9 digits will have leading zeros added to the number, else error, "The Alien Registration Number must be all numeric digits. The number entered must be 7 to 9 digits in length. Numbers less than 9 digits will have leading zeros added to the number."
Page Error Check:	Required response if Citizenship Status = 'Permanent Resident'; else error message, "You must provide your Alien Registration Number."
	Optional user response if Citizenship Status = '3 = Temporary Resident / Amnesty' or '4 = Refugee / Asylee'.
Notes:	None
Data Element:	residency: alien_reg_number

## Visa Type

Data Element:	visa_type
Description:	Applicant's VISA Type
Format, Length:	ASCII Normal; Alphanumeric (2)
Values:	See Table of Visa Types on next page
Allows Null:	Yes
Default:	None
Usage:	
Notes:	residency table
Xap Field:	visaType
Revision Log:	~~
Question Text:	Visa Type [menu]
Conditions:	Appears only if Citizenship Status is one of the following:  Student Visa (F-1 or M-1)  Other
Additional Text:	None

Response Options:	See Table of Visa Types on next page.
Pop-Up Help:	Visa Type
	A citizen of a foreign country who seeks to enter the United States generally must first obtain a U.S. visa, which is placed in the traveler's passport. Visa types are defined by U.S. immigration law, and relate to the purpose of travel to the U.S.
	Your visa type is indicated under the 'Visa Type/Class' heading, as illustrated on the U.S. Department of State website: <a href="https://travel.state.gov/content/visas/en/general/all-visacategories.html">https://travel.state.gov/content/visas/en/general/all-visacategories.html</a> .
Field Error Check:	None
Page Error Check:	Required response if Citizenship Status = 'Other' and 'No Documents' is unchecked; else error message, "You must select your Visa Type or check 'No Documents'."
	Required response if Citizenship Status = 'Student Visa'; else error message, "You must select your Visa Type."
	If Citizenship Status = 'Student Visa', then Visa Type dropdown is restricted to F1 and M1.
	If visa_type is Student Visa F1 or M1, then do not display the Residency Page.
	"IF <visa_type> is F1, M1, or J1, THEN <no_perm_address_homeless> must be empty (No/False), else error message, "We found a conflict in your responses. F1, M1, or J1 student visa holders, must provide a permanent address in order to submit this application. Please enter your permanent address by editing your OpenCCC Account on the Account Information section."</no_perm_address_homeless></visa_type>
	If 'No Documents' is checked, then the Visa Type dropdown is disabled with a no selection.
Notes:	For a list of Visa Types, see <i>Table F: Visa Types</i>
Data Element:	residency: visa_type
Revision Log:	Rev. 12.5.14 – Updated Table F (Visa Types).
	v1.1: Changed meaning of "OTHR" option from 'Other or None' to 'Other' in Table of Visa Types.

For a list of Visa Types, see *Table F: Visa Types*.

#### **No Documents**

Data Element:	no_documents
Description:	Applicant has checked box for No Documents
Format, Length:	boolean, 1
Values:	1 = True/Yes
	0 = False/No

Allows Null:	Yes
Default:	None
Usage:	
Notes:	residency table
Xap Field:	noDocuments
Revision Log:	~~
Question Text:	[checkbox] No Documents
Conditions:	Appears only if Citizenship Status is 'Other'
Additional Text:	None
Response Options:	Checked or Unchecked.
Pop-Up Help:	None
Field Error Check:	None
Page Error Check:	If checked, visa_type is disabled and set to no selection.
Notes:	None
Data Element:	residency: no_documents

### **Visa/Alien Registration Issue Date**

Data Element:	alien_reg_issue_date
Description:	Applicant's response regarding Visa/Alien Registration Issue Date
Format, Length:	Date, 10 (yyyy-mm-dd for download)
Values:	Valid date
Allows Null:	Yes
Default:	None
Hover Help:	Year field only: Provide the issue date of your Visa or Alien Registration Card.
Usage:	

	T
Notes:	residency table
Xap Field:	visalssueDate
Revision Log:	~~
Question Text:	Visa/Alien Registration Issue Date Month Day Year
	[menu] [menu] [textbox] yyyy
Conditions:	Appears if Citizenship Status is 'Student Visa (F-1 or M-1)' or if Alien Registration Number is entered or if a Visa Type is selected.
Additional Text:	None
Response Options:	Date: mm/dd/yyyy
Hover Help:	For Year field only: Provide the issue date of your Visa or Alien Registration Card, or check 'No Expiration Date'.
Pop-Up Help:	None
Field Error Check:	Required response if Alien Registration Number is entered OR Citizenship Status is "5 = Student Visa F1 or M1" OR "Visa Type is selected AND "No Documents" is empty; else error message, "You must enter your Visa/Alien Registration issue date."
Page Error Check:	Cannot be prior to birthdate, "Your Visa/Alien Registration issue date cannot be before your date of birth; please correct."
	Day must be valid for month; else error message, "The day you selected is not valid for the month you selected."
	month you selected.
	If mm/dd is February 29, year must be a leap year; else error message, "The day you selected is not valid for the year you entered."
	If mm/dd is February 29, year must be a leap year; else error message, "The day you
Notes:	If mm/dd is February 29, year must be a leap year; else error message, "The day you selected is not valid for the year you entered."  Must not be after Visa/Alien Registration Expiration Date; else error message, "Your Visa/Alien Registration Expiration Date must be before your Visa/Alien Registration Expiration

#### **Visa/Alien Registration Expiration Date**

Data Element:	alien_reg_expire_date
Description:	Applicant's response regarding Visa/Alien Registration Expiration Date
Format, Length:	Date, 10 (yyyy-mm-dd download format)
Values:	Valid date

Allows Null:	Yes
Default:	None
Usage:	
Notes:	residency table
Xap Field:	visaExpirationDate
Revision Log:	~~
Question Text:	Visa/Alien Registration Expiration Date  Month Day Year
	[menu] [menu] [textbox] yyyy
Conditions:	Appears if Citizenship Status is 'Student Visa (F-1 or M-1)' or if Alien Registration Number is entered or if a Visa Type is selected.
Additional Text:	None
Response Options:	Date: mm/dd/yyyy
Hover Help:	For Year field only: Provide the expiration date of your Visa or Alien Registration Card, or check 'No Expiration Date'.
Pop-Up Help:	None
Field Error Check:	Required response if alien_reg_issue_date is entered AND 'No Expiration Date' is not checked; else error message, "You must enter your Visa/Alien Registration Issue Date, or check 'No Expiration Date'."
Page Error Check:	Cannot be prior to birthdate, "Your Visa/Alien Registration expiration date cannot be before your date of birth; please correct."
	Day must be valid for month; else error message, "The day you selected is not valid for the month you selected."
	If mm/dd is February 29, year must be a leap year; else error message, "The day you selected is not valid for the year you entered."
	Must not be before Visa/Alien Registration Issue Date; else error message, "Your Visa/Alien Registration Expiration Date must be after your Visa/Alien Registration Issue Date.
Notes:	None
Data Element:	residency: alien_reg_expire_date

### Visa/Alien Registration: No Expiration Date

Data Element:	alien_reg_no_expire

Description:	Applicant has checked box for No Expiration Date
Format, Length:	boolean, 1
Values:	1 = True/Yes
	0 = False/No
Allows Null:	Yes
Default:	None
Usage:	
Notes:	residency table
Xap Field:	noVisaExpirationDate
Revision Log:	~~
Question Text:	[checkbox] No Expiration Date
Conditions:	Appears if Alien Registration Number is entered or if a Visa Type is selected.
Additional Text:	None
Response Options:	Checked or Unchecked
Pop-Up Help:	None
Field Error Check:	If checked the alien_reg_expire_date fields are disabled. On Save or Continue, the expiration date will be nullified.
Page Error Check:	None
Notes:	None
Data Element:	residency: alien_reg_no_expire

# **Military Status**

Data Element:	military_status
Description:	Applicant's response to Military Status
Format, Length:	bpchar, 1

Values:	1 = None apply to me
	2 = I am currently serving on active duty
	3 = My parent/guardian/spouse is currently serving on active duty
	4 = I served in the U.S. military (veteran)
	5 = no longer in use
	6 = no longer in use
	7 = My parent/guardian/spouse served in the U.S. military (veteran)
	8 = I am a member of the Active Reserve
	9 = My parent/guardian/spouse is a member of the Active Reserve
	A = I am a member of the National Guard
	B = My parent/guardian/spouse is a member of the National Guard
	X = Noncredit Application
Allows Null:	No
Default:	None
Heagar	
Usage:	
Notes:	
	Replaced all references to "veteran" with "served in the US military" per AB2478 (at CCCCO mandate.) residency table
	manuate.) residency table
Xap Field:	militaryStatus
Revision Log:	~~
Ougstion Toyty	LLC Military Status as of ADDA. [manu]
Question Text:	U.S. Military Status as of <rdd>: [menu]</rdd>
Conditions:	Always
2311414151151	
Additional Text:	None
Response Options:	See Values, above.
Pop-Up Help:	None
Field Error Check:	None

Page Error Check:	
rage Error Check.	Required selection; else error message, "You must select your Military Status."
	If the Military Status is:
	2 - "I am currently serving on active duty", <i>OR</i> 3 - "My parent/guardian/spouse is currently serving on active duty", then:
	<ul> <li>Display the State of Legal Residence question and require a response</li> <li>Display the Home of Record question and require a response;         <ul> <li>If the Home of Record response is "Foreign Country", then:</li> </ul> </li> <li>Display the Country of Record question and require a response</li> <li>Display the Stationed in California question and require a response</li> <li>If response is "Yes", then display "In California for educational purposes for 30 days or more" question and require a response;</li> </ul>
	4 - "I served in the U.S. military (veteran)" <i>OR</i> 7 - "My parent/guardian/spouse served in the US military (veteran)", then:
	<ul> <li>Display the Date you were discharged date fields and require a response</li> <li>Display the Type of discharge question and require a response</li> <li>Display the State of Legal Residence (military) when discharged question and require a response</li> <li>Display the Home of Record when discharged question and require a response;</li> <li>o If the response is Foreign Country, then display the Country of Record when discharged question and require a response</li> </ul>
	Display the Were you stationed in California question but do NOT require a response;
	8 - "I am a member of the Active Reserve" <i>OR</i> A - "I am a member of the National Guard", then:
	<ul> <li>Display the State of Legal Residence question and require a response</li> <li>Display the Home of Record question and require a response;</li> <li>o If the Home of Record response is "Foreign Country", then:</li> <li>Display the Country of Record question and require a response'</li> <li>Display the Stationed in California question and require a response</li> </ul>
Notes:	Per CCCCO, no longer using the term "veteran". Changed all instances to "Served in the US military" on 12.5.14
Data Element:	residency: military_status

# **Military Discharge Date**

Data Element:	military_discharge_date
Description:	Applicant's response to Military Discharge Date
Format, Length:	Date, 10 (yyyy-mm-dd download format)
Values:	Valid date

Data Element:	residency: military_discharge_date

# Military Discharge Type

<b>-</b>	
Data Element:	discharge_type
Description:	Applicant's response to type of discharge
Format, Length:	Char(1)
Values:	1 = Honorable
	2 = Entry level separation (ELS)
	3 = General
	4 = Other Than Honorable (OTH)
	5 = Clemency Discharge
	6 = Bad Conduct (BCD)
	7 = Dishonorable
Allows Null:	No
Default:	None
Usage:	
Notes:	
Xap Field:	N/A
Revision Log:	an and an
Question Text:	Type of Discharge [menu]
Conditions:	Appears only if Military Status is one of the following:
	4 - "I served in the U.S. military (veteran)"
	7 - "My parent/guardian/spouse served in the U.S. military (veteran)"
Additional Text:	None
Response Options:	Drop-down list:
	[default]: Select Status
	Honorable
	Entry level separation (ELS)
	General
	Other Than Honorable (OTH)
	1

	Clemency Discharge  Bad Conduct (BCD)  Dishonorable
Hover Help:	[Spanish only: "Por favor seleccione el tipo de descarga military que se aplique a usted."]
Pop-Up Help:	None
Field Error Check:	None
Page Error Check:	Required response when Military Status is one of the following:  4 - "I served in the U.S. military (veteran)  7 - "My parent/guardian/spouse served in the U.S. military (veteran) else error message,  "You must salest the displayer type"
Notes:	"You must select the discharge type".  Supports AB2478: Recently Discharged Military: Act to amend Section 68075.5 of the Education Code, relating to public postsecondary education.  residency table
Data Element:	residency: discharge_type

# **State of Legal Residence (Military)**

Data Element:	military_legal_residence
Description:	Applicant's response to "State of Legal Residence (Military)"
Format, Length:	bpchar, 2
Values:	USPS state codes, plus XX = Foreign Country
Allows Null:	Yes
Default:	None
Usage:	
Notes:	residency table
Xap Field:	militaryLegalResidence

Revision Log:	~~
Question Text:	State of Legal Residence (Military) [menu]
Conditions:	Appears only if Military Status is one of the following:
	2 - "I am currently serving on active duty"
	3 - "My parent/guardian/spouse is currently serving on active duty"
	4 - "I served in the U.S. military (veteran)"
	7 - "My parent/guardian/spouse served in the U.S. military (veteran)"
	8 - "I am a member of the Active Reserve"
	A - "I am a member of the National Guard"
Additional Text:	None
Response Options:	Menu of U.S. states and territories plus "Foreign Country"
Pop-Up Help:	State of Legal Residence and Home of Record
	In the military, your "State of legal residence" (also called "domicile") is the place you consider as your true, fixed, and permanent home. It is the state to which you officially intend to return after your military service.
	"Home of record" is almost always the state where you first joined the military. "Home of record" is an accounting term used by the military to determine a number of military benefits, such as travel allowances, transportation expenses, travel time to report to duty, etc.
	"Home of record" and "State of legal residence" are usually the same, because most people joining the military do so in the state that is their legal residence. However, "Home of record" and "State of legal residence" need not be the same.
Field Error Check:	None
Page Error Check:	Required selection; else error message, "You must select your State of Legal Residence (Military)."
Notes:	None
Data Element:	residency: military_legal_residence

#### **Military Home State**

Data Element:	military_home_state
Description:	Applicant's response to "Home of Record"
Format, Length:	bpchar, 2
Values:	USPS state codes, plus XX = Foreign Country

#### **Military Home Country**

Data Element:	military_home_country

residency: military\_home\_country

Data Element:

Revision Log:

### Military: Stationed in California

Data Element:	military_ca_stationed
Description:	Applicant's response to whether military person is Currently Station in California
Format, Length:	boolean, 1
Values:	1 = True/Yes
	0 = False/No
Allows Null:	Yes
Default:	None
Usage:	
Notes:	residency
Xap Field:	militaryInCA
Revision Log:	~~
Question Text:	Currently Stationed in California?
	Yes [radio button] No [radio button]
Conditions:	Appears only if Military Status is one of the following:
	2 - "I am currently serving on active duty"
	3 - "My parent/guardian/spouse is currently serving on active duty"
	4 - "I served in the U.S. military (veteran)"
	7 - "My parent/guardian/spouse served in the U.S. military (veteran)"
	8 - "I am a member of the Active Reserve"
	A - "I am a member of the National Guard"
Additional Text:	
Response Options:	As shown in Question Text.
Pop-Up Help:	
Field Error Check:	None
Page Error Check:	Required response; else error message, "You must indicate whether you or your parent/guardian/spouse is currently stationed in California."

Notes:	
Data Element:	residency: military_ca_stationed
Revision Log:	~~

#### Military: Stationed in California for Educational Purposes

Data Element:	military_stationed_ca_ed
Description:	Applicant's response to whether military person (or spouse/parent/dependent) is stationed in California for educational purposes only for 30 days or more.
Format, Length:	boolean, 1
Values:	1 = True/Yes
	0 = False/No
Allows Null:	Yes
Default:	None
Usage:	Used in Residency Algorithm as indicated in Table C.
	If value is Yes, integrity check flag 65 will be generated.
Notes:	This question was previously removed from CCCApply (Xap) in 2011, citing Legal Opinion
	10-05. However, when correctly interpreted, in this case federal law trumps state law –
	Providing the current military member (or spouse/dependent) has been assigned to CA for educational purposes for more than 30 days.
Question Text:	"Is your assignment in California for educational purposes for 30 days or more?"
	Yes [radio button] No [radio button]
Conditions	
Conditions:	Appears only if Military Status is one of the following:
	2 - "I am currently serving on active duty"
	3 - "My parent/guardian/spouse is currently serving on active duty"
	AND
	Military Stationed in California is "Yes"

Additional Text:	Alt Question Text:  Parent/Guardian/Spouse: "Is the military member's assignment in California for educational purposes for 30 days or more?"
	Yes [radio button] No [radio button]
Response Options:	As shown in Question Text.
Pop-Up Help:	None
Field Error Check:	None
Page Error Check:	Required response if "Currently Stationed in California = Yes; else error message, "You must specify whether you or your parent/guardian/spouse is stationed in California for educational purposes for 30 days or more."
Notes:	This question was previously removed from CCCApply (Xap) in 2011, citing Legal Opinion 10-05. However, when correctly interpreted, in this case federal law trumps state law – providing the current military member (or spouse/dependent) has been assigned to CA for education purposes for more than 30 days.  residency table
	residency table
Data Element:	residency: military_stationed_ca_ed

#### Military: Stationed in California Education Start Date

Data Element:	military_stationed_ca_ed_start
Description:	
Format, Length:	date
Values:	
Allows Null:	
Default:	
Usage:	
Question Text:	
Conditions:	
Additional Text:	

Response Options:	
Pop-Up Help:	
Field Error Check:	
Page Error Check:	
Notes:	
Data Element:	

### Military: Stationed in California Education End Date

Data Element:	military_stationed_ca_ed_end
Description:	
Format, Length:	date
Values:	
Allows Null:	
Default:	
Usage:	
Question Text:	
Conditions:	
Additional Text:	
Response Options:	
Pop-Up Help:	
Field Error Check:	
Page Error Check:	

Notes:	
Data Element:	

#### Residency

The tables in this section show the fields that are populated from the Residency tab of the CCCApply standard application.

NOTE: The Residency page does not appear on the Application if:

- the Citizenship Status response makes residency unnecessary
- the application is started and submitted using the Noncredit application URL ("non\_credit=True")

#### **California Resident for Two Years**

Data Element:	ca_res_2_years
Description:	Applicant's response regarding residence in California since two years before RDD.
Format, Length:	boolean, 1
Values:	1 = True/Yes
	0 = False/No
Allows Null:	Yes
Default:	None
Usage:	
Notes:	NOTE: The Residency page does not appear on the Application if the Citizenship Status response makes residency unnecessary.
	residency table
Xap Field:	residentCAAtLeast2Years
Revision Log:	~~
Question Text:	Have you lived in California continuously since <rdd 2="" minus="" years="">? [radio button] Yes [radio button] No</rdd>
Conditions:	Always appears
	If Subject to Parent/Guardian is 'Yes', question text will begin: "Has your parent or guardian lived in California"
Additional Text:	None
Response Options:	As shown in Question Text.

Pop-Up Help:	Residence in California  When determining the length of time lived continuously in California, disregard absences from California for education, business, or vacation that did not affect your intent to maintain residency in California and did not involve activities as a resident of another state.
Field Error Check:	None
Page Error Check:	Required response; else error message, "You must specify whether or not <you guardian="" has="" have="" or="" parent="" your=""> lived in California since <rdd 2="" minus="" years="">."</rdd></you>
Notes:	None
Data Element:	residency: ca_res_2_years

# **Date Current Stay in California Began**

Data Element:	ca_date_current
Description:	Applicant's response to Date Current Stay in California Began
Format, Length:	Date, 10 (yyyy-mm-dd download format)
Values:	Valid date
Allows Null:	Yes
Default:	None
Usage:	
Notes:	residency table
Xap Field:	Date stay in CA began
Revision Log:	~~
Question Text:	When did your CURRENT stay in California begin?  Month Day Year [menu] [menu] [textbox] yyyy
Conditions:	Appears only if California Resident for 2 Years is 'No'.  If Subject to Parent/Guardian is 'Yes', question text will be: "When did your parent's or guardian's CURRENT stay in California begin?"
Additional Text:	None

Response Options:	Date: mm/dd/yyyy
Hover Help:	For Year field only: Specify the first day of <your guardian's="" or="" parent's="" your=""> current stay in California, disregarding temporary absences for education, business, or vacation.</your>
Pop-Up Help:	None
Field Error Check:	Day must be valid for month; else error message, "The day you selected is not valid for the month you selected."
	If mm/dd is February 29, year must be a leap year; else error message, "The day you selected is not valid for the year you entered."
	Must be after <rdd> minus 2 years; else error message, "You have indicated that you have not lived in California continuously since <rdd 2="" minus="" years="">, but the date you entered for the beginning of your current stay in California is before<rdd 2="" minus="" years="">. Please correct the incorrect response."</rdd></rdd></rdd>
	Must not be after <current_date>; else error message, "For the beginning of your current stay in California, you cannot enter a date after</current_date>
	<pre><current_date>. Please correct the date or check 'Not yet arrived in California."</current_date></pre>
Page Error Check:	Required response unless Not Yet Arrived in California is checked; else error message, "You must specify the date <you guardian="" or="" parent="" your=""> arrived in California, or check 'Not yet arrived in California'."</you>
Data Element:	residency: ca_date_current

#### **Not Yet Arrived in California**

Data Element:	ca_not_arrived
Description:	Whether applicant has checked the box for Not Yet Arrived in California
Format, Length:	boolean, 1
Values:	1 = True/Yes
	0 = False/No
Allows Null:	Yes
Default:	None
Usage:	
Notes:	residency table
Xap Field:	notCAResident
Revision Log:	~~

Question Text:	[checkbox] Not yet arrived in California	
Conditions:	Appears only if California Resident for 2 Years is 'No'.	
Additional Text:	None	
Response Options:	Checked or Unchecked	
Pop-Up Help:	None	
Field Error Check:	None	
Page Error Check:	None	
Notes:	Checking this box clears and disables the month, day, and year fields.	
Data Element:	residency: ca_not_arrived	

### **State College Employee**

ca_college_employee
Whether applicant is a full-time employee, or spouse/dependent of a full-time employee, of a state college
boolean, 1
1 = True/Yes 0 = False/No
Yes
Set default to "Null" if question is hidden
residency table
March 2019
Are you or your spouse a full-time employee of any of the following colleges/universities?  California Community College  California State University or College

	University of California
	Maritime Academy
	[radio button] Yes [radio button] No
Conditions:	Appears only if user selects one or more Out-of-State activities and the most recent year is within 2 years of the RDD
	If Subject to Parent/Guardian is 'Yes', question text will begin: "Is your parent or guardian a full-time employee"
Additional Text:	None
Response Options:	As shown in Question Text.
Hover Help:	"Click Yes if <you guardian="" or="" parent="" spouse="" your=""> is a full-time employee of one of the listed institutions. Otherwise, click No." [Spanish: "Haga clic en Yes si <usted cónyuge="" guarda="" o="" padre=""> están como empleado de tiempo completo con credenciales de una escuela pública de California y se están inscribiendo en este colegio p los propósitos de cumplimiento de requisitos relacionados con la credencial. De lo contrario, haga clic en No."]</usted></you>
Pop-Up Help:	None
Field Error Check:	None
Page Error Check:	Required selection if displayed onscreen; else error message, "You must indicate whether or not <you guardian="" or="" parent="" spouse="" your=""> is a full-time employee of one of the listed colleges / universities."</you>
Notes:	None
Data Element:	residency: ca_college_employee

# **Public School Employee**

Data Element:	ca_school_employee	
Description:	Whether applicant is a full-time credentialed employee of a California public school enrolling in college to fulfill credential-related requirements.	
Format, Length:	boolean, 1	

1 = True/Yes 0 = False/No
Yes
Set to "Null" if question is hidden.
residency table
March 2019
Are you a full-time credentialed employee of a California public school enrolling in college for purposes of fulfilling credential-related requirements?
[radio button] Yes [radio button] No
Appears only if user selects one or more Out-of-State activities and the most recent year is within 2 years of the RDD
If Subject to Parent/Guardian is 'Yes', question text will begin: "Is your parent or guardian a full-time"
None
As shown in Question Text.
None
None
Required selection if displayed on screen; else error message, "You must indicate whether or not you are a fulltime credentialed employee of a California public school enrolling in college for purposes of fulfilling credential-related requirements."
None
residency: ca_school_employee
,

# **Seasonal Agricultural Worker**

Data Element:	ca_seasonal_ag
Description:	Whether applicant has been employed as a seasonal agricultural worker for at least a total of two months of each of the past two years.
Format, Length:	boolean, 1
Values:	1 = True/Yes
	0 = False/No
Allows Null:	Yes
Default:	Set to "Null" if question is hidden
Usage:	
Notes:	residency table
Xap Field:	agriculturalEmployee
Question Text:	Have you been employed as a seasonal agricultural worker for at least a total of two months in each of the past two years?
	[radio button] Yes [radio button] No
Conditions:	Appears only if user selects one or more Out-of-State activities and the most recent year is within 2 years of the RDD
	If Subject to Parent/Guardian is 'Yes', question text will begin: "Has your parent or guardian been employed"
Additional Text:	None
Response Options:	As shown in Question Text.
Hover Help:	[Spanish: "Haga clic en Yes si <usted guarda="" o="" padre="" su=""> han sido empleado como un trabajador de agricultura temporal durante dos meses o más en cada uno de los últimos dos años. De lo contrario, haga clic en No."]</usted>
Pop-Up Help:	None
Field Error Check:	None

Page Error Check:	Required selection if appears onscreen; else error message, "You must indicate whether or not <you guardian="" has="" have="" or="" parent="" your=""> been employed as a seasonal agricultural worker for at least a total of two months in each of the past two years."</you>
Notes:	None
Data Element:	residency: ca_seasonal_ag

#### **Homeless Youth**

Data Element:	homeless_youth
Description:	Whether applicant has been determined to be a homeless youth at any time within the last 24 months.
Format, Length:	boolean, 1
Values:	1 = True/Yes
	0 = False/No
	IF YES – Trigger Integrity Flag 40  "Applicant is <b>under 25 years</b> and has been determined Homeless within last 24 months by authorized agencies."
Allows Null:	Yes
Default:	If <no_perm_address_homeless> = 1 (True/Yes) then set <homeless_youth> to Yes.</homeless_youth></no_perm_address_homeless>
Notes:	residency table
Question Text:	At any time in the last 24 months were you determined to be homeless by any of the following?
	High school or school district homeless liaison
	<ul> <li>Emergency shelter or transitional housing program</li> <li>Director of a runaway or homeless youth basic center or transitional living program</li> </ul>
	[radio button] Yes [radio button] No
Conditions:	Only appears on the Residency page if applicant is under 25 years old at time of application.
	If <no_perm_address_homeless> checkbox – in the OpenCCC Account = Yes, the set default to Yes on this question.</no_perm_address_homeless>
Additional Text:	None

Response Options:	As shown in Question Text.
Field Error Check:	None
Page Error Check:	If displayed, required selection; else error message, "Required user response if question is displayed; else error message, "You must select Yes or No to specify whether you have been determined homeless anytime within the last 24 months. If you have been determined homeless, select "Yes" and contact the Admissions Office to present verification."  Must be "Yes/True" if <no_perm_address_homeless> is Yes/True, else error message, "We found a conflict in your responses. You must provide a Permanent Address or select "yes" to indicate that you have been homeless within the last 24 months."  Must be "Yes/True" if <no_mailing_address_homeless> is Yes/True, else error message, "We found a conflict in your responses. You must provide a Current Mailing Address or select "yes" to indicate that you have been homeless within the last 24 months."</no_mailing_address_homeless></no_perm_address_homeless>
Notes:	Added in March 2017 per AB 801 – Homeless Youth  If YES then trigger Integrity Flag 40: "Applicant is under 25 years and has been determined Homeless within last 24 months by authorized agencies."
Data Element:	residency: homeless_youth

#### **Foster Youth in California**

Data Element:	ca_foster_youth
Description:	Whether applicant is a current or former Foster Youth in California and under 20 years of age at RDD.
Format, Length:	boolean, 1

	Value	Meaning	Logic
	1	AB669 Eligibility = Yes	(foster_youth_status=1 OR =2 OR =6) AND (RDD* minus Birthdate < 20 years)
	0	AB669 Eligibility = No	Logic: (foster_youth_status=0 OR =3 OR =4 OR =5) OR (RDD* minus Birthdate is >= 20 years)
	* RDD = Residency Determination Date: 1 day before term: date_start		
Allows Null:	Yes		
Default:	None		
Usage:	To align with the updated requirements for AB12, this field was removed from the residency logic (Area B) and replaced with new logic (see Residency Area B Logic). The field will still populate based on the logic detailed under Values.		
Notes:	This question became obsolete and was removed from the application based on new requirements for AB 194 and MIS SG03. The database field is still being populated but is no longer used in the residency algorithm.		
Xap Field:	under20FosterYouthCA		
Revision Log:	March 31, 2016		
Response Options:			
Pop-Up Help:	None		
Field Error Check:	None		
Notes:	This database field is still being populated. residency table		
Data Element:	residency: ca_foster_youth		

#### **Foster Youth Status**

Data Element:	foster_youth_status	
Description	Indicates the Foster Vouth status of the applicant based on their screen input	
Description:	Indicates the Foster Youth status of the applicant based on their screen input.	
Format, Length:	char 1	
Values:	Set the value for this field as follows:	
	0 = The response to "Have you ever been in <u>Court Ordered Foster Care</u> ?" is No.	
	Set the field based on the option selected when Foster Care question is Yes and the additional question text displays with radio buttons:	
	1 = I am currently in foster care (including extended foster care after age 18).	
	2 = I exited the foster care system <i>on or after</i> my 16th birthday.	
	3 = No longer used	
	4 = No longer used	
	5 = I exited the foster care system <i>before</i> my 16th birthday.	
	6 = I am not sure at what age I exited foster care.	
Allows Null:	Yes	
Default:	None	
Usage:		
Notes:	residency table	
Revision Log:	June 28, 2019	
Question Text:	Have you ever been in <u>court-ordered foster care</u> ?	
	(See additional text below)	
	(See additional text sellow)	
Conditions:	If the Residency page is displayed, this question will always appear.	
Additional Text:	When did you exit foster care?	
Additional Text.	I am currently in foster care (including extended foster care after age 18).	
	I exited the foster care system on or after my 16th birthday.	
	I exited the foster care system before my 16th birthday.	
	I am not sure at what age I exited foster care.	
Response Options:	Required fields:	
	For the Yes/No question, if not selected, error message is: "Please indicate if you have ever been in court-ordered foster care."	
	When the Yes/No question = Yes, one of the options must be selected. If no option is selected, error message is: "Please select one of the foster care options."	

Hover Help:	[Spanish: "Por favor indique, si o no ha estado alguna vez colocado en Cuidado Adoptivo ordenado por el tribunal."]
Pop-Up Help:	The "Have you ever been in <u>Court Ordered Foster Care</u> ?" question link opens the following pop-up help:
	Court-Ordered Foster Care
	You have been in foster care if you were removed from your biological family through an order by a court, which can include placement with foster parents, in a group home, or with relatives/extended family members. If you were living with relatives you must have been placed through the foster care system by an order of the court.
	Foster Care includes, but is not limited to, placement in out-of-home care under the supervision of the Juvenile Probation Department. As long as you were placed within the foster care system by order of a court, you were in foster care. Having a legal guardian does not necessarily mean that you have been in foster care. If you need assistance with determining whether you were in foster care, you can contact the California Foster Care Ombudsman's office at (877) 846-1602 or <a href="mailto:fosteryouthhelp@dss.ca.gov">fosteryouthhelp@dss.ca.gov</a> .
	The "When did you exit foster care?" link renders a help pop-up which reads:
	Foster Youth Exit Cases
	Reasons for exiting foster can include adoption, entering legal guardianship, reunification with parent(s), emancipation at age 18, or disqualification or voluntary exit after age 18.
	Not Sure
	If you need assistance with determining when you exited foster care, you can contact the California Foster Care Ombudsman's office at (877) 846-1602 or <a href="mailto:fosteryouthhelp@dss.ca.gov">fosteryouthhelp@dss.ca.gov</a> .
Field Error Check:	None
Page Error Check:	None
Notes:	2019: Question text and the response options were updated in June 2019 per SB906
	Question revised in 2016 to better align data values with MIS and AB12.
	See Appendix A: Submission Calculations Service Residency: Area B logic, Step 4. AB669 approved in 2009.
	Question revised in 2013.
Data Element:	residency: foster_youth_status

### **Foster Youth Priority**

Data Element:	foster_youth_priority
Description:	Calculated result for AB194 eligibility. Eligibility is defined as being a current foster youth or former foster youth who was in foster care as of the applicant's 18th birthday and under age 25.

Format, Length:	boolean, 1	1		
Values:	AFTER the foster_youth_status field has been set, set the value of foster_youth_priority as follows:			
	Value	Meaning	Logic	
	1	AB194 Eligibility = Yes	(foster_youth_status=1 OR =2 OR =3 OR =4 OR =6) AND (RDD* minus Birthdate < 25 years) THEN set Flag 71	
	0	AB194 Eligibility = No	(foster_youth_status =0 OR =5) OR (RDD* minus Birthdate is >= 25 years)	
	* RDD	= Residency Determination Dat	e: 1 day before term: date_start	
Allows Null:	Yes			
Default:	None			
Usage:	Calculated result for AB194 eligibility.  This field triggers Integrity Flag 71 (the applicant is eligible for Foster Youth Priority registration) if the value after calculation = 1.  See Appendix A: Table E– Integrity Flags for specific language.			
Notes:	The Foster Youth Priority field is the only trigger for Integrity Flag 71. The Integrity Flag 71 is triggered if the value after calculation is "1" (meaning the applicant is eligible for Foster Youth Priority registration).			
	See Table E. Residency Integrity Flags, here: <u>Appendix A: Submission Calculation Logic &amp; Residency Algorithm</u> .			
	residency table			
Xap Field:	fosterYouthPriority			
Revision Log:	1/29/16			

#### **Foster Youth MIS**

Data Element:	foster_youth_mis	
Description:	Derived field based on foster_youth_status.	
Format, Length:	boolean, 1	

Values:	AFTER the follows:	AFTER the foster_youth_status field has been set, set the value of foster_youth_mis as follows:		
	Value	Meaning	Logic	
	1	MIS SG03 = 1	foster_youth_status=1 OR =2 OR =3 OR =4 OR =5	
	0	MIS SG03 = 0	foster_youth_status=0	
		_	nd = 4 are no longer used, they remain in the logic for es should appear, they will be considered eligible.	
Allows Null:	Yes	Yes		
Default:	None	None		
Usage:				
Notes:		In CCCApply, this field is case sensitive (lower) = foster_youth_mis residency table		
Xap Field:	fosterYou	fosterYouthMIS		
Revision Log:	1/29/16	1/29/16		

### **Declared Residency Outside California for Taxes**

Data Element:	ca_outside_tax	
Description:	Response to whether applicant (or parent/guardian) has declared residency in another state for state income tax purposes in the 2 years prior to RDD	
Format, Length:	boolean, 1	
Values:	Values = True / False / Null	
	1 = True	
	0 = False	
	Null	
Allows Null:	Yes	
	IF the question is displayed:	
Default:	<ul> <li>IF checkbox is NOT empty, value = True</li> <li>IF checkbox IS EMPTY, then value = False</li> </ul>	

	IF question is hidden:	
	Set value = Null	
	NOTE: IF hidden, such as in the Noncredit application, then default to NULL	
Usage:	For a standard application, it will default to False, unless the user checks the checkbox.	
Notes:	residency table	
Revision Log:	Combined all original Out-of-State Activity questions (question text & response options) to one, combined question with optional checkbox responses as shown in <i>Question Text</i>	
Question Text:	"As of <rdd 2="" minus="" years="">, have you engaged in any of the following activities? Check each activity that applies."</rdd>	
	[checkbox] I paid taxes outside of California	
	[checkbox] I registered to vote outside of California	
	[checkbox] I declared residency at a college or university outside of California	
	[checkbox] I filed for a lawsuit or divorce outside of California	
	If Subject to Parent/Guardian is 'Yes', question text will be:	
	As of <rdd 2="" minus="" years="">, has your parent or guardian engaged in any of the following activities?" Check each activity that applies."</rdd>	
	[checkbox] Taxes were paid outside of California	
	[checkbox] Registered to vote outside of California	
	[checkbox] Declared residency at a college or university outside of California	
	[checkbox] Filed for a lawsuit or divorce outside of California	
Conditions:	If the Residency page is displayed, this question will always appear.	
Additional Text:	None	
Response Options:	As shown in Question Text.	
Hover Help:	[Spanish: "Haga clic en Yes si <rdd 2="" minus="" years="">, <si guarda="" o="" padre="" su="" usted=""> presentó una declaración de impuestos como residente de un estado que no sea California. De lo contrario, haga clic en No."]</si></rdd>	
Pop-Up Help:	None	
Field Error Check:	None	

Page Error Check:	Optional response.		
Notes:	None		
Data Element:	residency: ca_outside_tax		

### **Declared Residency Outside California for Taxes Year**

Data Element:	ca_outside_tax_year		
Description:	Most recent year indicated for declaring residency in another state for state income tax purposes		
Format, Length:	Date, 10 (yyyy-mm-dd download format)		
Values:	UI entry: Integer, between <rddyear> and <rddyear 2="" –=""></rddyear></rddyear>		
Allows Null:	Yes		
Default:	None		
Usage:			
Notes:	residency table		
Xap Field:	yearNonCAResForTax		
Revision Log:	~~		
Question Text:	If Yes, what was the most recent year? [textbox]		
Conditions:	Appears only if Residency Outside California for Taxes is 'Yes'.		
Additional Text:	None		
Response Options:	Four-digit year.		

Hover Help:	"Enter the year in which <you guardian="" or="" parent="" your=""> most recently filed an income tax return as a resident of a state other than California." [Spanish: "Entre el año en que <usted guarda="" o="" padre="" su=""> más recientemente presentó una declaración de impuestos como residente de un estado que no sea California."]</usted></you>
Pop-Up Help:	None
Field Error Check:	Must be year portion of <rdd>, <rdd 1="" minus="" year="">, or <rdd 2="" minus="" years="">; else error message, "For '<have guardian="" has="" or="" parent="" you="" your=""> declared residency in another state for state income tax purposes', the year must be between <rddyear 2="" minus="" years=""> and <rddyear>."</rddyear></rddyear></have></rdd></rdd></rdd>
Page Error Check:	Required response; else error message, "You must specify the year that <you guardian="" or="" parent="" your=""> declared residency in another state for state income tax purposes."</you>
Notes:	None
Data Element:	residency: ca_outside_tax_year

#### **Registered to Vote Outside California**

Data Element:	ca_outside_voted		
Description:	Response to whether applicant (or parent/guardian) has registered to vote in another state in the 2 years prior to RDD		
Format, Length:	boolean, 1		
Values:	Values = True / False / Null		
	1 = True		
	0 = False		
	Null		
Allows Null:	Yes		
	IF the question is displayed:		
Default:	<ul> <li>IF checkbox is NOT empty, value = True</li> <li>IF checkbox IS EMPTY, then value = False</li> </ul>		

	IF question is hidden:
	Set value = Null
	NOTE: IF hidden, such as in the Noncredit application, then default to NULL
Usage:	For a standard application, it will default to False, unless the user checks the checkbox.
Notes:	residency table
	March 2019
Revision Log:	Combined all original Out-of-State Activity questions (question text & response options) to one, combined question with optional checkbox responses as shown in <i>Question Text</i>
Question Text:	"As of <rdd 2="" minus="" years="">, have you engaged in any of the following activities? Check each activity that applies."</rdd>
	[checkbox] I paid taxes outside of California
	[checkbox] I registered to vote outside of California
	[checkbox] I declared residency at a college or university outside of California
	[checkbox] I filed for a lawsuit or divorce outside of California
	If Subject to Parent/Guardian is 'Yes', question text will be:
	As of <rdd 2="" minus="" years="">, has your parent or guardian engaged in any of the following activities?" Check each activity that applies."</rdd>
	[checkbox] Taxes were paid outside of California
	[checkbox] Registered to vote outside of California
	[checkbox] Declared residency at a college or university outside of California
	[checkbox] Filed for a lawsuit or divorce outside of California
Conditions:	If the Residency page is displayed, this question will always appear.
Additional Text:	None
Response Options:	As shown in Question Text.
Hover Help:	[Spanish: "Haga clic en Yes si, desde <rdd 2="" minus="" years="">, <si guarda="" han="" o="" padre="" su="" usted=""> registrado p votar en un estado que no sea California. De lo contrario, haga clic en No."]</si></rdd>
Pop-Up Help:	None
Field Error Check:	None

Page Error Check:	Optional response.
Notes:	None
Data Element:	residency: ca_outside_voted

# Registered to Vote Outside California: Year

Data Element:	ca_outside_voted_year
Description:	Most recent year indicated for registering to vote in another state
Format, Length:	Date, 10 (yyyy-mm-dd download format)
Values:	UI entry: Integer, between <rddyear> and <rddyear 2="" –=""></rddyear></rddyear>
Allows Null:	Yes
Default:	None
Usage:	
Notes:	residency table
Xap Field:	yearRegisteredVoterInNonCAState
Revision Log:	~~
	If Vest what was the most recent was 2 [tauth out
Question Text:	If Yes, what was the most recent year? [textbox]
Conditions:	Appears only if Registered To Vote Outside California is 'Yes'.
Additional Text:	None
Response Options:	Four-digit year.

Hover Help:	"Enter the year in which <you guardian="" or="" parent="" your=""> most recently registered to vote in a state other than California."</you>
	[Spanish: "Entre el año en que <usted guarda="" o="" padre="" su=""> más recientemente registro p votar en un estado que no sea California."]</usted>
Pop-Up Help:	None
Field Error Check:	Must be year portion of <rdd>, <rdd 1="" minus="" year="">, or <rdd 2="" minus="" years="">; else error message, "For '<have guardian="" has="" or="" parent="" you="" your=""> registered to vote in another state', the year must be between <rddyear 2="" minus="" years=""> and <rddyear>."</rddyear></rddyear></have></rdd></rdd></rdd>
Page Error Check:	Required response; else error message, "You must specify the year that <you guardian="" or="" parent="" your=""> registered to vote in another state."</you>
Notes:	None
Data Element:	residency: ca_outside_voted_year

# **Residence for College Outside California**

Data Element:	ca_outside_college
Description:	Response to whether applicant (or parent/guardian) has declared residency outside California to attend a college or university in the 2 years prior to RDD
Format, Length:	boolean, 1
Values:	Values = True / False / Null
	1 = True
	0 = False
	Null
Allows Null:	Yes
Default:	<ul> <li>IF the question is displayed:</li> <li>IF checkbox is NOT empty, value = True</li> <li>IF checkbox IS EMPTY, then value = False</li> </ul>
	IF question is hidden:

	Set value = Null
	NOTE: IF hidden, such as in the Noncredit application, then default to NULL
Usage:	For a standard application, it will default to False, unless the user checks the checkbox.
Notes:	residency table
Xap Field:	residentAtNonCACollege
	March 2019
Revision Log:	Combined all original Out-of-State Activity questions (question text & response options) to one, combined question with optional checkbox responses as shown in <i>Question Text</i>
Question Text:	"As of <rdd 2="" minus="" years="">, have you engaged in any of the following activities? Check each activity that applies."</rdd>
	[checkbox] I paid taxes outside of California
	[checkbox] I registered to vote outside of California
	[checkbox] I declared residency at a college or university outside of California
	[checkbox] I filed for a lawsuit or divorce outside of California
	If Subject to Parent/Guardian is 'Yes', question text will be:
	As of <rdd 2="" minus="" years="">, has your parent or guardian engaged in any of the following activities?" Check each activity that applies."</rdd>
	[checkbox] Taxes were paid outside of California
	[checkbox] Registered to vote outside of California
	[checkbox] Declared residency at a college or university outside of California
	[checkbox] Filed for a lawsuit or divorce outside of California
Conditions:	If the Residency page is displayed, this question will always appear.
Additional Text:	None
Response Options:	As shown in Question Text.
Hover Help:	[Spanish: "Haga clic en Yes si, desde <rdd 2="" minus="" years="">, <si guarda="" han="" o="" padre="" su="" usted=""> declarado residencia en un colegio o Universidad en un estado que no sea California. De lo contrario, haga clic en No."]</si></rdd>
Pop-Up Help:	None

Field Error Check:	None
Page Error Check:	Optional response.
Notes:	None
Data Element:	residency: ca_outside_college

# **Residence for College Outside California: Year**

Data Element:	ca_outside_college_year
Description:	Most recent year indicated for declaring residency outside California to attend a college or university
Format, Length:	Date, 10 (yyyy-mm-dd download format)
Values:	UI entry: Integer, between <rddyear> and <rddyear 2="" –=""></rddyear></rddyear>
Allows Null:	Yes
Default:	None
Usage:	
Notes:	residency table
Xap Field:	yearResidentAtNonCACollege
Revision Log:	~~
Question Text:	If Yes, what was the most recent year? [textbox]
Conditions:	Appears only if Residence for College Outside California is 'Yes'.
Additional Text:	None
Response Options:	Four-digit year.

Hover Help:	"Enter the year in which <you guardian="" or="" parent="" your=""> most recently declared residency at a college or university in a state other than California."</you>
	[Spanish: "Entre el año en que <usted guarda="" o="" padre="" su=""> más recientemente declaró residencia en un colegio o Universidad en un estado que no sea California."]</usted>
Pop-Up Help:	None
Field Error Check:	Must be year portion of <rdd>, <rdd 1="" minus="" year="">, or <rdd 2="" minus="" years="">; else error message, "For '<have guardian="" has="" or="" parent="" you="" your=""> declared residency at an out-of-state college or university', the year must be between <rddyear 2="" minus="" years=""> and <rddyear>."</rddyear></rddyear></have></rdd></rdd></rdd>
Page Error Check:	Required response; else error message, "You must specify the year that <you guardian="" or="" parent="" your=""> declared residency at an out-of-state college or university."</you>
Notes:	None
Data Element:	residency: ca_outside_college_year

# **Lawsuit Outside California**

	T
Data Element:	ca_outside_lawsuit
Description:	Response to whether applicant (or parent/guardian) has instituted a legal petition outside California in the 2 years prior to RDD
Format, Length:	boolean, 1
Values:	Values = True / False / Null
	1 = True
	0 = False
	Null
Allows Null:	Yes
Default:	IF the question is displayed:
	<ul> <li>IF checkbox is NOT empty, value = True</li> <li>IF checkbox IS EMPTY, then value = False</li> </ul>
	IF question is hidden:

	Set value = Null
Usage:	NOTE: IF hidden, such as in the Noncredit application, then default to NULL
	For a standard application, it will default to False, unless the user checks the checkbox.
Notes:	residency table
Xap Field:	lawsuitNonCAState
Revision Log:	March 2019
	Combined all original Out-of-State Activity questions (question text & response options) to one, combined question with optional checkbox responses as shown in <i>Question Text</i>
Question Text:	"As of <rdd 2="" minus="" years="">, have you engaged in any of the following activities? Check each activity that applies."</rdd>
	[checkbox] I paid taxes outside of California
	[checkbox] I registered to vote outside of California
	[checkbox] I declared residency at a college or university outside of California
	[checkbox] I filed for a lawsuit or divorce outside of California
	If Subject to Parent/Guardian is 'Yes', question text will be:
	As of <rdd 2="" minus="" years="">, has your parent or guardian engaged in any of the following activities?" Check each activity that applies."</rdd>
	[checkbox] Taxes were paid outside of California
	[checkbox] Registered to vote outside of California
	[checkbox] Declared residency at a college or university outside of California
	[checkbox] Filed for a lawsuit or divorce outside of California
Conditions:	If the Residency page is displayed, this question will always appear.
Additional Text:	None
Response Options:	As shown in Question Text.
Hover Help:	[Spanish: "Haga clic en Yes si, desde <rdd 2="" minus="" years="">, <si guarda="" o="" padre="" su="" usted=""> presentó una demanda o un divorcio como residente en un estado que no sea California. De lo contrario, haga clic en No."]</si></rdd>
Pop-Up Help:	None
Field Error Check:	None

Page Error Check:	Optional response.
Notes:	None
Data Element:	residency: ca_outside_lawsuit

### **Lawsuit Outside California: Year**

Data Element:	ca_outside_lawsuit_year
Description:	Most recent year indicated for petitioning for a lawsuit or a divorce as a resident in another state
Format, Length:	Date, 10 (yyyy-mm-dd download format)
Values:	UI entry: Integer, between <rddyear> and <rddyear 2="" –=""></rddyear></rddyear>
Allows Null:	Yes
Default:	None
Usage:	
Notes:	residency table
Xap Field:	yearLawsuitOutsideCalifornia
Revision Log:	~~
Question Text:	If Yes, what was the most recent year? [textbox]
Conditions:	Appears only if Lawsuit Outside California is 'Yes'.
Additional Text:	None
Response Options:	Four-digit year.

Hover Help:	"Enter the year in which <you guardian="" or="" parent="" your=""> most recently petitioned for a lawsuit or a divorce as a resident in a state other than California."  [Spanish: "Entre el año en que <usted guarda="" o="" padre="" su=""> más recientemente presentó una demanda o un divorcio como residente en un estado que no sea California."]</usted></you>
Pop-Up Help:	None
Field Error Check:	Must be year portion of <rdd>, <rdd 1="" minus="" year="">, or <rdd 2="" minus="" years="">; else error message, "For '<have guardian="" has="" or="" parent="" you="" your=""> petitioned for a lawsuit or a divorce as a resident in another state', the year must be between <rddyear 2="" minus="" years=""> and <rddyear>."</rddyear></rddyear></have></rdd></rdd></rdd>
Page Error Check:	Required response; else error message, "You must specify the year that <you guardian="" or="" parent="" your=""> petitioned for a lawsuit or a divorce as a resident in another state."</you>
Notes:	None
Data Element:	residency: ca_outside_lawsuit_year

# **Residency Status**

	·
Data Element:	res_status
Description:	Applicant's preliminary residency status as calculated by the Residency Algorithm in the Appendix A: Submission Calculations Service.
Format, Length:	bpchar, 1
Values:	<ul> <li>1 = Resident</li> <li>2 = Possible Resident. Documentation Required.</li> <li>3 = Non-resident</li> </ul>
	N = Noncredit / Exempt
Allows Null:	No
Default:	None
Usage:	Used by colleges as a preliminary indication of residency. Colleges have the responsibility to obtain appropriate documentation and make a final residency determination for every applicant.

Notes:	Populated by Submission Calculation Service (Residency Algorithm); for details, see Appendix A: Submission Calculation Service specification. residency table <u>Appendix A: Submission Calculation Logic &amp; Residency Algorithm</u>
Xap Field:	residencyStatus
Revision Log:	March 2019 – New value added = "N" = Noncredit/exempt – residency-determination exempt per AB3101. See Noncredit Status field.

# **Residency Status Change**

Data Element:	res_status_change
Description:	Whether applicant's Residency Status is different than the Residency Status calculated in previous application(s)
Format, Length:	boolean, 1
Values:	1 = True/Yes 0 = False/No
Allows Null:	No
Default:	None
Usage:	Alerts colleges to potential residency fraud.
Notes:	Populated by Submission Calculation Service (Residency Algorithm); for details, see Appendix A: Submission Calculation Service specification.  This data element may evolve as college needs regarding residency change information are explored further. residency table  Appendix A: Submission Calculation Logic & Residency Algorithm
Xap Field:	residencyStatusChange
Revision Log:	~~

# **Previous Residency Date**

Data Element:	res_prev_date
Description:	Date of most recent application when applicant's Residency Status was different than the Residency Status calculated for this application
Format, Length:	date, 10 (yyyy-mm-dd download format)
Values:	Valid date
Allows Null:	Yes
Default:	None
Usage:	Alerts colleges to potential residency fraud.
Notes:	Populated by Submission Calculation Service (Residency Algorithm); for details, see Appendix A: Submission Calculation Service specification.  This data element may evolve as college needs regarding residency change information are explored further. residency table  Appendix A: Submission Calculation Logic & Residency Algorithm
Xap Field:	previousResidencyDate
Revision Log:	~~

# **Residency Integrity Flags**

Data Element:	integrity_flags
Description:	Residency Integrity Flags generated by the Residency Algorithm in the Submission Calculation Service
Format, Length:	character varying(255)

Values:	2-character codes, comma-delimited.
	Codes are sorted in ascending order.
	For valid codes and their meanings, see the table of Residency Integrity Flags in <u>Table E:</u> <u>Residency Integrity Flags in Appendix A: Submission Calculation Service</u> specification.
Allows Null:	No
Default:	None
Usage:	Alerts college A&R personnel to reasons for the preliminary residency and ineligibility calculations and/or to responses that might require documentation or warrant special attention when making a final residency determination or admission decision.
Notes:	Populated by Submission Calculation Service (Residency Algorithm); for details, see <a href="Appendix A: Submission Calculation Logic &amp; Residency Algorithm">Appendix A: Submission Calculation Logic &amp; Residency Algorithm</a> .  residency table
	Appendix A: Submission Calculation Logic & Residency Algorithm
Xap Field:	integrityFlags

# **Ineligible for Admission Flag**

Data Element:	adm_ineligible
Description:	Applicant's eligibility for admission as calculated by the Submission Calculation Service
Format, Length:	smallint, 1
Values:	0 = Applicant is eligible for admission
	1 = Applicant is ineligible for admission
	2 = Applicant is HS grad under 18 as of RDD; eligible for admission with documentation
Allows Null:	No
Default:	None
Usage:	Alerts colleges to applicants who are not, or may not be, eligible for admission.

Notes:	Populated by Submission Calculation Service; for details, see Appendix A: Submission Calculation Service specification.
	residency table
	Appendix A: Submission Calculation Logic & Residency Algorithm
Xap Field:	ineligibilityFlag

# **Eligible for AB540 Waiver**

Data Element:	elig_ab540
Description:	Whether applicant is eligible for AB540 tuition waver, as determined by the Submission Calculation Service
Format, Length:	boolean, 1
Values:	1 = True/Yes 0 = False/No
Allows Null:	No
Default:	None
Usage:	Alerts college Financial Aid personnel to applicants who are eligible for AB540 tuition waiver.  Determines whether AB540 information and links are included on the Links and Opportunities page.
Notes:	Populated by Submission Calculation Service; for details, see CCCApply Appendix A: Submission Calculations Service specification.
	residency table  Appendix A: Submission Calculation Logic & Residency Algorithm
Xap Field:	eligibleForWaiver

# **Financial Aid Referral Flag**

Data Element:	fin_aid_ref

Description:	Whether applicant has indicated interest in or need for financial aid, as determined by the Submission Calculation Service.
Format, Length:	boolean, 1
Values:	1 = True/Yes 0 = False/No
Allows Null:	No
Default:	None
Usage:	Alerts college Financial Aid personnel to applicants who are interested in financial aid.  Determines whether FAFSA link (and later, BOGFW link) is included on the Links and Opportunities page.
Notes:	residency table  Appendix A: Submission Calculation Logic & Residency Algorithm
Xap Field:	financialAidReferral

#### **Needs & Interests**

The tables in this section show the data element information for the fields that are populated on the Needs & Interests tab of the CCCApply Standard & Noncredit Applications.

Once an applicant submits their application, their responses to the needs and interests questions are mapped and stored in the submitted\_application table (i.e. a response to "Comfortable with English" is stored in the comfortable\_english column) and are available for download.

#### **Summary Table of Needs & Interests Values**

The values below represent a summary of the values stored in the system ni\_id table as displayed below. Once an applicant's application is submitted, responses to these questions are stored and available for download from the single submitted\_application table. For details on the values you can download, see the tables in that follow the table below.

ni_id	Question
1	Comfortable with English = No
2	Financial Aid Info = Yes
3	Receiving TANF, SSI, General Assistance = Yes
4	Foster Youth = Yes (Question removed from application – October 2014)
5	Athletic Interest = Yes, including intercollegiate
6	Athletic Interest = Yes, but not intercollegiate
7	Academic Counseling/Advising = Yes (checked)
8	Basic Skills (reading, writing, math) = Yes (checked)
9	CalWorks = Yes (checked)
10	Career Planning = Yes (checked)
11	Child Care = Yes (checked)
12	Counseling - Personal = Yes (checked)
13	DSPS - Disabled Student Programs and Services = Yes (checked)
18	Employment Assistance = Yes (checked)
14	EOPS - Extended Opportunity Programs and Services = Yes (checked)
15	ESL - English as a Second Language = Yes (checked)

16	Health Services = Yes (checked)
17	Housing Information = Yes (checked)
19	Online Classes = Yes (checked)
20	Re-entry Program (after 5 years out) = Yes (checked)
21	Scholarship Information = Yes (checked)
22	Student Government = Yes (checked)
23	Testing, Assessment, Orientation = Yes (checked)
24	Transfer Information = Yes (checked)
25	Tutoring Services = Yes (checked)
26	Veterans Services = Yes (checked)

# **Comfortable With English**

Data Element:	comfortable_english
Description:	Question to assess applicant's comfort level in reading/writing English.
Format:	boolean
Length:	Downloads as "t" or "f" when format length is set to 1, or "true" or "false" if format length is set to 5
Question Text:	Are you comfortable reading and writing English?
	Yes [radio button, clearable] No [radio button, clearable]
Conditions:	Does not appear to the user if the application is started and submitted using the Noncredit application URL ("non_credit=True")
Additional Text:	None
Response Options:	Yes radio button, No radio button, or no selection
Allows Null:	Yes
Pop-Up Help:	None
Field Error Check:	None
Page Error Check:	None

Notes:	In 2003, the current form of this question was implemented to better identify applicants who might need language assistance. Response is optional.
Revision Log:	March 2019

#### **Financial Aid Information**

Data Element:	financial_assistance
Description:	Question that allows applicant to express interest in receiving information about money for college
Format:	boolean
Length:	Downloads as "t" or "f" when format length is set to 1, or "true" or "false" if format length is set to 5
Question Text:	Are you interested in receiving information about money for college?
	Yes [radio button, clearable] No [radio button, clearable]
Conditions:	Does not appear to the user if the application is started and submitted using the Noncredit application URL ("non_credit=True").
Additional Text:	None
Response Options:	Yes radio button, No radio button, or no selection
Allows Null:	Yes
Pop-Up Help:	None
Field Error Check:	None
Page Error Check:	None
Notes:	None
Revision Log:	March 2019

# Receiving TANF, SSI, General Assistance

Data Element:	tanf_ssi_ga
Description:	To assess if the applicant is currently receiving TANF/CalWORKs, SSI, or General Assistance

Format:	boolean
Length:	Downloads as "t" or "f" when format length is set to 1, or "true" or "false" if format length is set to 5
Question Text:	Are you receiving TANF/CalWORKs, SSI, or General Assistance?
	Yes [radio button, clearable] No [radio button, clearable]
Conditions:	Does not appear to the user if the application is started and submitted using the Noncredit application URL ("non_credit=True").
Additional Text:	None
Response Options:	Yes radio button, No radio button, or no selection
Allows Null:	Yes
Pop-Up Help:	None
Field Error Check:	None
Page Error Check:	None
Notes:	None
Revision Log:	March 2019

# **Athletic Interest: Intercollegiate**

Data Element:	athletic_intercollegiate
Description:	On the Needs & Interests tab (Athletic Interest field group) applicant can indicate interest in intercollegiate team sports participation
Format:	boolean
Length:	Downloads as "t" or "f" when format length is set to 1, or "true" or "false" if format length is set to 5
Question Text:	Are you interested in participating in a sport while attending college?  [radio button] Yes, I am interested in one or more sports, including the possibility of playing on an <a href="intercollegiate team">intercollegiate team</a> .
Conditions:	Always  Does not appear to the user if the application is started and submitted using the Noncredit application URL ("non_credit=True").

Additional Text:	(Your response does not obligate you in any way. To be eligible to participate on an intercollegiate team, you must be enrolled in at least 12 units.)
Response Options:	Yes radio button or no selection
Allows Null:	Yes
Pop-Up Help:	Levels of College Sports
	California Community Colleges generally offer the opportunity to participate in sports at various levels, though not all colleges offer sports at all levels.
	At the highest level, <b>intercollegiate</b> teams (also called 'varsity teams') represent the college in competition against other colleges, typically in conferences under the authority of the California Community Colleges Athletic Association (CCCAA). For more about this level of college sports, see the website for the CCCAA ( <a href="https://www.cccaasports.org">www.cccaasports.org</a> (hyperlink opens in another tab/window) and the college's website. {Replace 'the college's website' with 'the <collegename> website (<url hyperlink="">)' if feasible}.</url></collegename>
	Intramural and club sports allow students to participate at a less rigorous level than the intercollegiate teams and/or to play a sport for which the college does not field an intercollegiate team. In intramural sports, several teams from the college play each other in college-sponsored competitions. In club sports, the clubs are sanctioned by the college but make or find their own opportunities for competition.
Field Error Check:	None
Page Error Check:	Required selection of one radio button in the Athletic Interest field group; else error message, "You must specify whether or not you are interested in participating in a sport while attending college."
Notes:	This question is intended to be used as a key for determining which applicants will receive a Title IX survey from the college.
Revision Log:	March 2019

#### **Athletic Interest: Intramural**

Data Element:	athletic_intramural
Description:	On the Needs & Interests tab (Athletic Interest field group) applicant can indicate interest in intramural sports participation.
Format:	boolean
Length:	Downloads as "t" or "f" when format length is set to 1, or "true" or "false" if format length is set to 5
Question Text:	Are you interested in participating in a sport while attending college?
	[radio button] Yes, I am interested in <u>intramural or club sports</u> , but not in playing on an intercollegiate team.
Conditions:	Does not appear to the user if the application is started and submitted using the Noncredit application URL ("non_credit=True").

Additional Text:	(Your response does not obligate you in any way. To be eligible to participate on an intercollegiate team, you must be enrolled in at least 12 units.)
Response Options:	Yes radio button or no selection
Allows Null:	Yes
Pop-Up Help:	Levels of College Sports
	California Community Colleges generally offer the opportunity to participate in sports at various levels, though not all colleges offer sports at all levels.
	At the highest level, <b>intercollegiate</b> teams (also called 'varsity teams') represent the college in competition against other colleges, typically in conferences under the authority of the California Community Colleges Athletic Association (CCCAA). For more about this level of college sports, see the website for the CCCAA ( <a href="https://www.cccaasports.org">www.cccaasports.org</a> (hyperlink opens in another tab/window) and the college's website. {replace 'the college's website' with 'the <collegename> website (<url hyperlink="">)' if feasible}</url></collegename>
	Intramural and club sports allow students to participate at a less rigorous level than the intercollegiate teams and/or to play a sport for which the college does not field an intercollegiate team. In intramural sports, several teams from the college play each other in
	college-sponsored competitions. In <b>club</b> sports, the clubs are sanctioned by the college but make or find their own opportunities for competition.
Field Error Check:	None
Page Error Check:	Required selection of one radio button in the Athletic Interest field group; else error message, "You must specify whether or not you are interested in participating in a sport while attending college."
Notes:	This question is intended to be used as a key for determining which applicants will receive a Title IX survey from the college.
Revision Log:	March 2019

### **Athletic Interest: No**

Data Element:	athletic_not_interested
Description:	On the Needs & Interests (Athletic Interest field group) applicant can indicate they are not interested in sports participation.
Format:	boolean
Length:	Downloads as "t" or "f" when format length is set to 1, or "true" or "false" if format length is set to 5
Question Text:	Are you interested in participating in a sport while attending college? [radio button] No, I am not interested in participating in a sport (beyond taking P.E. classes).

Conditions	Does not appear to the user if the application is started and submitted using the Noncredit
Conditions:	application URL ("non_credit=True").
Additional Text:	(Your response does not obligate you in any way. To be eligible to participate on an intercollegiate team, you must be enrolled in at least 12 units.)
Response Options:	No radio button or no selection
Allows Null:	Yes
Pop-Up Help:	None
Field Error Check:	None
Page Error Check:	Required selection of one radio button in the Athletic Interest field group; else error message, "You must specify whether or not you are interested in participating in a sport while attending college."
Notes:	This question is intended to be used as a key for determining which applicants will receive a Title IX survey from the college.
Revision Log:	March 2019

# **Academic Counseling/Advising**

Data Element:	academic_counseling
Description:	To indicate interest in academic advising
Format:	boolean
Length:	Downloads as "t" or "f" when format length is set to 1, or "true" or "false" if format length is set to 5
Question Text:	[check box] Academic counseling/advising
Conditions:	Always
Additional Text:	Check the programs and services in which you are interested. (Not all college campuses offer every program and service listed.)
Response Options:	Selection or no selection
Allows Null:	Yes
Pop-Up Help:	None

Field Error Check:	None
Page Error Check:	None
Notes:	
Revision Log:	

### **Basic Skills**

Data Element:	basic_skills
Description:	To indicate interest in assistance with reading, writing, or math
Format:	boolean
Length:	Downloads as "t" or "f" when format length is set to 1, or "true" or "false" if format length is set to 5
Question Text:	[check box] Basic skills (reading, writing, math)
Conditions:	Always
Additional Text:	Check the programs and services in which you are interested. (Not all college campuses offer every program and service listed.)
Response Options:	Selection or no selection
Allows Null:	Yes
Pop-Up Help:	None
Field Error Check:	None
Page Error Check:	None
Notes:	
Revision Log:	

### **CalWorks**

Data Element:	calworks

Description:	To indicate interest in CalWORKs monetary aid and services
Format:	boolean
Length:	Downloads as "t" or "f" when format length is set to 1, or "true" or "false" if format length is set to 5
Question Text:	[check box] CalWorks
Conditions:	Always
Additional Text:	Check the programs and services in which you are interested. (Not all college campuses offer every program and service listed.)
Response Options:	Selection or no selection
Allows Null:	Yes
Pop-Up Help:	None
Field Error Check:	None
Page Error Check:	None
Notes:	
Revision Log:	

# **Career Planning**

Data Element:	career_planning
Description:	To indicate interest in career planning assistance
Format:	boolean
Length:	Downloads as "t" or "f" when format length is set to 1, or "true" or "false" if format length is set to 5
Question Text:	[check box] Career planning
Conditions:	Always
Additional Text:	Check the programs and services in which you are interested. (Not all college campuses offer every program and service listed.)
Response Options:	Selection or no selection

Allows Null:	Yes
Pop-Up Help:	None
Field Error Check:	None
Page Error Check:	None
Notes:	
Revision Log:	

### **Child Care**

Data Element:	child_care
Description:	To indicate interest in child care assistance
Format:	boolean
Length:	Downloads as "t" or "f" when format length is set to 1, or "true" or "false" if format length is set to 5
Question Text:	[check box] Child care
Conditions:	Always
Additional Text:	Check the programs and services in which you are interested. (Not all college campuses offer every program and service listed.)
Response Options:	Selection or no selection
Allows Null:	Yes
Pop-Up Help:	None
Field Error Check:	None
Page Error Check:	None
Notes:	
Revision Log:	

Data Element:	counseling_personal
Description:	To indicate interest in personal counseling
Format:	boolean
Length:	Downloads as "t" or "f" when format length is set to 1, or "true" or "false" if format length is set to 5
Question Text:	[check box] Counseling - personal
Conditions:	Always
Additional Text:	Check the programs and services in which you are interested. (Not all college campuses offer every program and service listed.)
Response Options:	Selection or no selection
Allows Null:	Yes
Pop-Up Help:	None
Field Error Check:	None
Page Error Check:	None
Notes:	
Revision Log:	

# **Disabled Student Programs and Services (DSPS)**

Data Element:	dsps
Description:	To indicate interest in disabled student programs and services
Format:	boolean
Length:	Downloads as "t" or "f" when format length is set to 1, or "true" or "false" if format length is set to 5
Question Text:	[check box] DSPS - Disabled Student Programs and Services

Conditions:	Always
Additional Text:	Check the programs and services in which you are interested. (Not all college campuses offer every program and service listed.)
Response Options:	Selection or no selection
Allows Null:	Yes
Pop-Up Help:	None
Field Error Check:	None
Page Error Check:	None
Notes:	
Revision Log:	

# **Extended Opportunity Programs and Services (EOPS)**

Data Element:	eops
Description:	To indicate interest in extended opportunity programs and services (academic, financial, and/or encouragement for eligible students)
Format:	boolean
Length:	Downloads as "t" or "f" when format length is set to 1, or "true" or "false" if format length is set to 5
Question Text:	[check box] EOPS - Extended Opportunity Programs and Services
Conditions:	Always
Additional Text:	Check the programs and services in which you are interested. (Not all college campuses offer every program and service listed.)
Response Options:	Selection or no selection
Allows Null:	Yes
Pop-Up Help:	None

Field Error Check:	None
Page Error Check:	None
Notes:	
Revision Log:	

# English as a Second Language (ESL)

	T
Data Element:	esl
Description:	To indicate interest in English as a second language support and/or programs
Format:	boolean
Length:	Downloads as "t" or "f" when format length is set to 1, or "true" or "false" if format length is set to 5
Question Text:	[check box] ESL - English as a second language
Conditions:	Always
Additional Text:	Check the programs and services in which you are interested. (Not all college campuses offer every program and service listed.)
Response Options:	Selection or no selection
Allows Null:	Yes
Pop-Up Help:	None
Field Error Check:	None
Page Error Check:	None
Notes:	
Revision Log:	

### **Health Services**

Data Element:	health_services
Description:	To indicate interest in health services
Format:	boolean
Length:	Downloads as "t" or "f" when format length is set to 1, or "true" or "false" if format length is set to 5
Question Text:	[check box] Health services
Conditions:	Always
Additional Text:	Check the programs and services in which you are interested. (Not all college campuses offer every program and service listed.)
Response Options:	Selection or no selection
Allows Null:	Yes
Pop-Up Help:	None
Field Error Check:	None
Page Error Check:	None
Notes:	
Revision Log:	

# **Housing Information**

Data Element:	housing_info
Description:	To indicate interest in student housing information
Format:	boolean
Length:	Downloads as "t" or "f" when format length is set to 1, or "true" or "false" if format length is set to 5
Question Text:	[check box] Housing information
Conditions:	Always

Additional Text:	Check the programs and services in which you are interested. (Not all college campuses offer every program and service listed.)
Response Options:	Selection or no selection
Allows Null:	Yes
Pop-Up Help:	None
Field Error Check:	None
Page Error Check:	None
Notes:	
Revision Log:	

# **Employment Assistance**

Data Element:	employment_assistance
Description:	To indicate interest in employment assistance
Format:	boolean
Length:	Downloads as "t" or "f" when format length is set to 1, or "true" or "false" if format length is set to 5
Question Text:	[check box] Employment assistance
Conditions:	Always
Additional Text:	Check the programs and services in which you are interested. (Not all college campuses offer every program and service listed.)
Response Options:	Selection or no selection
Allows Null:	Yes
Pop-Up Help:	None
Field Error Check:	None
Page Error Check:	None

# Notes: Revision Log:

### **Online Classes**

Data Element:	online_classes
Description:	To indicate interest in online classes
Format:	boolean
Length:	Downloads as "t" or "f" when format length is set to 1, or "true" or "false" if format length is set to 5
Question Text:	[check box] Online classes
Conditions:	Always
Additional Text:	Check the programs and services in which you are interested. (Not all college campuses offer every program and service listed.)
Response Options:	Selection or no selection
Allows Null:	Yes
Pop-Up Help:	None
Field Error Check:	None
Page Error Check:	None
Notes:	
Revision Log:	

# **Re-Entry Program (After 5 Years Out)**

Data Element:	reentry_program
Description:	To indicate interest in reentry programs
Format:	boolean

Length:	Downloads as "t" or "f" when format length is set to 1, or "true" or "false" if format length is set to 5
Question Text:	[check box] Re-entry program (after 5 years out)
Conditions:	Always
Additional Text:	Check the programs and services in which you are interested. (Not all college campuses offer every program and service listed.)
Response Options:	Selection or no selection
Allows Null:	Yes
Pop-Up Help:	None
Field Error Check:	None
Page Error Check:	None
Notes:	
Revision Log:	

# **Scholarship Information**

Data Element:	scholarship_info
Description:	To indicate interest in scholarship information
Format:	boolean
Length:	Downloads as "t" or "f" when format length is set to 1, or "true" or "false" if format length is set to 5
Question Text:	[check box] Scholarship information
Conditions:	Always
Additional Text:	Check the programs and services in which you are interested. (Not all college campuses offer every program and service listed.)
Response Options:	Selection or no selection
Allows Null:	Yes

Pop-Up Help:	None
Field Error Check:	None
Page Error Check:	None
Notes:	
Revision Log:	

#### **Student Government**

Data Element:	student_government
Description:	To indicate interest in student government
Format:	boolean
Length:	Downloads as "t" or "f" when format length is set to 1, or "true" or "false" if format length is set to 5
Question Text:	[check box] Student government
Conditions:	Always
Additional Text:	Check the programs and services in which you are interested. (Not all college campuses offer every program and service listed.)
Response Options:	Selection or no selection
Allows Null:	Yes
Pop-Up Help:	None
Field Error Check:	None
Page Error Check:	None
Notes:	
Revision Log:	

# **Testing, Assessment, Orientation**

Data Element:	testing_assessment
Description:	To indicate interest in testing, assessment, or orientation
Format:	boolean
Length:	Downloads as "t" or "f" when format length is set to 1, or "true" or "false" if format length is set to 5
Question Text:	[check box] Testing, assessment, orientation
Conditions:	Always
Additional Text:	Check the programs and services in which you are interested. (Not all college campuses offer every program and service listed.)
Response Options:	Selection or no selection
Allows Null:	Yes
Pop-Up Help:	None
Field Error Check:	None
Page Error Check:	None
Notes:	
Revision Log:	

### **Transfer Information**

Data Element:	transfer_info
Description:	To indicate interest in transfer information
Format:	boolean
Length:	Downloads as "t" or "f" when format length is set to 1, or "true" or "false" if format length is set to 5
Question Text:	[check box] Transfer information
Conditions:	Always

Additional Text:	Check the programs and services in which you are interested. (Not all college campuses offer every program and service listed.)
Response Options:	Selection or no selection
Allows Null:	Yes
Pop-Up Help:	None
Field Error Check:	None
Page Error Check:	None
Notes:	
Revision Log:	
L	

### **Tutoring Services**

Data Element: tutoring\_services Description: To indicate interest in tutoring services Format: boolean Downloads as "t" or "f" when format length is set to 1, or "true" or "false" if format length is set Length: Question Text: [check box] Tutoring services Conditions: Always Additional Text: Check the programs and services in which you are interested. (Not all college campuses offer every program and service listed.) **Response Options:** Selection or no selection Allows Null: Yes None Pop-Up Help: Field Error Check: None Page Error Check: None

Notes:	
Revision Log:	

### **Veterans Services**

Data Element:	veterans_services
Description:	To indicate interest in veterans services
Format:	Boolean
Length:	Downloads as "t" or "f" when format length is set to 1, or "true" or "false" if format length is set to 5
Question Text:	[check box] Veterans services
Conditions:	Always
Additional Text:	Check the programs and services in which you are interested. (Not all college campuses offer every program and service listed.)
Response Options:	Selection or no selection
Allows Null:	Yes
Pop-Up Help:	None
Field Error Check:	None
Page Error Check:	None
Notes:	
Revision Log:	

#### **Consent**

The table below shows the fields that are populated from the Consent tab of the CCCApply standard application.

Data Element:	consent_indicator
Description:	Applicant's response to Consent to Release Information question.
Format, Length:	boolean, 1
Values:	
values.	1 = True/Yes
	0 = False/No
Allows Null:	No
Default:	False
Usage:	Per CCCCO legal, colleges should use this data element to determine how they will share information; and should forward it to MIS.
Notes:	The Consent Question is required by the Legal Counsel of the CCC Chancellor's Office. The text, prompt, data value, access, and handling are defined by Legal Counsel and any changes require approval by Legal Counsel.  This data is expected to be propagated throughout student information systems over time and circulate to the Chancellor's Office through MIS reporting. Accommodating this data
	item is likely to be mandated in the future.
Xap Field:	consent
Revision Log:	~~

Question Text:	The community colleges you attend and the Chancellor's Office of the California Community Colleges request your help. We ask that you agree to allow us to release necessary personal information about you to various agencies and organizations so we can do research, plan programs and offer special services to you (such as transfer opportunity information or state financial aid). If you do agree to give your consent, your information will not be sold, used for commercial purposes, released to the public, or given to other government agencies for purposes of determining benefits (other than financial aid), except where specifically required by law. In addition, if you do consent to release of your information, those organizations and agencies to which your information is given are prohibited by law from using it for any unauthorized purpose or releasing it to anyone else. If you do not give your consent, personal information about you will not be shared with other organizations or agencies except where allowed by law. You should also know that, answering "no" to this question will not prevent release of certain "directory information" about you. To learn more about directory information or how to block its release, see the Privacy Policy.  I authorize the Chancellor's Office, California Community Colleges, and the community colleges I am attending to release necessary personal information contained in my education records, including my Social Security number, for the purposes described in the Full
	Statement of Consent:
	[radio button] Yes, I consent [radio button] No, I do not consent
Conditions:	Always
Additional Text:	Be sure to read the Full Statement of Consent before deciding whether or not to grant your consent. To change your authorization, notify the college admissions office in writing.
Response Options:	As shown in Question Text.
Pop-Up Help,	Privacy Policy
Pop-Up Help	Full Statement of Consent
Consent:	CCCApply asks you to give your consent to release of personal information about you. If you give consent to release of your information, you will be authorizing the Chancellor's Office, California Community Colleges, and the community colleges you are attending to release necessary personal information contained in your education records, including your Social Security number, for the following purposes:
	To federal or state agencies to evaluate jointly administered programs or to comply with reporting requirements;
	To data matching services to measure student success in transferring to four-year colleges or universities;
	To colleges, universities, or government agencies to promote outreach to students and to enhance transfer;
	To the California Student Aid Commission to facilitate the award of financial aid; and
	To organizations or agencies assisting the Chancellor's Office or the community colleges you attend with research and analysis.

Field Error Check:	None
Page Error Check:	Request response; else error message, "You must indicate whether or not you give your consent."
Notes:	The Consent Question is required by the Legal Counsel of the CCC Chancellor's Office. The text, prompt, data value, access, and handling are defined by Legal Counsel and any changes require approval by Legal Counsel.
	This data is expected to be propagated throughout student information systems over time and circulate to the Chancellor's Office through MIS reporting. Accommodating this data item is likely to be mandated in the future.
	Consent is not required for the applicant to submit the application.
Data Element:	application: consent_indicator

### **Submission**

The tables in this section show the fields that may be populated from the submission of a CCCApply Standard & Noncredit application.

#### **IP Address**

Data Name:	ip_address
Description:	Applicant's IP address.
Last Revision:	
MIS Correlation:	None
Type/ Format:	varchar
Length:	15
Characteristics:	Downloadable
	Auto-populates upon application submission
Input Rules:	
Usage:	
Notes/Constraints:	None
Online Display:	None
Online Help:	None
Values - Labels:	Blank/null [internal default]

# **Language Flag**

Data Element:	app_lang
Description:	The state of the language toggle when the application is submitted.
Format, Length:	bpchar, 2
Values:	es –Spanish
	en –English
Allows Null:	Yes
Default:	None
Usage:	
Notes:	This flag is included primarily for possible future use.
	application table
Xap Field:	spanishApplication
Revision Log:	~~

# **Supplemental Questions Page Code (Note Used)**

5 . 5 .	
Data Element:	sup_page_code
Description:	NOT CURRENTLY USED
	A system code that identifies a particular Supplemental Questions page.
Format, Length:	varchar, 30
Values:	30-character code
Allows Null:	Yes

Default:	None
Usage:	Identifies the Supplemental Questions page (if any) that is included in this application.
Notes:	application table
Xap Field:	
Revision Log:	~~

# **E-Signature Confirmation**

	1
Data Element:	esignature
Description:	Confirmation that applicant has provided the required electronic signature for submission of the application.
Format, Length:	boolean, 1
Values:	= True/Yes
Allows Null:	No
Default:	False
Usage:	User cannot submit unless = 1
	Meets requirements for electronic signature in state law
Notes:	application table
Xap Field:	Application Certification Info
Revision Log:	~~

	Jubinission	
Question Text:	[checkbox] By checking here, I, <applicant full="" name="">, declare that:</applicant>	
	All of the information in this application pertains to me.	
	Under penalty of perjury, the statements and information submitted in this online admission application are true and correct.	
	I understand that falsification, withholding pertinent data, or failure to report changes in residency may result in District action.	
	I understand that all materials and information submitted by me for purposes of admission become the property of <college name="">.</college>	
Conditions:	Always	
Additional Text:	You are about to submit your application to <college name="">.</college>	
	NO CHANGES can be made to your application once it is submitted. California state law* allows you to submit your application and residency information online with an electronic signature verification. Your completion of this page will provide the necessary verification for electronic submission. The security and privacy of the information in your submitted application are protected as described in the CCCApply Privacy Policy.	
	* Section 54300 of subchapter 4.5 of chapter 5 of division 6 of title 5 of the California Code of Regulations.	
Response Options:	Box must be checked.	
Pop-Up Help,	Privacy Policy TBD	
Field Error Check:	None	
Page Error Check:	Required response; else error message, "You cannot submit your application unless you indicate agreement to the declarations regarding your application."	
Notes:	This response serves as the applicant's electronic signature.	
Data Element:	application: esignature	

# **Financial Aid Acknowledgement**

Data Element:	ack_fin_aid	
Description:	Acknowledgement that applicant is aware of financial aid opportunities.	
Format, Length:	boolean, 1	
Values:	1 = True/Yes	

	Submission			
Allows Null:	No			
Default:	false			
Usage:	User cannot submit unless = 1			
Notes:	Financial aid acknowledgement is required by state law.			
	application table			
Xap Field:	CCCApply Finaid Confirmation			
Revision Log:	~~			
Question Text:	[checkbox] By checking here, I, <applicant full="" name="">, acknowledge understanding that:</applicant>			
	Federal and state financial aid programs are available and may include aid in the form of grants, work study, and/or any available student loans. I am aware that I may apply for assistance for up to the total cost of my education including enrollment fees, books & supplies, transportation, and room and board expense.			
	I may apply for financial assistance if I am enrolled in an eligible program of study (certificate, associate degree, or transfer), and may receive aid if qualified, regardless of whether I am enrolled full-time or part-time.			
	Financial aid program information and application assistance are available in the financial aid office at the college. The application is also available on- line.			
Conditions:	Always			
Additional Text:	Note: CCCApply will provide links to financial aid information and applications after you submit this application. You can also find financial aid information at <a href="http://www.icanaffordcollege.com">http://www.icanaffordcollege.com</a> and on most college websites.			
Response Options:	Box must be checked.			
Pop-Up Help:	None			
Field Error Check:	None			
Page Error Check:	Required response; else error message, "You cannot submit your application unless you acknowledge understanding the statements about financial aid."			
Notes:	These financial aid acknowledgements are required per California state law.			
Data Element:	application: ack_fin_aid			

# **Application Confirmation Number**

Data Element:	confirmation
Description:	Confirmation Number assigned by the system when the application is submitted.

	Touringstein	
	If an application is started and submitted using the Noncredit URL, then the Confirmation number will have a prefix ("NC-" = non_credit=True); otherwise it won't have prefix (all Standard applications).	
Format, Length:	varchar, 30	
Values:	The confirmation is a string version of the app_id and is created and saved during the in progress application process as well as after the application is submitted.	
Allows Null:	No	
Default:	None	
Usage:	For colleges and applicants, this is the number that identifies a particular submitted application.  If application is started and submitted from the Noncredit URL, then the Confirmation number will have a prefix ("NC-" = non_credit=True); otherwise it will not have prefix (all Standard applications).	
	It is displayed on Application Confirmation page and elsewhere, including the Report Center.	
Notes:	application table	
Xap Field:	Application Confirmation Number  Application Identifier  Application Order ID	
Revision Log:	March 2019	

# **Submission Timestamp**

Data Element:	tstmp_submit			
Description:	Date and time that the application was submitted.			
Format, Length:	Timestamp with time zone			
Values:				
Allows Null:	No			
Default:	None			
Usage:	Displayed in 'mm/dd/yyyy hh:mm:ss' format on Application Confirmation page and elsewhere.			
Notes:	application table			

Xap Field:	Application Date Submitted	
Revision Log:	~~	

# **Fraud Score**

Data Element:	fraud_score
Description:	Identifies the probability that the application is fraudulent based on the prediction service as part of the Spam Filter web service.
Format, Length:	double precision
Values:	
Allows Null:	
Default:	
Usage:	Restricted; not for download.
Notes:	Not downloadable.
Revision Log:	~~

# **Fraud Status**

Data Element:	fraud_status			
Description:	Identifies status of application before and after fraud prediction service as part of the Spam Filter web service.			
Format, Length:	integer			
	0 or Null =	Indicates the application has never been evaluated and was		
Values:	1 = Not Checked:	The Application was not checked because the college has not chosen to opt-in to the service)		
	2 = Pending:	The application has been submitted, but has not yet been processed by the prediction service.)		
	3 = Checked Fraud:	The prediction service determined that the application is most likely fraudulent.		
	4 = Checked NOT Fraud:	The prediction service determined that the application is most likely not fraud.		
	5 = Confirmed Fraud:	The college admin has reviewed the application and determined that it is fraudulent.		

	6 = Confirmed NOT Fraud: The college admin has reviewed the application and determined that it is not fraudulent.	
Allows Null:	Yes	
Default:		
Usage:	Not downloadable. Does appear in the Report Center data.	
Notes:	Not included in downloads; however, the fraud status field does display in the Report Center and in the Full Application reports.	
Revision Log:	Implemented 9.28.18 (v.6.2.0)	

# **Noncredit Status**

Data Element:	non_credit		
Description:	Identifies status of the Noncredit Application path when the Noncredit URL is used to start and submit an application.		
Format, Length:	Boolean		
Values:	1 = True 0 = False		
Allows Null:	Yes		
Default:	Set <non_credit> status to =True if the applicant starts and submits an application using the Noncredit URL; otherwise it is set =False for all Standard applications.</non_credit>		
Usage:	<ul> <li>All applications that are started (in-progress) &amp; submitted using the Noncredit URL will set this field/flag to "True = noncredit/exempt"; otherwise it =False.</li> <li>A (=True) value triggers new Integrity Flag (81) and sends alert to admissions office.</li> <li>IF the status flag is set (=True), then the set the residency status <res_status> to new value = "N", and residency areas A – D are set to new value = "9".</res_status></li> </ul>		
Notes:	Noncredit App path has a new/different URL. When new URL is used to start & submit Standard application, Noncredit workflow is triggered.		
Revision Log:	New field. March 2019		

# **Appendix A: Submission Calculation Logic & Residency Algorithm**

This section describes the application calculations that are made once the student submits an application for admission. Also included are the requirements for the service that performs these calculations.

NOTE: Applications submitted with the Noncredit Application URL <non credit = True> is EXEMPT from the Submission Calculation Service calculations.

#### Overview of Submission Calculations

Once an applicant submits an application and it is validated by the software, it is finalized from the applicant's point of view. The applicant's responses cannot be changed. At this point, there are several calculations to be performed before the application is ready for completion and downloading. These include:

- Residency calculations
- Preliminary residency status
- Residency change information
- Residency integrity flags
- Financial aid flag
- AB540 eligibility flag
- Ineligibility-for-admission flag

**Note:** Any rules you may have created and applied to your application using the Administrator will run after the above calculations are performed, so that the rules can validate against accurate data.

#### **Receiving Data from CCCApply**

Initially, the Submission Calculation Service will operate only on submitted CCCApply Standard applications. This document identifies all of the data elements that are needed for the various submission calculations. How the Submission Calculation Service will receive these data elements is beyond the scope of this document.

Note: The Submission Calculation Service DOES NOT operate for Noncredit applications (Noncredit URL), or the International application (International URL). The non\_credit status flag defaults to =True when the application is started and submitted using the Noncredit URL.

#### **Returning Calculations to CCCApply**

The Submission Calculation Service must respond to the CCCApply Service promptly with the results of its calculations, since those results will be used to determine some of the contents of the Links and Opportunities page.

#### **Receiving Data from Other Sources and Returning Calculations to Them**

There has been discussion about the Submission Calculation Service having the ability to receive data from other sources (such as XAP or a college that has its own online application) and to provide calculated data to those sources. The design of the Submission Calculation Service should allow this future possibility, but details of the communication with other sources/services are TBD.

### Residency Algorithm (Preliminary Residency Calculation)

The residency calculation provided by CCCApply is a preliminary residency calculation only, not an actual or final residency determination. CCCApply does not ask the applicant for proofs of residency in any form. Actual residency determination remains the responsibility of the college to which the student applies. CCCApply does not reveal any indication of residency determination to the applicant. It is up to the colleges to communicate with the applicants about their residency status.

### **Areas of Residency Qualification**

The CCCApply preliminary residency calculation is based upon four areas or categories of evaluation: citizenship, stay and intent, military exemptions, and other exemptions. The student is evaluated in each area separately. The area classifications (referred to as 'classes') are then processed to make the overall preliminary residency calculation.

#### Citizenship (Area A):

Area A indicates whether the applicant is a U.S. Citizen or an eligible non-U.S. Citizen. An applicant who indicates either U.S. citizenship or a status of Permanent Resident, Temporary Resident/Amnesty, or Refugee/Asylee (along with an unexpired alien registration number) is classified as A1. An applicant indicating an unexpired visa type that is eligible for residency is classified as A2. An applicant not qualifying either as A1 or A2 is classified as A0.

#### Stay and Intent (Area B):

Area B indicates whether the applicant meets the minimum requirements for duration of stay in California and activities consistent with residency in California. An applicant who meets requirements for residency with no contrary data is classified as B1. An applicant who meets requirements for residency but has some data that needs to be explained or documented is classified as B2. An applicant who does not meet requirements for residency is classified as B0.

#### Military Exemption (Area C):

Area C indicates whether the applicant is either an eligible active or discharged U.S. Military person or a dependent of such.

- C1 = Active military persons and their dependents
- C2 = Recently discharged military persons
- CO = All others that are not C1 or C2

To be eligible for priority registration and other benefits, the state legislature has expanded the amount of time that these benefits apply to discharged veterans from one year prior to the RDD to three years prior to the RDD. As of the March 2016 CCCApply release, logic that was previously attached to the actual Military Status field values has been removed and replaced by the value supplied in the Military Discharge date field value.

#### Other Exemptions (Area D):

Area D indicates whether the applicant qualifies for a special residency exemption. A state college or university employee or dependent, a public school employee, or an eligible seasonal agricultural worker or dependent (not precluded by INS) is classified as D1. All others are classified as D0.

#### Area Criteria

The criteria and logic for evaluating each area of the residency algorithm are shown in Tables A through D and Figures 1 through 5. Evaluations are based on data elements reflecting the applicant's answers to residency-related questions.

- Note: Areas A -D set value = 9 when a Noncredit application is submitted using the Noncredit URL.
- Note: Answers supplied in Areas B and D are in reference to the parent/guardian if the applicant is under age 19 and not independent (i.e., not married, in the military, or emancipated). "Evidence of Intent" rules in the Student Attending Accounting Manual (Chapter 2), based on Title 5 section 54024, specify "under 19 years" as the age criterion,

superseding the definition of a "Minor" in general law as under age 18.

#### **Residence Determination Date (RDD)**

Residency determination is defined to be 'as of the day before the term start date'. The day before the term start date is called the Residence Determination Date, or RDD. The RDD is used at several points in the area determination logic specified in Tables A through D.

#### **Residency Integrity Flags**

In addition to the preliminary residency determination (Residency Status), the area determination logic produces Residency Integrity Flags that provide additional information to help the colleges in their final residency determinations. Some Integrity Flags indicate why a Residency Status of 2 was assigned; others indicate applicant responses that did not affect the Residency Status but may warrant investigation or documentation.

Integrity flags are two-digit numeric codes, as defined in Table E. They are stored and downloaded in data element 'residency: res int flags', a string that can contain up to 26 flags.

In addition to their basic function alerting A&R staff to specific information about an applicant's responses related to residency, Integrity Flags may be used to automate electronic responses back to the applicant with further instructions.

# **Outlines of Residency Area Criteria**

Tables A through E, the data elements are in the Residency Table unless a different table is identified (e.g., 'education: element\_name' is in the Education Table).

**Table A: Outline of Area A (Citizenship)** 

Step	Evaluation Statement	Data Elements & Logic	If Yes	If No
1	Is the student a US citizen?	citizenship_status = 1	Class A1	Go to step 2
2	Is the student's visa/alien registration active?	alien_reg_no_expire = 1 OR alien_reg_expire_date > RDD	Go to step 3	Class A0
3	Does the student have Permanent Resident, Temporary Resident/ Amnesty, or Refugee/Asylee citizenship status?	citizenship_status = 2 OR citizenship_status = 3 OR citizenship_status = 4	Go to step 4	Go to step 6
4	Does the student have an Alien Registration number?	alien_reg_number != null	Go to step 5	Class A2 set flag 50
5	Is issue date more than 1 year before RDD?	RDD minus alien_reg_issue_date > 365 (days)	Class A1	Class A2 set flag 60
6	Does the student have a visa that allows residency to be established?	visa_type has YES in 'Residency?' column of Table F.	Class A2 set flag 51	Class A0 set flag 48 if visa Type = B, B1, or B2

Note: Class A1 indicates that no further proof of citizenship is needed. Class A2 indicates that the admissions office must obtain proof of citizenship status before residency can be determined.

Table B. Outline of Area B (Stay and Intent)

Step	Evaluation Statement	Data Elements & Logic	If Yes	If No
1	Do out-of-state indicators support intent?	ca_outside_tax = 0 AND ca_outside_voted = 0 AND ca_outside_college= 0 AND ca_outside_lawsuit = 0	Go to step 2	Class B2 (flag 30) Go to step 2
2	Has the applicant lived in California for two years prior to <u>RDD</u> ?	ca_res_2_years = 1	Go to step 5	Go to step 3

3	Has the applicant been resident in CA for over a year prior to RDD?	ca_date_current! = null AND ca_date_current < RDD minus 1 year	Class B2 (flag 59) go to step 5	Go to step 4
4	Is the applicant a current or former foster youth, under age 20, and now residing in California?	foster_youth_status is != 0 AND RDD minus Birthdate < 20 years	Class B2 (flag 70) go to step 5	Class B0 Go to step 12
5	Has the applicant completed HS outside CA in last 2 years?	education: hs_state ! = CA AND education: hs_comp_date RDD minus 2 years	Class B2 (flag 61) go to step 6	Go to step 6
6	Is the applicant in military with non CA home of record?	military_status = 2 AND ( military_home_state != CA OR military_legal_residence!= CA)	Class B2 (flag 62) go to step 7	Go to step 7
7	Is the applicant under the care and control of a guardian, under 19 and unmarried?	'over19OrMarried'= 0 AND 'guardianOrParentRelation' = G	Class B2 (flag 58) go to step 8	Go to step 8
8	Is the applicant's current address outside of California?	'Mailing address – state' != CA	Class B2 (flag 01) go to step 9	Go to step 9
9	Is the applicant's permanent address outside of California?	'Permanent address – state' != CA	Class B2 (flag 02) go to step 10	Go to step 10
10	Is the applicant under 19 as of RDD with last high school out-of-state?	RDD minus19 years > personal_info: birthdate AND education: hs_state != CA	Class B2 (flag 03) go to step 11	Go to step 11
11	Was the applicant enrolled in an out-of- state college with a 'To Date' within the year previous to the term start date?	In any row of colleges_attended table: If state != CA AND to_date is greater than the term start date minus 1 year.	Class B2 (flag 04) go to step 12	Go to step 12
12	Has Class B0 been set?	Class B0 has been set	Class B0 end logic	Go to step 13
13	Has Class B2 been set?	Class B2 has been set	Class B2	Class B1

# **Table C. Outline of Area C (Military Exemption)**

Step	Evaluation Statement	Data Elements & Logic	If Yes	If No
1	Is the student, or the student's parent/guardian/spouse, currently serving on active duty or discharged from the U.S. military in the last three years?	military_status = 2 OR military_status = 3 OR military_status = 4 OR military_status = 7 AND  discharge_date is on or after RDD minus 3 years	Go to step 2	Class CO
2	Is the military member currently active?	military_status = 2 OR military_status =3	Go to step 3	Class C2 (flag 52)
3	Is California the home of record for the military member?	military_home_state = CA	Class C1 (flag 53) go to step 4	Go to step 4
4	Is the active military member currently stationed in California?	military_ca_stationed = 1	Class C1 (flag 54) go to step 5	Go to step 5
5	Is the active military member (or spouse/parent/dependent) stationed/ assigned to California for educational purposes?	military_stationed_ca = 1	Class C1 (Set flag 65) go to step 6	Go to step 6
6	Is California the state of legal residence for the military member?	military_legal_residence = CA	Class C1 (flag 63) go to step 7	Go to step 7
7	Is Class C1 set in any step?		Class C1	Class CO

# **Table D. Outline of Area D (Other Exemptions)**

Step	Evaluation Statement	Evaluation Statement Data Element & Logic		If No	
1	Is the residency claimant a state college/university employee?	ca_college_employee = 1	Class D1 (flag 55)	Go to step 2	
2	Is the applicant a California public school employee?	ca_school_employee = 1	Class D1 (flag 56)	Go to step 3	
3	Is the residency claimant a qualified agricultural worker?	ca_seasonal_ag = 1	Go to step 4	Class D0	
4	Is the residency claimant a U.S. Citizen or INSeligible alien?	Area A = A1 <b>OR</b> Area 2 = A2	Class D1 (flag 57)	Class D0	

# **Table E. Residency Integrity Flags**

Flag	Meaning	Logic
01	Current address state is not California	See Residency Area B logic
02	Permanent address state is not California	See Residency Area B logic
03	State of last high school attended is not California and student is under 19	See Residency Area B logic
04	State of most recent college attended is not California and 'To Date' is within one year of term start date	See Residency Area B logic
11	Claiming California high school completion but last high school not in California	education: cahs_graduated = 1 AND education: hs_state ≠ CA
30	Applicant has reported one or more "out-of-state" indicators: 1) filed taxes; 2) registered to vote; 3) attended college; or, 4) filed a lawsuit - outside of California within the last 2 years.	ca_outside_tax = 1 AND/OR ca_outside_voted = 1 AND/OR ca_outside_college = 1 AND/OR ca_outside_lawsuit = 1
40	Applicant is <i>under 25 years</i> and has been determined Homeless within last 24 months by authorized agencies.	<pre><homeless_youth> = Yes AND age is under 25 years. (AB 801)</homeless_youth></pre>
47	Eligible with documentation: high school graduate or equivalent but under 18	adm_ineligible = 2
48	Ineligible to enroll; B-visa holder	See Residency Area A logic
49	Ineligible to enroll; minor in high school	adm_ineligible = 1
50	Missing valid Alien Registration Number	See Residency Area A logic
51	Has visa type that may establish residency. Documentation required.	See Residency Area A logic
52	Recently discharged U.S. military member, or dependent (child or spouse) of U.S. military member, discharged within the last 3 years. Potential VACA eligibility (AB13).	See Residency Area C logic
53	U.S. military member or dependent spouse/child of military member with California as home of record	See Residency Area C logic
54	U.S. military member or dependent spouse/child of military member currently stationed in California	See Residency Area C logic
55	State college/university employee	See Residency Area D logic
56	California public school employee	See Residency Area D logic
57	Qualified seasonal agriculture worker	See Residency Area D logic
58	Two years care and control proof for guardian required	See Residency Area B logic

59	Applicant has resided in California for over one year but less than two years	See Residency Area B logic
60	Date of Alien Registration not more than one year before term start date	See Residency Area A logic
61	State of last high school attended is not California and high school completion date is within last 2 years	See Residency Area B logic
62	Currently in military with home of record other than CA	See Residency Area B logic
63	U.S. military member or dependent spouse/child of military member with California as military state of legal residence	(military_status = 2 OR military_status = 3) AND military_legal_residence =CA
65	U.S. military member or dependent/ spouse/child of military member stationed in California for educational purposes only. Verify that dates of assignment are for 30 days or more.	See Residency Area C logic
70	Applicant is a current or former Foster Youth in California and under 20 years of age	See Residency Area B Logic
71	Applicant is a current or former foster youth and is under the age of 25. Applicant is possibly eligible for Priority Registration per AB12.	(foster_youth_status=1 OR =2 OR =3 OR =4 OR =6 ) AND (RDD* minus Birthdate < 25 years)
80	Applicant is an independent minor	data element and logic TBD (dependency=Yes)
81	Applicant applied using the Noncredit URL	Upon check if noncredit flag is set (=true), then set the residency status to "N" and trigger Integrity Flag 81.

### **Residency Algorithm Flow Charts**

#### Area A

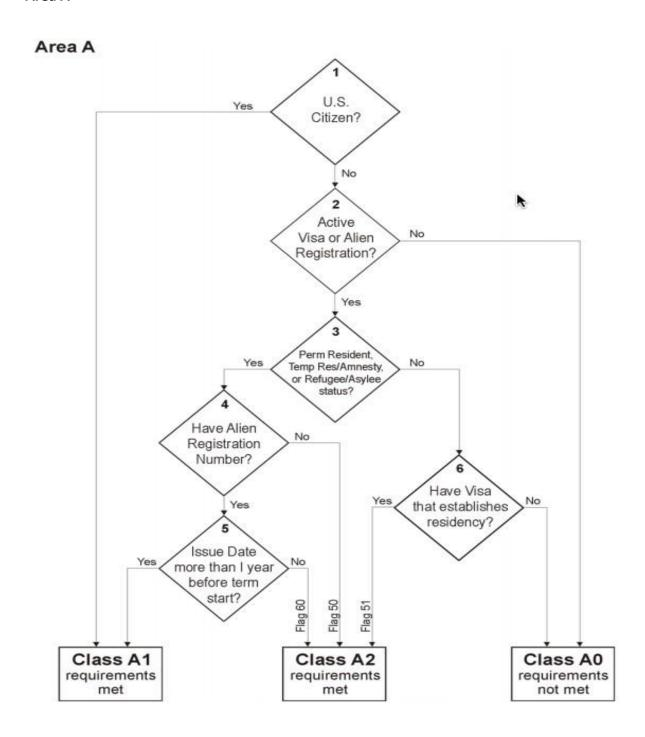


Figure 1. Flowchart for Residency Area A Logic

#### **Area B Flowchart**

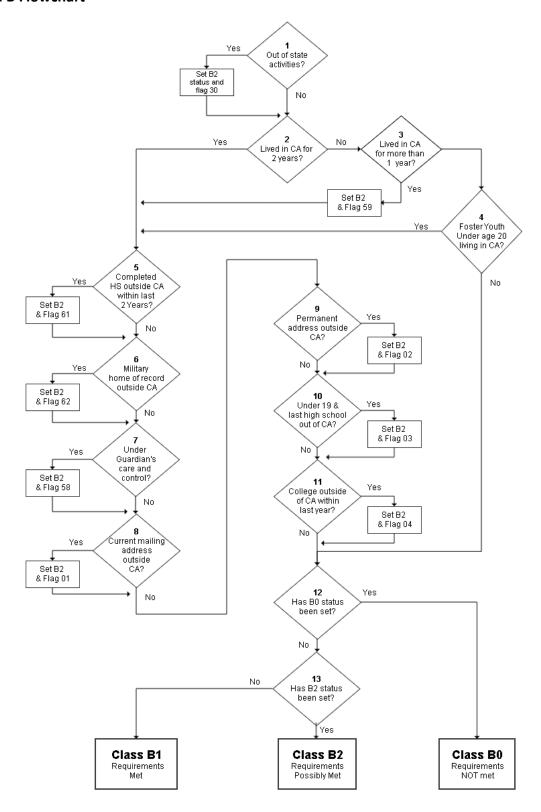


Figure 2. Flowchart for Residency Area B Logic

#### **Area C Flowchart**

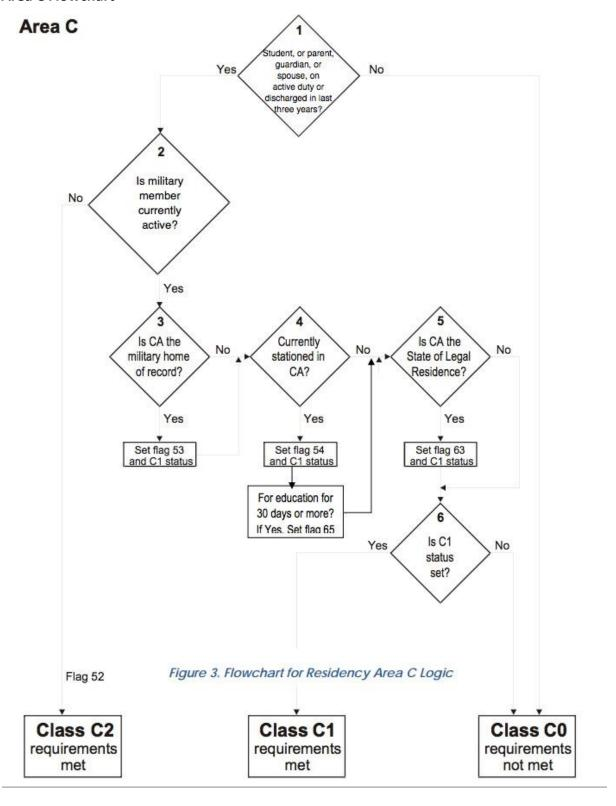


Figure 3. Flowchart for Residency Area C Logic

#### **Area D Flowchart**

#### Area D

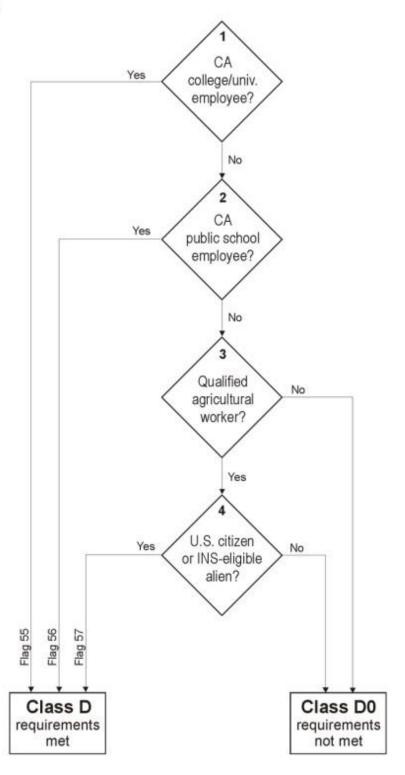


Figure 4. Flowchart for Residency Area D Logic

### **Residency Status Calculation**

### **Preliminary Residency Status Determination**

The residency determination algorithm looks at each area of qualification to determine whether the student meets the residency classification criteria for the purposes of assessing tuition. This preliminary Residency Status calculation is stored in data element 'residency: res status' as either 1, 2, or 3. Figure 5 shows the preliminary residency determination logic.

Residency Status 1 (Resident): An applicant considered eligible for California residency classification without further proof. The applicant must have the following Area calculations:

A1 and B1

Residency Status 2 (Possible Resident) # Documentation Required: Any applicant considered eligible for California residency classification provided they can show proof. The applicant must have one of the following Area calculations:

- A1 and B2
- A2 and (B1 or B2)
- C2 and (B1 or B2)
- D1

Residency Status 3 (Non-Resident): An applicant failing to meet any of the above criteria.

Residency Status N (Noncredit/Exempt): An applicant applied using the Noncredit Application URL; exempt from residency status determination (Default setting; was not included in the Submission Calculation Service.)

### **Residency Status Change Information**

The Residency Algorithm also compares the Residency Status for the current application with the Residency Status determination for the immediately previous application by the same applicant (i.e., user account). If there has been a residency status change, it sets a Residency Status Change flag (data element 'residency: res status change') and also stores the date of the different residency status determination (data element 'residency: res\_prev\_date').

The residency status change information needs to persist in all applications for a particular account until there is another residency status change. Therefore, the 'res status change' and 'res prev date' values will default to the values in the most recent application submitted by the account, and will be overwritten only if the Residency Status for the current application is different than the Residency Status determination for the immediately previous application.

### **Preliminary Residency Status Determination Flowchart**

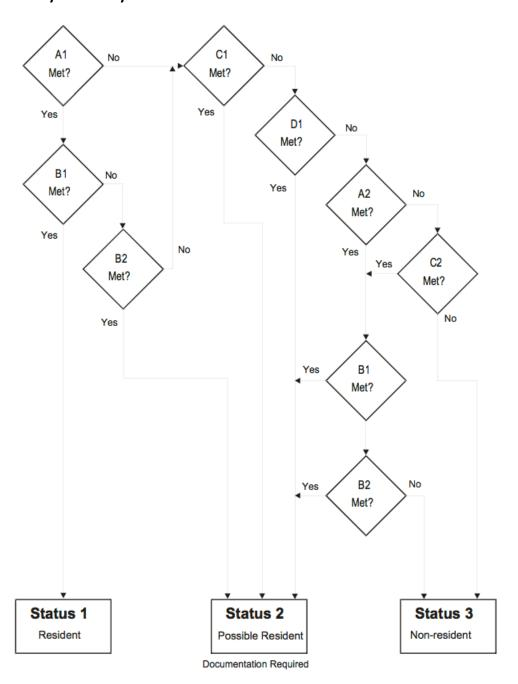


Figure 5. Preliminary Residency Determination Flowchart

# **Table F: Visa Types**

Database Value	Visa Type Menu Listing	Residency?	Visa and Description
A1	A-1	YES	A-1 Ambassador, Public Minister, Career Diplomat, Consular Officer, Head of State, and immediate family members
A2	A-2	YES	A-2 Other foreign government officials or employees coming to the United States and immediate family members. Includes technical and support staff of A-1
A3	A-3	YES	A-3 Attendants, Servants and Personal employees of A-1 and A-2 and immediate family members
B1	B-1	no	B-1 Temporary visitor for business
B2	B-2	no	B-2 Temporary visitor for pleasure
ВСС	всс	no	BCC Border Crossing Card: Mexico
BE	BE	no	BE Bering Straits agreement entrants
C1	C-1	no	C-1 Alien in transit (direct and continuous travel through the United States)
C1D	C-1D	no	C-1D Combined transit and crewman visa
C2	C-2	no	C-2 Alien in transit to the U.N. headquarters
С3	C-3	no	C-3 Foreign government official, members of immediate family, attendants, servants or other personal employee of official in transit through the United States
C4	C-4	no	C-4 Transit without Visa, see TWOV
D1	D-1	no	D-1 Crewmen departing on same vessel of arrival, crewmen departing on same aircraft or same airline
D2	D-2	no	D-2 Crewmen departing on vessel other than one of arrival. Airmen departing on different airline that one of arrival
E1	E-1	YES	E-1 Treaty trader, spouse, and children
E2	E-2	YES	E-2 Treaty investor, spouse, and children coming to develop and direct a bona fide enterprise in which he/she has invested a substantial amount of capital
E2C	E-2C	Yes	E2C = E-2C
E3	E-3	YES	E-3 Australian nationals working in specialty occupations
E3D	E-3D	YES	E-3D Spouse or child of E-3
E3R	E-3R	YES	E-3R Returning E-3
F1	F-1 (Student Visa)	no	F-1 Academic student

F2	F-2	no	F-2 Spouse or child of student
F3	F-3	no	F-3 Canadian and Mexican Academic Students who commute across the US land border to school.
G1	G-1	YES	G-1 Principal resident representative of recognized foreign member government to international organization, staff, and immediate family members
G2	G-2	YES	G-2 Other temporary representative of recognized foreign member government to international organization and immediate family members
G3	G-3	YES	G-3 Representative of non-recognized or nonmember foreign government to international organization and immediate family members
G4	G-4	YES	G-4 International organization officer or employee and immediate family members
G5	G-5	YES	G-5 Attendant, servant, or personal employee of G-1 through G-4 and immediate family members
GB	GB	NO	GB Temporary visitor for business, Guam
GT	GT	NO	GT Temporary visitor for pleasure, Guam
H1	H-1	NO	H-1 Temporary worker of distinguished merit and ability (Note: This VISA type no longer exists. Per CCCCO, leave in list for historical reasons; eligibility: NO.)
H1A	H-1A	NO	H-1A Temporary worker performing services as a registered nurse (Note: This VISA type no longer exists. Per CCCCO, leave in list for historical reasons; eligibility: NO.)
H1B	H-1B	YES	H-1B Specialty occupation (professionals), DOD workers, fashion models
H1B1	H-1B1	NO	H-1B1 Specialty occupation, entering under free trade agreements with Chile and Singapore
H1C	H-1C	NO	H-1C Nurses going to work for up to 3 years in health professional shortage areas (Note: This VISA type no longer exists. Per CCCCO, leave in list for historical reasons; eligibility: NO.)
H2A	H-2A	no	H-2A Temporary or seasonal agriculture workers
Н2В	H-2B	no	H-2B Non-agricultural temporary or seasonal workers
H2R	H-2R	no	H-2R Returning H-2B worker
Н3	H-3	no	H-3 Trainee or participant in special education exchange visitor program
H4	H-4	YES	H-4 Spouse or child of H-1, H-2, H-3 (parent/spouse visa type determines whether holder may or may not establish residency) Yes if parent or spouse has a H1A, H1B or H1C. Valid dates required for H4 only.
ı	ı	YES	I Representative of foreign information media, spouse, and children
J1	J-1	no	J-1 Exchange visitor

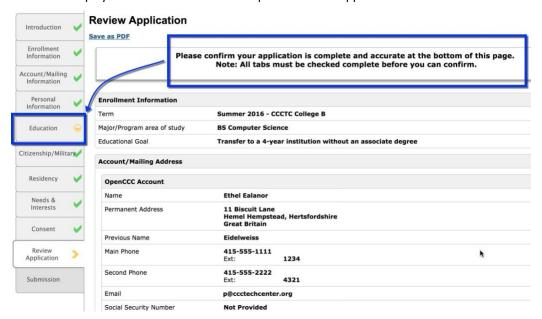
	T		
J2	J-2	no	J-2 Spouse or minor child of exchange visitor
K1	K-1	YES	K-1 Fiancé or fiancée of U.S. Citizen
К2	K-2	YES	K-2 Minor child of K-1
К3	K-3	YES	K-3 Spouse of U.S. Citizen (under LIFE Act provisions)
K4	K-4	YES	K-4 Child of K-3
L1A	L-1A	YES	L-1A Intra company transferee (executive, managerial and specialized personnel) entering to continue employment with the same employer or a subsidiary or affiliate thereof
L1B	L-1B	YES	L-1B Executive, manager or has specialized skill of international firm
L2	L-2	YES	L-2 Spouse or child of L-1
M1	M-1	no	M-1 Vocational or non-academic student
M2	M-2	no	M-2 Spouse or child of M-2
M3	M-3	no	M-3 Border commuter student
N8	N-8	YES	N-8 Parent of alien classified SK-3 "special immigrant"
N9	N-9	YES	N-9 Child of N-8, SK-1, SK-2, or SK-4 "special immigrant"
NATO1	NATO-1	YES	NATO-1 Principal permanent representative of member state to  NATO and resident members of official staff or immediate family
NATO2	NATO-2	YES	NATO-2 Other representatives of member state; dependents of member of a force entering in accordance with the provisions of NATO Status-of-Forces agreement; members of such force if issued visas
NATO3	NATO-3	YES	NATO-3 Official clerical staff accompanying representative of member state to NATO or immediate family
NATO4	NATO-4	YES	NATO-4 Official of NATO other than those qualified under NATO-4, employed on behalf of NATO and immediate family
NATO5	NATO-5	YES	NATO-5 Expert other than NATO officials qualified under NATO- 4, employed on behalf of NATO and immediate family
NATO6	NATO-6	YES	NATO-6 Member of civilian component who is either accompanying a Force entering in accordance with the provision of the NATO Status-of-Forces agreement; attached to an Allied headquarters under the protocol on the Status of International Military headquarters set up pursuant to the North Atlantic Treaty; and their dependents
NATO7	NATO-7	YES	NATO-7 Servant or personal employee of NATO-1 through NATO-6, or immediate family
01	0-1	YES	O-1 Aliens of extraordinary ability

	1		<u></u>
02	0-2	no	O-2 Accompanying alien who is coming solely to assist in the artistic or athletic performance by an O-1
О3	O-3	YES	O-3 Spouse and/or child of O-1 only (Type 0-2_is not eligible. Yes if parent or spouse has an O-1 only. Valid dates for O-3 required.
P1	P-1	no	P-1 Internationally recognized professional artists, athletes, entertainers, and "essential support personnel"
P2	P-2	no	P-2 Artist or entertainer in reciprocal exchange programs
Р3	P-3	no	P-3 Artists and entertainers coming to perform, teach, or coach a culturally unique program.
P4	P-4	no	P-4 Spouses and/or children of P-1, P-2, P-3
Q1	Q-1	no	Q-1 International cultural exchange visitor
Q2	Q-2	no	Q-2 Irish Peace Process cultural and training program (Walsh Visas)
Q3	Q-3	no	Q-3 Spouse or child of Q-2
R1	R-1	YES	R-1 Religious workers
R2	R-2	YES	R-2 Spouse or child of R-1
SIV	SI-V	Yes	SIV = Special Immigrant Visa
S5	S-5	no	S-5 Alien witness or informant possessing critical, reliable information concerning a criminal organization or enterprise whose presence in the United States is required for the successful investigation or prosecution of the criminal organization
S6	S-6	no	S-6 Alien witness or informant possessing critical reliable information about terrorist organization, enterprise, or operation, who will be placed in danger as a result of supplying that information; and is eligible to receive a reward under separate U.S. State Department legislation
S7	S-7	no	S-7 Spouse, unmarried sons and daughters, and parents of witness or informant
T1	T-1	YES	T-1 Victim of a severe form of trafficking in persons (eligible for benefits of AB540)
Т2	T-2	YES	T-2 Spouse of a victim of a severe form of trafficking in persons (eligible for benefits of AB540)
Т3	T-3	YES	T-3 Child of victim of a severe form of trafficking in persons (eligible for benefits of AB540)
T4	T-4	YES	T-4 Parent of a victim of a severe form of trafficking in persons (if T-1 victim is under21) (eligible for benefits of AB540)
T5	T-5	YES	T-5 Sibling under 18 years of age of T-1 under 21 years of age (eligible for benefits of AB540)

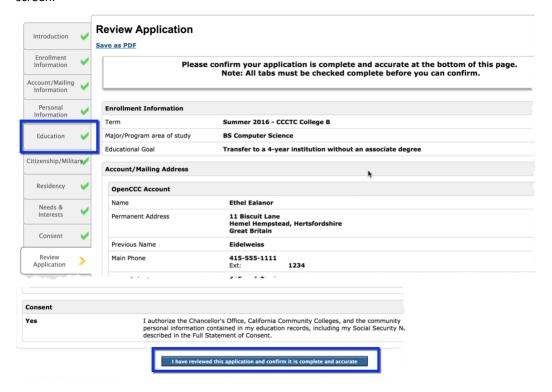
Т6	T-6	Yes	T-6
TN1	TN1	no	TN1 Canadian professionals under NAFTA
TN2	TN2	no	TN2 Mexican professionals under NAFTA
TD	TD	no	TD Spouse or child of TN
TPS	TPS	YES	TPS Temporary Protected Status
TWOV	TWOV	no	TWOV Transit without a Visa
U1	U-1	YES	U-1 Victim of certain criminal activity (eligible for benefits of AB540)
U2	U-2	YES	U-2 Spouse of U- (eligible for benefits of AB540 )
U3	U-3	YES	U-3 Child of U- (eligible for benefits of AB540 )
U4	U-4	YES	U-4 Parent of U-1, if U-1 is under 21 (eligible for benefits of AB540 )
U5	U-5	YES	U-5 Unmarried sibling of U-1 under 18 (eligible for benefits of AB540)
V1	V-1	YES	V-1 Spouse of an LPR who is the principal beneficiary of a family based petition which was filed prior to December 21, 2000, and has been pending for at least 3 years
V2	V-2	YES	V-2 Child of an LPR who is the principal beneficiary of a family-based visa petition that was filed prior to December 21, 2000, and has been pending for at least 3 years
V3	V-3	YES	V-3 The derivative child of a V-1 or V-2
WB	WB	no	WB Temporary visitor for business, visa waiver
WT	WT	no	WT Temporary visitor for pleasure, visa waiver
OTHR	Other	NO	Depending on the specific other visa type, visa holder may or may not be allowed to establish residency. Requires documentation (proof beyond self-reported data).

#### **Review Application & Submission Time Error Messaging**

When an applicant reviews their application responses using the Review Application feature on the Submission page, if they navigate to a previous tab and change a required response so that it is invalid or had no response, a yellow-shaded semi-circle on the tab displays to indicate that is not complete once the applicant returns to the Submission tab.



Once the response is corrected, the yellow-shaded semi-circle icon changes to display as a green check mark when the applicant returns to the Review Application section. The application submission button also displays at the bottom of the screen.

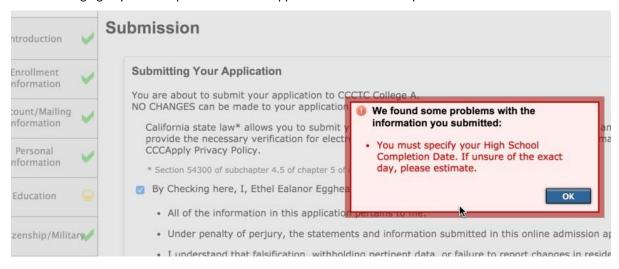


**Note:** The application may sometimes respond to a corrected response with an *Error* message directing the applicant to return to the My Applications page and try again. In this case, once the applicant returns to their application, they will need to navigate directly to the tab where they entered the invalid value, click Continue, and then proceed to the Submission page.

Error The application encountered an unexpected error. You can return to My Applications and try again. If the problem persists, please contact support at 877-247-4836 or support@openccc.net Return To My Applications

When an applicant changes required field responses after reaching the Submission tab, similar error checking as described above occurs, with these notable exceptions:

Changing any other required field in the application to have no response results in one of these two error messages:



#### OR



In either case, following the error message instructions and correcting the blank or incorrect field value will allow the applicant to move forward and submit their application.

### **Appendix B: Financial Aid Algorithm**

CCCApply facilitates early awareness of financial assistance in two directions. The application process asks questions about the Needs & Interests of the applicant to alert them to the possibility of financial assistance, and offer links to the online Promise Grant (BOG Fee Waiver) application and FAFSA federal aid application form. Based on responses to the Needs & Interests questions, CCCApply can send notification to financial aid departments at the same time as the application is downloaded by the college so that financial aid departments can begin their processes of contacting and assisting the applicants.

The process of identifying the student and the information required in the notification to the financial aid departments are outlined below.

#### **AB540 Notification to Students**

If the AB540 Eligibility flag is "Yes", then the following links are automatically generated on the Special Links and Opportunities

You may be eligible for a special tuition waiver.

For more information see the Explanation of AB540 Tuition Exemption Para imformacion en Español, lea AB540 Tuition Exemption en Español

Print and mail the AB540 Tuition Exemption Request Form:

- PDF version of the AB540 Tuition Exemption Request Form
- HTML version of the AB540 Tuition Exemption Reguest Form

For Note: All documents must by ADA-compliant. The High Technology Center concludes that PDF is not yet generally acceptable, so HTML is the better choice of format for compliance. The forms will be available in both HTML and PDF).

### Financial Aid Referral Flag: Identifying Students for Financial Assistance

If a student answers "yes" to any of the following questions from the Needs & Interests section of the application, the Financial Aid Referral Flag (fin\_aid\_ref) will be set:

- Financial help to attend college
- Receiving TANF, SSI, or General Assistance
- CalWorks
- **EOPS Extended Opportunity Programs and Services**
- Scholarship information
- Veteran's services

### **Appendix C: AB540 Waiver Algorithm**

After the Preliminary Residency Determination is set, the AB540 Eligibility Flag is set according to the following logic:

- 1. The response to both of the following questions on the Education Page is "Yes":
  - "I have graduated from a California high school or have attained the equivalent thereof, such as a High School Equivalency Certificate, issued by the California State GED Office or a Certificate of Proficiency, resulting from the California High School Proficiency Examination."
  - "I have attended high school in California for three or more years."
- 2. AND the Preliminary Residency Determination is NOT "1 (Resident)"
- 3. AND the "Visa Type is null" OR "Visa Type is T1, T2, T3, T4, T5, U1, U2, U3, U4, U5".
- **4.** THEN the AB540 Eligibility flag is "Yes"; otherwise it is "No".

  All data items referred to above, as well as the eligibility flag, are available in the Standard download file for all colleges.

### Non-Immigrant Visa Types (Table No Longer Used)

Education Code section 68130.5 excludes "a nonimmigrant alien within the meaning of paragraph (15) of subsection (a) of Section 1101 of Title 8 of the United States Code." 8 U.S.C. §1101(a)(15) defines an "immigrant" as every alien except nonimmigrant aliens holding the visas identified in the table below. Therefore, per part C in the AB540 algorithm described above, holders of visa types listed in Table G are not eligible for AB540.

#### **Table G. Non-Immigrant Visa Types**

Visa Class	Non-Immigrant Visa Types
А	Diplomatic and other foreign governmental officials, and their families and employees: A1, A2, A3.
В	Temporary visitors for business and pleasure: B1 and B2.
С	Alien in transit through the U.S.: C1, C1D, and C2. [Although C-3 and C-4 visas are also issued, they are not issued under section 1101(b)(15) which is referenced in EC 68130.5.]
D	Crewmen: D1 and D2.
Е	International Traders and Investors: E1, E2.
F	Academic students and their families: F1, F2.
G	Representatives to international organizations and their families and employees: G1, G2, G3, G4, G5.
Н	Temporary workers: H1B, H1C, H2A, H2B, H3, H4.
I	Representatives of foreign media and their families: I.

J	Exchange visitors and their families: J1, J2.
К	Fiancé (e) or spouse of a U.S. citizen or dependent of a fiancé (e) or spouse: K1, K2, K3, K4.
L	Intercompany transferees: L1A, L1B, L2.
М	Vocational and language students and their families: M1, M2.
N	Parents and children of the people who have been granted special immigrant status because their parents were employed by an international organization in the United States: N8, N9.
О	Aliens of extraordinary ability: O1, O2, O3.
Р	Entertainers and athletes: P1, P2, P3, P4.
Q	Participants in international cultural exchange programs: Q1, Q2, Q3.
R	Religious workers: R1, R2.
S	Informants or witnesses (and accompanying family) on terrorism or organized crime: S5 and S6.
Т	Victims of severe form of trafficking in persons: T1, T2, T3, T4 Removed 12/5/14
U	Crime victims: U1, U2, U3, U4.12/5/14 Removed 12/5/14
V	Second preference beneficiaries: V1, V2, V3.

# Appendix D: Ineligibility Flag and Highest Education Level

This section provides information on the ineligibility flag and highest education level algorithms.

### **Ineligibility Flag**

The ineligibility flag (residency:adm\_ineligible) is set based on the following:

Set flag to 1 (ineligible for admission) and set integrity flag 49 on if all of these conditions are true:

- 1. Applicant will be under 18 on <RDD>
- hs\_edu\_level = 0 (Not a graduate of, and no longer enrolled in high school).
- 3. Enrollment status is NOT "Enrolled in college and K-12 at the same time".

Set flag to 2 (eligible with documentation) and set integrity flag 47 on if all of these conditions are true:

- 1. Applicant will be under 18 on <RDD>.
- 2. hs\_edu\_level indicates high school graduation or equivalent (3 Received high school diploma; 4 Passed the GED, or received a High School Certificate of Equivalency; 5 Received a certificate California High School Proficiency; or 6 Foreign secondary school diploma/certificate of graduation).

Set flag to 1 (ineligible for admission) and set integrity flag 48 on if all of these conditions are true:

1. Applicant has a B-1 or B-2 Visa type.

Otherwise, set the flag to 0 (eligible for admission).

### **Highest Education Level**

Set the highest edu level as follows:

If higher\_edu\_level = 7 or = 8, then set the first character = higher\_edu\_level else set the first character = hs\_edu\_level.

If higher\_edu\_level = 7 or = 8, then set the final four characters = yyyy from higher\_comp\_date else set the final four characters = yyyy from hs\_comp\_date (0000 if null).

This element is in the education table: highest edu level, but it needs to be 5 char, not 1.



Note: Correlates to MIS SB11.

# **Appendix E: Table of Data Fields**

The following table identifies the CCCApply Standard Application and Noncredit Application columns/fields that are downloadable via the CCC Download Client or the by automatic download to your SIS staging table via the SuperGlue College Adaptor.

Data Element (column)	Data Type	Length	Null	Download- able?	RC	Rules?	Noncredit Field Value?	Notes
academic_counseling	boolean			Yes	Yes	Yes	Yes	
ack_fin_aid	boolean			Yes	Yes	Yes	Yes	
address_same	boolean			Yes	Yes	Yes	Yes	
address_validation	character	1		Yes	No	No	Yes	
adm_ineligible	smallint			Yes	Yes	Yes	No	
alien_reg_expire_date	date			Yes	Yes	Yes	No	Also used for VISA expire date
alien_reg_issue_date	date			Yes	Yes	Yes	No	Also used for VISA issue date
alien_reg_no_expire	boolean			Yes	Yes	Yes	No	Also used for VISA no expire date
alien_reg_number	character varying	20		Yes	Yes	Yes	No	
app_id	bigint		NOT NULL	Yes	Yes	No	Yes	
app_lang	character	2		Yes	Yes	Yes	Yes	
athletic_intercollegiate	boolean			Yes	Yes	Yes	Yes	
athletic_intramural	boolean			Yes	Yes	Yes	Yes	
athletic_not_interested	boolean			Yes	Yes	Yes	Yes	
basic_skills	boolean			Yes	Yes	Yes	Yes	

birthdate	date		Yes	Yes	Yes	Yes	from OpenCCC Account
ca_college_employee	boolean		Yes	Yes	Yes	No	
ca_date_current	date		Yes	Yes	Yes	No	
ca_foster_youth	boolean		Yes	Yes	Yes	No	
ca_not_arrived	boolean		Yes	Yes	Yes	No	
ca_outside_college	boolean		Yes	Yes	Yes	No	
ca_outside_college_year	date		Yes	Yes	Yes	No	
ca_outside_lawsuit	boolean		Yes	Yes	Yes	No	
ca_outside_lawsuit_year	date		Yes	Yes	Yes	No	
ca_outside_tax	boolean		Yes	Yes	Yes	No	
ca_outside_tax_year	date		Yes	Yes	Yes	No	
ca_outside_voted	boolean		Yes	Yes	Yes	No	
ca_outside_voted_year	date		Yes	Yes	Yes	No	
ca_res_2_years	boolean		Yes	Yes	Yes	No	
ca_school_employee	boolean		Yes	Yes	Yes	No	
ca_seasonal_ag	boolean		Yes	Yes	Yes	No	
cahs_3year	boolean		Yes	Yes	Yes	Yes	
cahs_graduated	boolean		Yes	Yes	Yes	Yes	
calworks	boolean		Yes	Yes	Yes	Yes	
campaign1	character varying	255	Yes	Yes	No	Yes	
campaign2	character varying	255	Yes	Yes	No	Yes	

campaign3	character varying	255		Yes	Yes	No	Yes	
cap_major_id	bigint			No	No	No	No	System- generated
cap_term_id	bigint			No	No	No	No	System- generated
career_planning	boolean			Yes	Yes	Yes	Yes	
ccc_id	character varying	8	NOT NULL	Yes	Yes	Yes	Yes	from OpenCCC Account
child_care	boolean			Yes	Yes	Yes	Yes	
cip_code	character	6		Yes	No	No	Yes	Admin 2.0 v.6.2.0
citizenship_status	character	1	NOT NULL	Yes	Yes	Yes	Yes	
city	character varying	50		Yes	Yes	Yes	Yes	
coenroll_confirm	boolean			Yes	Yes	Yes	Yes	
col1_cds_full	Character varying	14		Yes	Yes	Yes	Yes	3.31.17
col2_cds_full	Character varying	14		Yes	Yes	Yes	Yes	3.31.17
col3_cds_full	Character varying	14		Yes	Yes	Yes	Yes	3.31.17
col4_cds_full	Character varying	14		Yes	Yes	Yes	Yes	3.31.17
col1_cds	character	6		Yes	Yes	Yes	Yes	
col1_ceeb	character	7		Yes	Yes	Yes	Yes	
col1_city	character varying	20		Yes	Yes	Yes	Yes	
col1_country	character	2		Yes	Yes	Yes	Yes	
col1_degree_date	date			Yes	Yes	Yes	Yes	
col1_degree_obtained	character	1		Yes	Yes	Yes	Yes	

col1_end_date	date		Yes	Yes	Yes	Yes	
col1_expelled_status	boolean		Yes	No	No	Yes	
col1_name	character varying	30	Yes	Yes	Yes	Yes	
col1_not_listed	boolean		Yes	Yes	Yes	Yes	
col1_start_date	date		Yes	Yes	Yes	Yes	
col1_state	character varying	30	Yes	Yes	Yes	Yes	
col2_cds	character	6	Yes	Yes	Yes	Yes	
col2_ceeb	character	7	Yes	Yes	Yes	Yes	
col2_city	character varying	20	Yes	Yes	Yes	Yes	
col2_country	character	2	Yes	Yes	Yes	Yes	
col2_degree_date	date		Yes	Yes	Yes	Yes	
col2_degree_obtained	character	1	Yes	Yes	Yes	Yes	
col2_end_date	date		Yes	Yes	Yes	Yes	
col2_expelled_status	boolean		Yes	No	No	Yes	
col2_name	character varying	30	Yes	Yes	Yes	Yes	
col2_not_listed	boolean		Yes	Yes	Yes	Yes	
col2_start_date	date		Yes	Yes	Yes	Yes	
col2_state	character varying	30	Yes	Yes	Yes	Yes	
col3_cds	character	6	Yes	Yes	Yes	Yes	
col3_ceeb	character	7	Yes	Yes	Yes	Yes	
col3_city	character varying	20	Yes	Yes	Yes	Yes	
col3_country	character	2	Yes	Yes	Yes	Yes	

college_id	character	3	Yes	Yes	Yes	Yes	
college_name	character varying	50	Yes	Yes	Yes	Yes	
comfortable_english	boolean		Yes	Yes	Yes	Yes	
comments	text		Yes	Yes	Yes	Yes	
confirmation	character varying	30	Yes	Yes	Yes	Yes	
consent_indicator	boolean		Yes	Yes	Yes	Yes	
counseling_personal	boolean		Yes	Yes	Yes	Yes	
country	character	2	Yes	Yes	Yes	Yes	
cryptokeyid	integer		No	No	No	No	System use only
dependent_status	character	1	Yes	No	Yes	Yes	
discharge_type	character varying	1	Yes	No	No	No	
district_name	character varying	50	Yes	Yes	Yes	Yes	
dsps	boolean		Yes	Yes	Yes	Yes	
edu_goal	character	1	Yes	Yes	Yes	Yes	
elig_ab540	boolean		Yes	Yes	Yes	No	
email	character varying	254	Yes	Yes	Yes	Yes	from OpenCCC Account
employment_assistance	boolean		Yes	Yes	Yes	Yes	
enroll_status	character	1	Yes	Yes	Yes	Yes	
eops	boolean		Yes	Yes	Yes	Yes	
esignature	boolean		Yes	Yes	Yes	Yes	
esl	boolean		Yes	Yes	Yes	Yes	

hs_attendance	smallint		Yes	Yes	Yes	Yes	
hs_cds	character	6	Yes	Yes	Yes	Yes	
hs_cds_full	Character varying	14	Yes	Yes	Yes	Yes	3.31.17
hs_ceeb	character	7	Yes	Yes	Yes	Yes	
hs_city	character varying	20	Yes	Yes	Yes	Yes	
hs_comp_date	date		Yes	Yes	Yes	Yes	
hs_country	character	2	Yes	Yes	Yes	Yes	
hs_edu_level	character	1	Yes	Yes	Yes	Yes	
hs_name	character varying	30	Yes	Yes	Yes	Yes	
hs_not_attended	boolean		Yes	Yes	Yes	Yes	
hs_not_listed	boolean		Yes	Yes	Yes	Yes	
hs_state	character	2	Yes	Yes	Yes	Yes	
integrity_fg_01	boolean		Yes	Yes	Yes	No	
integrity_fg_02	boolean		Yes	Yes	Yes	No	
integrity_fg_03	boolean		Yes	Yes	Yes	No	
integrity_fg_04	boolean		Yes	Yes	Yes	No	
integrity_fg_11	boolean		Yes	Yes	Yes	No	
integrity_fg_30	Boolean		Yes	Yes	Yes	No	
Integrity_fg_40	boolean		Yes	Yes	Yes	No	2017 Annual Update 2017-12 (AB801)
Integrity_fg_41	boolean					No	
integrity_fg_47	boolean		Yes	Yes	Yes	No	

·							
integrity_fg_48	boolean		Yes	Yes	Yes	No	
integrity_fg_49	boolean		Yes	Yes	Yes	No	
integrity_fg_50	boolean		Yes	Yes	Yes	No	
integrity_fg_51	boolean		Yes	Yes	Yes	No	
integrity_fg_52	boolean		Yes	Yes	Yes	No	
integrity_fg_53	boolean		Yes	Yes	Yes	No	
integrity_fg_54	boolean		Yes	Yes	Yes	No	
integrity_fg_55	boolean		Yes	Yes	Yes	No	
integrity_fg_56	boolean		Yes	Yes	Yes	No	
integrity_fg_57	boolean		Yes	Yes	Yes	No	
integrity_fg_58	boolean		Yes	Yes	Yes	No	
integrity_fg_59	boolean		Yes	Yes	Yes	No	
integrity_fg_60	boolean		Yes	Yes	Yes	No	
integrity_fg_61	boolean		Yes	Yes	Yes	No	
integrity_fg_62	boolean		Yes	Yes	Yes	No	
integrity_fg_63	boolean		Yes	Yes	Yes	No	
integrity_fg_64	boolean		Yes	No	No	No	
integrity_fg_65	boolean		Yes	Yes	Yes	No	
integrity_fg_70	boolean		Yes	Yes	Yes	No	
integrity_fg_71	boolean		Yes	No	Yes	No	
integrity_fg_80	boolean		Yes	Yes	Yes	No	
Integrity_fg_81	Boolean		Yes	Yes	Yes	Yes	Set to "true" when "non_credit"

							= true and all other flags are ignored
integrity_flags	character varying	255	Yes	No	No	Yes	
intended_major	character varying	30	Yes	No	Yes	Yes	
lastname	character varying	50	Yes	Yes	Yes	Yes	from OpenCCC Account
ip_address	character varying	15	Yes	Yes	No	Yes	
last_page	character varying	25	Yes	No	No	Yes	
mainphone_auth_text	boolean		Yes	Yes	Yes	Yes	from OpenCCC Account
mainphone_ext	character varying	4	Yes	Yes	Yes	Yes	from OpenCCC Account
mainphone	character varying	14	Yes	Yes	Yes	Yes	from OpenCCC Account
mainphoneintl	character varying	25	Yes	No	No	Yes	
major_category	character varying	100	Yes	No	No	No	Admin 2.0 v.6.2.0
major_code	character varying	30	Yes	Yes	Yes	Yes	
major_description	character varying	100	Yes	Yes	Yes	Yes	Extended to 100 9.29.16
major_id	bigint		No	No	No	Yes	System- generated
middlename	character varying	50	Yes	Yes	Yes	Yes	from OpenCCC Account
military_ca_stationed	boolean		Yes	Yes	Yes	No	
military_discharge_date	date		Yes	Yes	Yes	No	
military_home_country	character	2	Yes	Yes	Yes	No	

military_home_state	character	2		Yes	Yes	Yes	No	
military_legal_residence	character	2		Yes	Yes	Yes	No	
military_stationed_ca_ed	boolean			Yes	Yes	Yes	No	
military_stationed_ca_ed_end	date							Removed from DB 6.2.0
military_stationed_ca_ed_start	date							Removed from DB 6.2.0
military_status	character	1	No	Yes	Yes	Yes	No	
no_documents	boolean			Yes	Yes	Yes	Yes	Used for VISA
no_mailing_address_homeless	Boolean			Yes	Yes	Yes	Yes	3.31.17
no_perm_address_homeless	Boolean			Yes	Yes	Yes	Yes	3.31.17
non_credit	Boolean		No	Yes	Yes	Yes	Yes	3.15.19
non_us_address	boolean			Yes	Yes	Yes	Yes	
nonusaprovince	character varying	30		Yes	Yes	Yes	Yes	
online_classes	boolean			Yes	Yes	Yes	Yes	
orientation	bytea			No	No	No	No	Researchers can access through Data Warehouse
otherfirstname	character varying	50		Yes	Yes	Yes	Yes	from OpenCCC Account
otherlastname	character varying	50		Yes	Yes	Yes	Yes	from OpenCCC Account
othermiddlename	character varying	50		Yes	Yes	Yes	Yes	from OpenCCC Account
perm_address_validation	character	1		Yes	No	No	Yes	
perm_city	character varying	50		Yes	Yes	Yes	Yes	from OpenCCC Account

preferred_middlename	character varying	50	Yes	No	Yes	Yes	from OpenCCC Account
preferred_name	boolean	1	Yes	No	Yes	Yes	from OpenCCC Account
race_ethnic	text		Yes	Yes	Yes	Yes	
race_ethnic_full	text	805	Yes	No	No	Yes	v.6.3.0 2018
race_group	text		Yes	Yes	Yes	Yes	
rdd	date		Yes	No	Yes	Yes	
recommend	integer		Yes	Yes	Yes	Yes	
reentry_program	boolean		Yes	Yes	Yes	Yes	
res_area_a	smallint		Yes	Yes	Yes	Yes	New value = 9 default if non_credit =True
res_area_b	smallint		Yes	Yes	Yes	Yes	New value = 9 default if non_credit =True
res_area_c	smallint		Yes	Yes	Yes	Yes	New value = 9 default if non_credit =True
res_area_d	smallint		Yes	Yes	Yes	Yes	New value = 9 default if non_credit =True
res_prev_date	date		Yes	Yes	Yes	No	
res_status	character	1	Yes	Yes	Yes	Yes	New value = N default if non_credit =True

res_status_change	boolean		Yes	Yes	Yes	No	
res_status_change	boolean		163	163	163	NO	
salt	text		No	No	No	No	System use only
scholarship_info	boolean		Yes	Yes	Yes	Yes	
secondphone_auth_text	boolean		Yes	Yes	Yes	Yes	from OpenCCC Account
secondphone_ext	character varying	4	Yes	Yes	Yes	Yes	from OpenCCC Account
secondphone	character varying	14	Yes	Yes	Yes	Yes	from OpenCCC Account
secondphoneintl	character varying	25	Yes	No	No	Yes	
orientation	bytea		No	No	No	No	Researchers can access through Data Warehouse
signature	text		Yes	No	No	Yes	
ssn_display	character varying	11	Yes	Yes	Yes	Yes	
ssn_exception	boolean		Yes	No	Yes	Yes	3/31/16 from OpenCCC Account
ssn_no	character		Yes	Yes	Yes	Yes	Added 9.30.16
ssn_type	character	1	Yes	No	Yes	Yes	from OpenCCC Account
ssn	text		Yes	Yes	No	Yes	from OpenCCC Account
state	character	2	Yes	Yes	Yes	Yes	
status	character	1	Yes	Yes	Yes	Yes	Download status
streetaddress1	character varying	50	Yes	Yes	Yes	Yes	

streetaddress2	character varying	50	Yes	Yes	Yes	Yes	
student_government	boolean		Yes	Yes	Yes	Yes	
suffix	character varying	3	Yes	Yes	Yes	Yes	from OpenCCC Account
sup_page_code	character varying	30	No	Yes- as content	Yes _id	No	
supp_check_01	boolean		Yes	Yes	Yes	Yes	
supp_check_02	boolean		Yes	Yes	Yes	Yes	
supp_check_03	boolean		Yes	Yes	Yes	Yes	
supp_check_04	boolean		Yes	Yes	Yes	Yes	
supp_check_05	boolean		Yes	Yes	Yes	Yes	
supp_check_06	boolean		Yes	Yes	Yes	Yes	
supp_check_07	boolean		Yes	Yes	Yes	Yes	
supp_check_08	boolean		Yes	Yes	Yes	Yes	
supp_check_09	boolean		Yes	Yes	Yes	Yes	
supp_check_10	boolean		Yes	Yes	Yes	Yes	
supp_check_11	boolean		Yes	Yes	Yes	Yes	
supp_check_12	boolean		Yes	Yes	Yes	Yes	
supp_check_13	boolean		Yes	Yes	Yes	Yes	
supp_check_14	boolean		Yes	Yes	Yes	Yes	
supp_check_15	boolean		Yes	Yes	Yes	Yes	
supp_check_16	boolean		Yes	Yes	Yes	Yes	
supp_check_17	boolean		Yes	Yes	Yes	Yes	
supp_check_18	boolean		Yes	Yes	Yes	Yes	

supp_check_19	boolean			Yes	Yes	Yes	Yes	
supp_check_20	boolean			Yes	Yes	Yes	Yes	
supp_check_21	boolean			Yes	Yes	Yes	Yes	
supp_check_22	boolean			Yes	Yes	Yes	Yes	
supp_check_23	boolean			Yes	Yes	Yes	Yes	
supp_check_24	boolean			Yes	Yes	Yes	Yes	
supp_check_25	boolean			Yes	Yes	Yes	Yes	
supp_check_26	boolean			Yes	Yes	Yes	Yes	
supp_check_27	boolean			Yes	Yes	Yes	Yes	
supp_check_28	boolean			Yes	Yes	Yes	Yes	
supp_check_01	boolean			Yes	Yes	Yes	Yes	
supp_check_29	boolean			Yes	Yes	Yes	Yes	
supp_check_30	boolean			Yes	Yes	Yes	Yes	
supp_check_31	boolean			Yes	Yes	Yes	Yes	
supp_check_32	boolean			Yes	Yes	Yes	Yes	
supp_check_33	boolean			Yes	Yes	Yes	Yes	
supp_check_34	boolean			Yes	Yes	Yes	Yes	
supp_check_35	boolean			Yes	Yes	Yes	Yes	
supp_check_36	boolean			Yes	Yes	Yes	Yes	
supp_check_37	boolean			Yes	Yes	Yes	Yes	
supp_check_38	boolean			Yes	Yes	Yes	Yes	
supp_check_39	boolean			Yes	Yes	Yes	Yes	
·		_	· · · · · · · · · · · · · · · · · · ·	·	· · · · · · · · · · · · · · · · · · ·	_		

	-						
supp_check_40	boolean		Yes	Yes	Yes	Yes	
supp_check_41	boolean		Yes	Yes	Yes	Yes	
supp_check_42	boolean		Yes	Yes	Yes	Yes	
supp_check_43	boolean		Yes	Yes	Yes	Yes	
supp_check_44	boolean		Yes	Yes	Yes	Yes	
supp_check_45	boolean		Yes	Yes	Yes	Yes	
supp_check_46	boolean		Yes	Yes	Yes	Yes	
supp_check_47	boolean		Yes	Yes	Yes	Yes	
supp_check_48	boolean		Yes	Yes	Yes	Yes	
supp_check_49	boolean		Yes	Yes	Yes	Yes	
supp_check_50	boolean		Yes	Yes	Yes	Yes	
supp_country_01	string	2	Yes	Yes	Yes	Yes	
supp_country_02	string	2	Yes	Yes	Yes	Yes	
supp_country_03	string	2	Yes	Yes	Yes	Yes	
supp_country_04	string	2	Yes	Yes	Yes	Yes	
supp_country_05	string	2	Yes	Yes	Yes	Yes	
supp_date_01	date		Yes	Yes	Yes	Yes	
supp_date_02	date		Yes	Yes	Yes	Yes	
supp_date_03	date		Yes	Yes	Yes	Yes	
supp_date_04	date		Yes	Yes	Yes	Yes	
supp_date_05	date		Yes	Yes	Yes	Yes	
supp_menu_01	string	60	Yes	Yes	Yes	Yes	

	I							
supp_menu_02	string	60		Yes	Yes	Yes	Yes	
supp_menu_03	string	60		Yes	Yes	Yes	Yes	
supp_menu_04	string	60		Yes	Yes	Yes	Yes	
supp_menu_05	string	60		Yes	Yes	Yes	Yes	
supp_menu_06	string	60		Yes	Yes	Yes	Yes	
supp_menu_07	string	60		Yes	Yes	Yes	Yes	
supp_menu_08	string	60		Yes	Yes	Yes	Yes	
supp_menu_09	string	60		Yes	Yes	Yes	Yes	
supp_menu_10	string	60		Yes	Yes	Yes	Yes	
supp_menu_11	string	60		Yes	Yes	Yes	Yes	
supp_menu_12	string	60		Yes	Yes	Yes	Yes	
supp_menu_13	string	60		Yes	Yes	Yes	Yes	
supp_menu_14	string	60		Yes	Yes	Yes	Yes	
supp_menu_15	string	60		Yes	Yes	Yes	Yes	
supp_menu_16	string	60		Yes	Yes	Yes	Yes	
supp_menu_17	string	60		Yes	Yes	Yes	Yes	
supp_menu_18	string	60		Yes	Yes	Yes	Yes	
supp_menu_19	string	60		Yes	Yes	Yes	Yes	
supp_menu_20	string	60		Yes	Yes	Yes	Yes	
supp_menu_21	string	60		Yes	Yes	Yes	Yes	
supp_menu_22	string	60		Yes	Yes	Yes	Yes	
supp_menu_23	string	60		Yes	Yes	Yes	Yes	
			_				_	

supp_menu_24	string	60	Yes	Yes	Yes	Yes	
supp_menu_25	string	60	Yes	Yes	Yes	Yes	
supp_menu_26	string	60	Yes	Yes	Yes	Yes	
supp_menu_27	string	60	Yes	Yes	Yes	Yes	
supp_menu_28	string	60	Yes	Yes	Yes	Yes	
supp_menu_29	string	60	Yes	Yes	Yes	Yes	
supp_menu_30	string	60	Yes	Yes	Yes	Yes	
supp_phonenumber_01	string	25	Yes	No	No	Yes	
supp_phonenumber_02	string	25	Yes	No	No	Yes	
supp_phonenumber_03	string	25	Yes	No	No	Yes	
supp_phonenumber_04	string	25	Yes	No	No	Yes	
supp_phonenumber_05	string	25	Yes	No	No	Yes	
supp_secret_01	string		Yes	No	No	Yes	
supp_secret_02	string		Yes	No	No	Yes	
supp_secret_03	string		Yes	No	No	Yes	
supp_secret_04	string		Yes	No	No	Yes	
supp_secret_05	string		Yes	No	No	Yes	
supp_state_01	string	2	Yes	Yes	Yes	Yes	
supp_state_02	string	2	Yes	Yes	Yes	Yes	
supp_state_03	string	2	Yes	Yes	Yes	Yes	
supp_state_04	string	2	Yes	Yes	Yes	Yes	
supp_state_05	string	2	Yes	Yes	Yes	Yes	

supp_text_01	string	250	Yes	Yes	Yes	Yes	
supp_text_02	string	250	Yes	Yes	Yes	Yes	
supp_text_03	string	250	Yes	Yes	Yes	Yes	
supp_text_04	string	250	Yes	Yes	Yes	Yes	
supp_text_05	string	250	Yes	Yes	Yes	Yes	
supp_text_06	string	250	Yes	Yes	Yes	Yes	
supp_text_07	string	250	Yes	Yes	Yes	Yes	
supp_text_08	string	250	Yes	Yes	Yes	Yes	
supp_text_09	string	250	Yes	Yes	Yes	Yes	
supp_text_10	string	250	Yes	Yes	Yes	Yes	
supp_text_11	string	250	Yes	Yes	Yes	Yes	
supp_text_12	string	250	Yes	Yes	Yes	Yes	
supp_text_13	string	250	Yes	Yes	Yes	Yes	
supp_text_14	string	250	Yes	Yes	Yes	Yes	
supp_text_15	string	250	Yes	Yes	Yes	Yes	
supp_text_16	string	250	Yes	Yes	Yes	Yes	
supp_text_17	string	250	Yes	Yes	Yes	Yes	
supp_text_18	string	250	Yes	Yes	Yes	Yes	
supp_text_19	string	250	Yes	Yes	Yes	Yes	
supp_text_20	string	250	Yes	Yes	Yes	Yes	
supp_yesno_1	boolean		Yes	Yes	Yes	Yes	
supp_yesno_2	boolean		Yes	Yes	Yes	Yes	

sunn vosno 2	boolean	Yes	Yes	Yes	Yes	
supp_yesno_3	Doolean	res	res	res	res	
supp_yesno_4	boolean	Yes	Yes	Yes	Yes	
supp_yesno_5	boolean	Yes	Yes	Yes	Yes	
supp_yesno_6	boolean	Yes	Yes	Yes	Yes	
supp_yesno_7	boolean	Yes	Yes	Yes	Yes	
supp_yesno_8	boolean	Yes	Yes	Yes	Yes	
supp_yesno_9	boolean	Yes	Yes	Yes	Yes	
supp_yesno_10	boolean	Yes	Yes	Yes	Yes	
supp_yesno_11	boolean	Yes	Yes	Yes	Yes	
supp_yesno_12	boolean	Yes	Yes	Yes	Yes	
supp_yesno_13	boolean	Yes	Yes	Yes	Yes	
supp_yesno_14	boolean	Yes	Yes	Yes	Yes	
supp_yesno_15	boolean	Yes	Yes	Yes	Yes	
supp_yesno_16	boolean	Yes	Yes	Yes	Yes	
supp_yesno_17	boolean	Yes	Yes	Yes	Yes	
supp_yesno_18	boolean	Yes	Yes	Yes	Yes	
supp_yesno_19	boolean	Yes	Yes	Yes	Yes	
supp_yesno_20	boolean	Yes	Yes	Yes	Yes	
supp_yesno_21	boolean	Yes	Yes	Yes	Yes	
supp_yesno_22	boolean	Yes	Yes	Yes	Yes	
supp_yesno_23	boolean	Yes	Yes	Yes	Yes	
supp_yesno_24	boolean	Yes	Yes	Yes	Yes	

		r			ī	ı	T	T.
supp_yesno_25	boolean			Yes	Yes	Yes	Yes	
supp_yesno_26	boolean			Yes	Yes	Yes	Yes	
supp_yesno_27	boolean			Yes	Yes	Yes	Yes	
supp_yesno_28	boolean			Yes	Yes	Yes	Yes	
supp_yesno_29	boolean			Yes	Yes	Yes	Yes	
supp_yesno_30	boolean			Yes	Yes	Yes	Yes	
tanf_ssi_ga	boolean			Yes	Yes	Yes	Yes	
term_code	character varying	15		Yes	Yes	Yes	Yes	
term_description	character varying	100		Yes	Yes	Yes	Yes	
term_id	bigint			Yes	No	No	Yes	
term_end	Bigint			Yes	Yes	Yes	Yes	Added to DLC 3/31/17
term_start	bigint			Yes	Yes	Yes	Yes	Added to DLC 3/31/17
testing_assessment	boolean			Yes	Yes	Yes	Yes	
transfer_info	boolean			Yes	Yes	Yes	Yes	
transgender	bytea			No	No	No	No	Researchers can access through Data Warehouse
transgender_submission	bytes			No	No	No	No	
transgender_encrypted	text			No	No	No	No	
tstmp_create	timestamp with time zone		DEFAULT	Yes	Yes	No	Yes	
tstmp_download	timestamp with time zone			Yes	Yes	No	Yes	

		•	•			•	
tstmp_submit	timestamp with time zone		Yes	Yes	Yes	Yes	
tstmp_update	timestamp with time zone		Yes	No	No	Yes	
tutoring_services	boolean		Yes	Yes	Yes	Yes	
under19_ind	boolean		Yes	No	Yes	Yes	
veterans_services	boolean		Yes	Yes	Yes	Yes	
visa_type	Alphanumeric	2	Yes	Yes	Yes	Yes	
zip4	character	4	Yes	No	Yes	Yes	
completed_eleventh_grade	boolean		Yes*	No*	No*	No	Opt-In ONLY
grade_point_average	Alpha- Numeric value	5	Yes*	Yes*	Yes*	No	Opt-In ONLY
highest_english_course	Integer		Yes*	Yes*	Yes*	No	Opt-In ONLY
highest_english_grade	Character varying	2	Yes*	Yes*	Yes*	No	Opt-In ONLY
highest_math_course_taken	Integer		Yes*	Yes*	Yes*	No	Opt-In ONLY
highest_math_taken_grade	Character varying	2	Yes*	Yes*	Yes*	No	Opt-In ONLY
highest_math_course_passed	Integer		Yes*	Yes*	Yes*	No	Opt-In ONLY
highest_math_passed_grade	Character varying	2	Yes*	Yes*	Yes*	No	Opt-In ONLY

<sup>\*</sup>Multiple Measures for Assessment Placement data fields. This is an Opt-In implementation only. To participate, post a request for support at www.CCCTechnology.info.

## 2019 Change Log

Date	Release Version	Changed By	Description	Section / Page	Specification
1.29.18	6.4.0	Donohue	Residency section note	Residency	Added a note under the "Residency" section heading, specifying when the residency page/questions do not display in the application.
			Citizenship & Military section note	Citizenship	Added a note under the "Citizenship & Military" section heading specifying when the citizenship & military page/questions do not display in the application.
			Special Residency Question changes:  Public School Employee State College Employee Seasonal Agricultural Worker	Residency	<ol> <li>Revised data field specs for all three fields as follows:</li> <li>Changed Condition from "Always" to "Only appears if user selects one or more Out-of-State activities and the most recent year is within 2 years of the RDD."</li> <li>Changed Default to: Set default to Null if question is hidden.</li> <li>Changed Page Error Checking to: "Required selection if appears onscreen; else error message,</li> </ol>
			Out-of-State Activities question changes:  Declared Residency Outside of California for Taxes Registered to Vote Outside of California Declared Residency at a College or University Outside of California Lawsuit Outside of California		Made the changes below to all four Out-of-State Activities questions.  Changed:  1. Changed Page Error Checking FROM: selection; else error message, "You must indicate whether or not <you guardian="" has="" have="" or="" parent="" your=""> declared residency in another state for state income tax purposes." TO "Optional response"  2. Changed Question Text FROM:     Since <rdd 2="" minus="" years="">, have you [registered to vote] in another state?  [radio button] Yes</rdd></you>
			New Residency Status Value	Residency	Added new data field value to <res_status> field: "N" = Noncredit / exempt</res_status>
			<res_status></res_status>		Default set to "N" if <non_credit> = True</non_credit>
			New Residency Areas Value	Area Criteria (p.269)	Added note under section: Area Criteria: <b>Note:</b> Areas A -D, set value = 9 when a Noncredit application is submitted using the Noncredit URL.

			<res_area_a> <res_area_b> <res_area_c> <res_area_d></res_area_d></res_area_c></res_area_b></res_area_a>		Updated Appendix E: Table of Downloadable Fields:  New value = 9  Set default if <non_credit> =True</non_credit>
			New Integrity Flag data field	Table E: Integrity Flags	Added new data field: <integrity_fg_81> to Appendix E: Table of Downloadable Data Fields</integrity_fg_81>
			Integrity Flag 81	(p. 279)	Added new Integrity Flag 81 row to Table F: Integrity Flags
			<integrity_fg_81></integrity_fg_81>		"Applicant applied using the Noncredit URL"
1.28.19	6.4.0	Donohue	Noncredit Status <non_credit></non_credit>	Submission	Added new data field: <non_credit> to Appendix E: Table of Downloadable Data Fields</non_credit>
					Added new data element table: Noncredit Status <non_credit> See "Noncredit Status" data element table for all new data specs.</non_credit>
			Appendix A:	P. 268	Appendix A: Submission Calculation Service
			Submission Calculation Service		Added note under "Receiving Data from CCCApply"
			3,000		"Note: The Submission Calculation Service doesn't operate for Noncredit applications (Noncredit URL), or the International application (International URL). The non_credit status flag defaults to =True when the application is started and submitted using the Noncredit URL."
			College Education	Education	Changed Conditions from ALWAYS, TO:
			Level <higher edu="" level=""></higher>		Hidden by default;
	Single Edu Levely				Display if "College Enrollment Status" <enroll_status> is:  "2 = Transfer student from another college (Keep existing logic)" <i>OR</i>  "3 = Returning student to this college after absent for a main term" <i>OR</i>  "Y = Enrolling in high school (or lower grade) and college at the same time"  THEN DISPLAY and require a response.  ELSE do not display hidden college questions.</enroll_status>
			Colleges/Universitie	Colleges	Changed Conditions from ALWAYS, TO:
			s Attended	Attended	Hidden by default;
			<college_count></college_count>		Display if "College Enrollment Status" <enroll_status> is:  "2 = Transfer student from another college (Keep existing logic)" <i>OR</i>  "3 = Returning student to this college after absent for a main term" <i>OR</i>  "Y = Enrolling in high school (or lower grade) and college at the same time"  THEN DISPLAY and require a response.  ELSE do not display hidden college questions.</enroll_status>
			Date of Birth	Account	
			<pre>construction</pre>	ACCOUNT	Added logic statement below to the "Error Validation Checking" that prevents a birthdate from being entered that is in the future.
					Date must be a valid date that is today's date or prior to the current date, else error message, "Your date of birth must be before today's date."
5.29.19	6.5.0	D. Bishop	Overview		Added new section for Noncredit Application
			citizenship_status		Added value of X for Noncredit application
			military_status		Added value of X for Noncredit application

			Table of Downloadable Data fields	Appendix E	Added column to table to indicate Noncredit application fields that would hold values other than null (i.e. showing those fields that either display in the Noncredit App UI and/or get a default value based on the Noncredit Application (non_credit) being true. Used data from this page to confirm:  https://cccnext.jira.com/wiki/spaces/OPENAPPLY/pages/8249016 33/Non-Credit+Apply+Application+Path+Change+Requirements  Also included self-reported questions and some other residency questions in this category though they were not listed on the page above:
					foster_youth_status foster_youth_priority foster_youth_mis fin_aid_ref homeless_youth completed_eleventh_grade grade_point_average highest_english_course highest_english_grade highest_math_course_taken highest_math_taken_grade highest_math_tourse_passed highest_math_passed_grade
Date	Release Version	Changed By	Description	Section / Page	Specification
6.28.19	6.5.0	Donohue	New Value added to Gender field	Gender / Demographic Info	New value and response option was added to the Gender question <gender> field:  New field value: B = Non-binary  New Response option: Non-binary</gender>
	6.5.0	Donohue	New Visa types added to Table F: Visa Types	Visa Types (Table F) / Citizenship	The following visa types were added to Table F: Visa Types. All three visa types ARE eligible to establish residency:  E2-C SIV T-6
	6.5.0	Donohue	Question & Response option changes to the Foster Youth Status question  Change to the Pop-Up Help Text for "Court- Ordered Foster Care" and "Exited Foster Care"	Foster Youth Status / Residency	Priority registration eligibility for foster youth is now 16 years of age, rather than 18 years of age.  Therefore, a change was made to two of the response options in the <i>Foster Youth Status</i> question based on legislation update (SB 906) extending the age of eligibility for existing foster care from 18 years of age to 16 years of age.  1. The following changes were made to response options (2) and (5). They now read as follows:  2 = I exited the foster care system on or after my 16th birthday.  5 = I exited the foster care system before my 16th birthday.  See change specification: 2019-04: Update Foster Youth Question Per Legislation SB906
					The "Have you ever been in <u>Court Ordered Foster Care</u> ?" question link opens the following pop-up help:

6.28.19 6	6.5.0	Donohue	Add Clarifying Language to the Parent/Guardian Information Section to Support Foster Youth Minors	Parent/Guardian Information (Dependency Status)	Court-Ordered Foster Care  You have been in foster care if you were removed from your biological family through an order by a court, which can include placement with foster parents, in a group home, or with relatives/extended family members. If you were living with relatives you must have been placed through the foster care system by an order of the court.  Foster Care includes, but is not limited to, placement in out-of-home care under the supervision of the Juvenile Probation Department. As long as you were placed within the foster care system by order of a court, you were in foster care. Having a legal guardian does not necessarily mean that you have been in foster care. If you need assistance with determining whether you were in foster care, you can contact the California Foster Care Ombudsman's office at (877) 846-1602 or fosteryouthhelp@dss.ca.gov.  The "When did you exit foster care?" link renders a help pop-up which reads:  Foster Youth Exit Cases  Reasons for exiting foster can include adoption, entering legal guardianship, reunification with parent(s), emancipation at age 18, or disqualification or voluntary exit after age 18.  Not Sure  If you need assistance with determining when you exited foster care, you can contact the California Foster Care Ombudsman's office at (877) 846-1602 or fosteryouthhelp@dss.ca.gov  To support foster youth minors who are unsure of which option to select in the Parent/Guardian Information section, a new option was added to the section which asks, "One of the statements below is true about me'  I am legally emancipated  I am legally emancipated  I am legally emancipated  I do not have a living parent or guardian  I was in foster care at any time after my 13th birthday  As of <rd> As of <rd> As of <rd> As of <rd> I will have been self-supporting for at least one year  None of the statements above is true about me  Also, a new Help pop-up box was added to this section that aligns to the hyperlink/words "foster care" which appears in the new bullleted statement added above.</rd></rd></rd></rd>
-----------	-------	---------	---	--	---